Learning Outcomes Learning Outcomes Learning Out Learning Outcomes Learning Outcomes Learning Outcomes Learning Outcomes Learning Outcomes Learning Learning Outcomes

LEARNING OUTCOMES

at the Secondary Stage







विषया ५ मृतमञ्चुते

एन सी है आर टे NCEERT

LEARING OUTCOMES AT THE SECONDARY STAGE



राष्ट्रीय शैक्षिक अनुसंधान और प्रशिक्षण परिषद् NATIONAL COUNCIL OF EDUCATIONAL RESEARCH AND TRAINING

FOREWORD

The national concern of achieving the goal of 'Education for All' encompasses providing access to and enhancing quality of school education. *The Right of Children to Free and Compulsory Education Act,* 2009 envisaged providing quality education to every child in the age group of 6-14 years. This concern has now been expressed for secondary and senior secondary stages to include children completing elementary stage of education. The constructivist paradigm envisaged by *National Curriculum Framework-2005* visualizes the child as a natural learner who is capable of constructing her/his knowledge. The teacher works as a facilitator for the child's learning process by providing experiential learning experiences. The children gain knowledge through their interaction and engagement with others including the surroundingsin the course of observation, exploration, reflection, invention and thereby make meaning out of it. This makes learning a continuous process. The schools take up the responsibility of mentoring and building on these experiences. The teacher is, in turn, expected to rise to the expectations, be aware of multiple pedagogies anddiverse needs of the learners along with various assessment strategies.

In order to improve quality of learning and facilitate holistic development of learners, the process of schooling needs to be tuned to provide enabling conditions to children to learn and progress in a stress free environment. More often the teachers are not clear about what kind of learning is desired and the criteria against which the learning of children could be assessed. The completion of textbooks is often considered as the finishing point of syllabus. Multiple pedagogies suiting to dissimilar contexts are not adopted due to the lack of explicit criteria to assess them. The complexity of the subjects that children learnalso increases at the secondary level. Further, the children have to appear in Board examinations at the end of class X. As each State has a different examination board, syllabi and content, it becomes all the more important to have well defined criteria, in terms of Learning Outcomes, which can guide the children andteachers, as well as apprise and ensure accountability of different stakeholders.

The NCERT has already developed "Learning Outcomes at the Elementary Stage" (2017) for each class (classes I to VIII) and subject (Environmental Studies, Science, Mathematics, Social Sciences, Hindi, English, and Urdu). The learning outcomes are competency based and are linked with the curricular expectations and pedagogical processes. This has proved to be very useful to teachers and stakeholders and is being used widely to gauge the progress of learning. The National Achievement Survey conducted by NCERT in November 2017 throughout the country drawing samples from each district was based on learning outcomes.

In continuation of the elementary stage, competency-based learning outcomes for secondary stage (classes IX and X) for all subjects (English, Hindi, Urdu, Sanskrit, Science, Mathematics, Social Science, Health & Physical Education, and Art Education) havebeen developed. The subject- and class-specific curricular expectations and pedagogical processes have also been listed taking examples from diverse learning contextsprevailing in the country. The competencybased learningencourages students to acquire and apply skills and knowledge that enable them to perform a task successfully. The learning outcomes provide benchmark on which learning progress can betracked in quantitative or qualitative manner.Care has also been taken to prepare learning outcomes keeping

in mind the children with special needs. After each subject, pedagogical processes have been suggested for an inclusive classroom. However, the pedagogical processes mentioned in the document are suggestive and are not corresponding one to one with the Learning Outcomes. The teachers have the flexibility to adopt, adapt as even modify the pedagogical processes as per the context and resource availability. The pedagogical processes have an inbuilt component of assessment which may help the teachers to assess the learning of students.

I hope that the teachers, teacher educators, parents, policy planners and other stakeholders will find the document useful. Comments/suggestions are invited to bring further improvement in the quality of the document.

Hrushikesh Senapaty Director National Council of Educational Research and Training

New Delhi June 2019

ABBREVIATIONS

AP	Arithmetic Progression
CPR	Cardio Pulmonary Resuscitation
CWSN	Children With Special Needs
GDP	Gross Domestic Product
GOI	Government Of India
HCF	Highest Common Factor
HI	Hearing Impaired
IBSA	
	Indian Blind Sports Association of India
ICT	Information and Communication Technology
ITCZ	Inter Tropical Convergence Zone
LCM	Lowest Common Multiple
LO	Learning Outcome
MHRD	Ministry of Human Resource Development
NCC	National Cadet Corps
NCERT	National Council of Educational Research and Training
NCF	National Curriculum Framework
NFGTS	National Focus Group Paper on Teaching of Social Sciences
NSS	National Service Scheme
NROER	National Repository of Open Educational Research and Training
OMT	One Minute Talk
PCI	Paralympic Committee of India
PHC	Physical Health Centre
PPT	Power Point Presentation
RMSA	Rashtriya Madhyamik Shiksha Abhiyan
RTE	Right of Children to free and compulsory Education
SC	Scheduled Castes
SDG	Sustainable Development Goals
SI	International Standard
SLAS	State Level Achievement Survey
SMC	School Management Committee
ST	Scheduled Tribes
SWAYAM	Study Webs of Active-Learning for Young Aspiring Minds
TV	Television
UT	Union Territory
VI	Visually Impaired
1D	One Dimensional
2D	Two Dimensional
3D	Three Dimensional
	iv

	Contents		
Forei	Foreword ii		
Abbr	eviations	iv	
Lear	ning Outcomes at the Secondary Stage		
1.	Hindi	1-10	
2.	English	11-21	
3.	Sanskrit	22-30	
4.	Urdu	31-39	
5.	Science	40-50	
6.	Mathematics	51-57	
7.	Social Science	58-83	
9.	Health & Physical Education	84-94	
10.	Art Education	95-131	

हिंदी भाषा सीखने के प्रतिफल माध्यमिक स्तर

परिचय

नवीं कक्षा में दाखिल होने वाले विद्यार्थी की भाषा, शैली और विचार बोध का ऐसा आधार बन चुका होता है कि उसे उसके भाषिक दायरे के विस्तार और वैचारिक समृद्धि के लिए जरूरी संसाधन मुहैया कराए जाने की आवश्यकता होती है। माध्यमिक स्तर तक आते-आते विद्यार्थी किशोर हो चुका होता है और उसमें सनुने, बोलने, पढ़ने, लिखने के साथ-साथ आलोचनात्मक दृष्टि विकसित होने लगती है। भाषा के सौंदर्यात्मक पक्ष, कथात्मकता/गीतात्मकता, अखबारी समझ, शब्द की दूसरी शक्तियों के बीच अंतर, राजनैतिक चेतना एवं सामाजिक चेतना का विकास हो जाता है। वह आस-पड़ोस की भाषा और आवश्यकता के अनुसार उपयुक्त भाषा-प्रयोग, शब्दों के सुचिंतित इस्तेमाल, भाषा की नियमबद्ध प्रकृति आदि से परिचित हो जाता है। इतना ही नहीं वह विभिन्न विधाओं और अभिव्यक्ति की अनेक शैलियों से भी वाकिफ़ होता है। अब विद्यार्थी की पढ़ाई आस-पड़ोस, राज्य-देश की सीमा को लाँघते हुए वैश्विक क्षितिज तक फैल जाती है। इन बच्चों की दुनिया में समाचार, खेल, फिल्म तथा अन्य कलाओं के साथ-साथ पत्र-पत्रिकाएँ और अलग-अलग तरह की किताबें भी प्रवेश पा चुकी होती हैं।

इस स्तर पर मातृभाषा हिंदी का अध्ययन साहित्यिक, सांस्कृतिक और व्यावहारिक भाषा के रूप में कुछ इस तरह से हो कि उच्चतर माध्यामिक स्तर तक पहुँचते-पहुँचते यह विद्यार्थियों की पहचान, आत्मविश्वास और विमर्श की भाषा बन सके। प्रयास यह भी होगा कि विद्यार्थी भाषा के लिखित प्रयोग के साथ-साथ सहज और स्वाभाविक मौखिक अभिव्यक्ति में भी सक्षम हो सके। हिंदी की प्रकृति के अनुसार वर्तनी और उच्चारण के आपसी संबंध को समझ सके ताकि उनकी लिखित और मौखिक भाषा में एक समानता हो।

भाषा को सीखना-सिखाना

इस संदर्भ में हम यही कहेंगे कि अपनी बात दूसरों तक पहुँचाने के एक माध्यम के रूप में हम भाषा को पहचानते रहे हैं। इसीलिए हम सब यही परिभाषा पढ़ते हुए बड़े हुए कि भाषा अभिव्यक्ति का माध्यम है; यानी भाषा के जरिए ही हम कुछ कहते और लिखते हैं और किसी के द्वारा कहे और लिखे को सुनते और पढ़ते हैं। इसीलिए भाषा के चार कौशलों की बात इस तरह से प्रमुख होती चली गई कि हम भूल ही गए कि कहने-सुनने वाला सोचता भी है। इस संदर्भ में बेर्टोल्ट ब्रेष्ट की कुछ पक्तियों ध्यान देने योग्य है जिसमें सोचने का कौशल की ओर इशारा है-'जनरल, आदमी कितना उपयोगी है, वह उड़ सकता है और मार सकता है। लेकिन उसमें एक नुक्स है- वह सोच सकता है।' बच्चे जो कुछ देखते या सुनते हैं उसे अपनी दृष्टि/समझ से देखते-सुनते हैं और अपनी ही दृष्टि और समझ के साथ बोलते और लिखते हैं। यह दृष्टि/समझ एक परिवेश और समाज के भीतर ही बनती है इसलिए परिवेश और समाज के बीच बन रही बच्चे की समझ को उपयुक्त अभिव्यक्ति में समर्थ बनाने की कोशिश होनी चाहिए। जबकि हो यह रहा है कि जब बच्चे स्कूल आते हैं तो घर की भाषा और स्कूल की भाषा के बीच एक द्वंद्व शुरू हो जाता है। इस द्वंद्व से माध्यमिक स्तर के बच्चे जो कि किशोर वय में पहुँच रहे होते हैं, को भी जूझना पड़ता है। उनके पास अनेक सवाल हैं, अपने आस-पास के समाज और संसार से। जिनका जवाब वह ढूँढ रहे हैं। अगर हमारी भाषा की कक्षा उनके सवालों और जवाबों को उनकी अपनी भाषा दे सके तो यह इसकी सार्थकता होगी। इसलिए कक्षा में भाषा कौशलों को एक साथ जोड़कर पढ़ने-पढ़ाने की दृष्टि भी विकसित करनी होगी। यह भी ध्यान रखना होगा कि भाषा कौशलों को बेहतर बनाने के लिए बच्चे के परिवेश में उस भाषा की उपयुक्त सामग्री उपलब्ध हो। खासतौर से द्वितीय भाषा के रूप में हिंदी पढ़ने-पढ़ाने वालों के लिए यह ज़रूरी होगा। भाषा पढ़ने के माहौल और प्रक्रिया के अनुसार ही बच्चों में सीखने के प्रतिफल होंगे।

द्वितीय भाषा के रूप में हिंदी में निपुणता प्राप्त करने के लिए आवश्यक है कि हिंदी भाषा में प्रचुर मात्रा में हिंदी-पाठ्यसामग्री के साथ-साथ हिंदी में लगातार रोचक अभ्यास (शिक्षण-अधिगम प्रक्रिया) करना-कराना। यह प्रक्रिया जितनी अधिक रोचक, सक्रिय एवं प्रासांगिक होगी विद्यार्थियों की भाषिक उपलब्धि भी उतनी तेजी से बढ़ेगी। मुखर भाषिक अभ्यास के लिए वार्तालाप, रोचक ढंग से कहानी कहना-सुनाना, घटना वर्णन, चित्र-वर्णन, वाद-विवाद, अभिनय, भाषण प्रतियोगिताएँ, कविता पाठ और अंत्याक्षरी जैसी गतिविधियों का सहारा लिया जा सकता है। विभिन्न प्रकार के ऑडियो-विडियो -वृतचित्रों और फीचर फिल्मों को सीखने-सिखाने की सामग्री के रूप में इस्तेमाल किया जा सकता है। जैसा कि हम जानते हैं बहुभाषिकता हमारे ज्ञान-निर्माण की प्रक्रिया में सकारात्मक भूमिका निभाती है। मातृभाषा के विविध भाषा-कौशलों एवं ज्ञान का उपयोग शिक्षक एवं विद्यार्थी द्वितीय-भाषा के रूप में हिंदी सीखने-सिखाने के लिए कर सकते हैं। प्रयास यह हो कि विद्यार्थी अपनी मातृभाषा और परिवेशगत भाषा को साथ रखकर हिंदी भाषा-साहित्य को समझ सकें, उसका आनन्द लें और अपने व्यवहारिक-जीवन में उसका उपयोग कर सकें।

पाठ्यक्रम संबंधी अपेक्षाएँ –

- विद्यार्थी अगले स्तरों पर अपनी रुचि और आवश्यकता के अनुरूप हिंदी की पढ़ाई कर सकेंगे तथा हिंदी में बोलने और लिखने में सक्षम हो सकेंगे।
- अपनी भाषा दक्षता के चलते उच्चतर माध्यमिक स्तर पर विज्ञान, समाज विज्ञान और अन्य पाठ्यक्रमों के साथ सहज संबद्धता (अंतर्संबंध) स्थापित कर सकेंगे।
- दैनिक व्यवहार, आवेदन-पत्र लिखने, अलग-अलग किस्म के पत्र लिखने, तार (टेलिग्राम) लिखने, प्राथमिकी दर्ज कराने इत्यादि में सक्षम हो सकेंगे।





- उच्चतर माध्यमिक स्तर पर पहुँचकर भाषा की विभिन्न प्रयुक्तियों में मौजूद अंतर्संबंध को समझ सकेंगे।
- हिंदी में दक्षता को वे अन्य भाषा-संरचनाओं की समझ विकसित करने के लिए इस्तेमाल कर सकेंगे, स्थानांतरित कर सकेंगे।
- कक्षा आठवीं तक अर्जित भाषिक कौशलों (सुनना, बोलना, पढ़ना, लिखना और चिंतन) का उत्तरोत्तर विकास।
- सृजनात्मक साहित्य के आलोचनात्मक आस्वाद की क्षमता का विकास।
- स्वतंत्र और मौखिक रूप से अपने विचारों की अभिव्यक्ति का विकास।
- साहित्य की विभिन्न विधाओं के मध्य अंतर्संबंध एवं अंतर की पहचान।
- भाषा और साहित्य के रचनात्मक उपयोग के प्रति रूचि उत्पन्न करना।
- ज्ञान के विभिन्न अनुशासनों के विमर्श की भाषा के रूप में हिंदी की विशिष्ट प्रकृति एवं क्षमता का बोध कराना।
- साहित्य की प्रभावकारी क्षमता का उपयोग करते हुए सभी प्रकार की विविधताओं (राष्ट्रीयता, धर्म, जेंडर, भाषा) के प्रति सकारात्मक और संवेदनशील रवैये का विकास।
- जाति, धर्म, लिंग, राष्ट्रीयता, क्षेत्र आदि से संबंधित पूर्वग्रहों के चलते बनी रूढ़ियों की भाषिक अभिव्यक्तियों के प्रति सजगता एवं आलोचनात्मक दृष्टिकोण का विकास।
- विदेशी भाषाओं समेत विभिन्न भारतीय भाषाओं की संस्कृति की विविधता से परिचय कराना।
- व्यावहारिक और दैनिक जीवन में विविध किस्म की अभिव्यक्तियों की मौखिक व लिखित क्षमता का विकास।
- संचार माध्यमों (प्रिंट और इलेक्ट्रॉनिक) में प्रयुक्त हिंदी की प्रकृति से अवगत कराना और उन्हें नए-नए तरीके से प्रयोग करने की क्षमता का परिचय कराना।
- अर्थपूर्ण विश्लेषण, स्वतंत्र अभिव्यक्ति और तर्क क्षमता का विकास।
- भाषा के अमूर्त को समझने की पूर्व अर्जित क्षमताओं का उत्तरोत्तर विकास।
- भाषा में मौजूद हिंसा की सरंचनाओं की समझ का विकास।
- मतभेद, विरोध और टकराव की परिस्थितियों में भी भाषा के संवेदनशील और तर्कपूर्ण इस्तेमाल से शांतिपूर्ण संवाद की क्षमता का विकास।
- भाषा की समावेशी और बहुभाषिक प्रकृति के प्रति ऐतिहासिक और सामाजिक नज़रिए का विकास।
- शारीरिक और अन्य सभी प्रकार की चुनौतियों का सामना कर रहे बच्चों में भाषिक क्षमताओं के विकास की उनकी अपनी विशिष्ट गति और प्रतिभा की पहचान करना।
- इलेक्ट्रॉनिक माध्यमों से जुड़ते हुए भाषा प्रयोग की बारीकियों और सावधानियों से अवगत रहना।





कक्षा IX (हिंदी)

सीखने सिखाने की प्रक्रिया	सीखने के प्रतिफल
सीखने सिखाने की प्रक्रिया सभी विद्यार्थियों को समझते हुए सुनने, बोलने, पढ़ने, लिखने और परिवेशीय सजगता को ध्यान में रखते हुए व्यक्तिगत/सामूहिक रूप से कार्य के करने के अवसर और प्रोत्साहन दिया जाए ताकि- • संगीत लोककलाओं, फिल्म, खेल आदि की भाषा पर पाठ पढ़ने या कार्यक्रम के दौरान गौर करने/सुनने के बाद संबंधित गतिविधियाँ कक्षा में हों। विद्यार्थियों को प्रेरित किया जाए कि वे आसपास की ध्वनियों और भाषा को ध्यान से सुनें और समझें। • उन्हें इस बात के अवसर मिले कि वे रेडियो, टेलीविज़न पर खेल, फिल्म, संगीत आदि से संबंधित कार्यक्रम देखें और उनकी भाषा, लय आदि पर चर्चा करें। • रेडियो और टेलीविजन पर राष्ट्रीय, सामाजिक चर्चाओं को सुनने और सुनाने तथा उस पर टिप्पणी करने के अवसर हों। • अपने आस-पास के लोगों की ज़रूरतों को जानने के लिए उनसे साक्षात्कार और बातचीत के अवसर हों। ऐसी गतिविधियाँ पाठ्यक्रम का हिस्सा हों।	 विद्यार्थी- सामाजिक मुद्दों (लिंगभेद, जातिभेद, विभिन्न प्रकार के भेद) पर कार्यक्रम सुनकर अपनी राय व्यक्त करते हैं। जैसे-जब सब पढ़ें तो पड़ोस की मुस्कान क्यों न पढ़े? या मुस्कान अब पार्क में क्यों नहीं आती? अपने आस-पड़ोस के लोगों, स्कूली सहायकों या स्कूली साथियों की अवश्यकताओं को कह और लिख पाते हैं। पाठ्यपुस्तक के अतिरिक्त नई रचनाओं के बारे में जानने को उत्सुक हों उन्हें पढ़ते हैं। अपनी पसंद की अथवा किसी सुनी हुई रचना को पुस्तकालय या अन्य स्थान से ढूँढ़कर पढ़ने की कोशिश करते हैं। समाचार पत्र, रेडियो और टेलीविजन पर प्रसारित होने वाले विभिन्न कार्यक्रमों, खेल, फिल्म, साहित्य संबंधी
	वाले विभिन्न कार्यक्रमो, खेल, फिल्म, साहित्य सबधी समीक्षाओं, रिपोर्टो को सुनते और पढ़ते हैं। • देखी, सुनी, पढ़ी और लिखी घटनाओं/रचनाओं पर स्पष्टतया मौखिक एवं लिखित अभिव्यक्ति करते हैं। • दूसरों द्वारा कही जा रही बातों को धैर्य से सुनकर उन्हें समझते हुए अपनी स्पष्ट राय व्यक्त करते हैं। • अपने अनुभवों, भावों और दूसरों की राय, विचारों को लिखने की कोशिश करते हैं। <i>जैसे- आँख बंद करके यह</i> <i>दुनिया, व्हीलचेयर से खेल मैदान आदि।</i> • किसी सुनी, बोली गई कहानी, कविता अथवा अन्य रचनाओं को रोचक ढंग से आगे बढ़ाते हुए लिखते हैं। • सामाजिक मुद्दों पर ध्यान देते हुए पत्र, नोट लेखन इत्यादि कर पाते हैं।





- कल्पनाशीलता और सृजनशीलता को विकसित करने वाली गतिविधियों जैसे - अभिनय, भूमिका निर्वाह (रोल-प्ले), कविता पाठ, सृजनात्मक लेखन, विभिन्न स्थितियों में संवाद आदि के आयोजन हों तथा उनकी तैयारी से संबंधित स्क्रिप्ट (पटकथा) लेखन और रिपोर्ट लेखन के अवसर हों।
- अपने माहौल और समाज के बारे में स्कूल तथा विभिन्न पत्र-पत्रिकाओं में अपनी राय देने के अवसर हों।
- कक्षा में भाषा-साहित्य की विविध छवियों/विधाओं के अन्तर्सबन्धों को समझते हुए उनके परिवर्तनशील स्वरूप पर चर्चा हो जैसे - आत्मकथा, जीवनी, संस्मरण, कविता, कहानी, निबंध आदि।
- भाषा-साहित्य के सामाजिक -सांस्कृतिक-सौंदर्यात्मक पक्षों पर चर्चा-विश्लेषण करने के अवसर हों।
- संवेदनशील मुद्दों पर आलोचनात्मक विचार विमर्श के अवसर हों जैसे जाति, धर्म, रीति-रिवाज, जेंडर आदि।
- कृषि, लोक-कलाओं, हस्त-कलाओं, लघु-उद्योगों को देखने और जानने के अवसर हों और उनसे संबंधित शब्दावली को जानने और उसके उपयोग के अवसर हों।
- कहानी, कविता, निबंध आदि विधाओ में व्याकरण के विविध प्रयोगों पर चर्चा के अवसर हों।
- विद्यार्थी को अपनी विभिन्न भाषाओं के व्याकरण से तुलना/समानता देखने के अवसर हों।
- रचनात्मक लेखन, पत्र-लेखन, टिप्पणी, अनुच्छेद आदि लिखने के अवसर हों।

- पाठ्यपुस्तकों में शामिल रचनाओं के अतिरिक्त जैसे-कविता, कहानी, एकांकी को पढ़ते-लिखते हैं और कविता की ध्वनि और लय पर ध्यान देते हैं।
- संगीत, फिल्म, विज्ञापनों खेल आदि की भाषा पर ध्यान देते हैं। जैसे-उपर्युक्त विषयों की समीक्षा करते हुए उनमें प्रयुक्त रजिस्टरों
- भाषा-साहित्य की बारीकियों पर चर्चा करते हैं जैसे विशिष्ट शब्द-वाक्य-शैली-संरचना आदि।
- अपने आस-पास के रोजाना बदलते पर्यावरण पर ध्यान देते हैं- जैसे- कल तक यहाँ पेड़ था अब वहाँ इमारत बनने लगी?
- अपने साथियों की भाषा, खान-पान, पहनावा संबंधी जिज्ञासा को बोलकर और लिखकर व्यक्त करते हैं।
- हस्तकला, वास्तुकला, खेतीबाड़ी के प्रति अपना रुझान व्यक्त करते हैं तथा इनमें प्रयुक्त होने वाली भाषा को जानने की उत्सुकता रखते हैं।
- जाति, धर्म, रीति-रिवाज, जेंडर आदि मुद्दों पर सवाल करते
 हैं।
- अपने परिवेश की समस्याओं पर प्रश्न तथा साथियों से बातचीत करते हैं।
- विद्यार्थी अपनी भाषाओं की संरचना से हिंदी की समानता और अंतर को समझते हैं।





	सीखने के प्रतिफल	
सीखने सिखाने की प्रक्रिया सभी विद्यार्थियों को समझते हुए सुनने, बोलने, पढ़ने, लिखने और परिवेशीय सजगता को ध्यान में रखते हुए व्यक्तिगत/सामूहिक रूप से कार्य के करने के अवसर और प्रोत्साहन दिया जाए ताकि- • संगीत लोककलाओं, फिल्म, खेल आदि की भाषा पर पाठ पढ़ने या कार्यक्रम के दौरान गौर करने/सुनने के बाद संबंधित गतिविधियाँ कक्षा में हों। विद्यार्थियों को प्रेरित किया जाए कि वे आसपास की ध्वनियों और भाषा को ध्यान से सुनें और समझें। • उन्हें इस बात के अवसर मिले कि वे रेडियो, टेलीविज्ञन पर खेल, फिल्म, संगीत आदि से संबंधित कार्यक्रम देखें और उनकी भाषा, लय आदि पर चर्चा करें। • रेडियो और टेलीविजन पर राष्ट्रीय, सामाजिक चर्चाओं को सुनने और सुनाने तथा उस पर टिप्पणी करने के अवसर हों। • अपने आस-पास के लोगों की ज़रूरतों को जानने के लिए उनसे साक्षात्कार और बातचीत के अवसर हों। ऐसी		
 गतिविधियाँ पाठ्यक्रम का हिस्सा हों। हिंदी के साथ-साथ अपनी भाषा की सामग्री पढ़ने लिखने (ब्रेल तथा अन्य संकेत भाषा में भी) और उन पर बातचीत की आज़ादी हो। अपने अनुभवों को स्वतंत्र ढंग से लिखने के अवसर हों। अपने परिवेश, समय और समाज से संबंधित रचनाओं को पढ़ने और उन पर चर्चा करने के अवसर हों। अपनी भाषा गढ़ते हुए लिखने की स्वतंत्रता हो। सक्रिय और जागरूक बनाने वाली रचनाएँ, अखबार, पत्रिकाएँ, फिल्म, और अन्य दृश्य-श्रृव्य (ऑडियो-वीडियो) सामग्री को देखने, सुनने, पढ़ने और लिखकर अभिव्यक्त करने संबंधी गतिविधियाँ हों। 	 नई रचनाएँ पढ़कर उन पर साथियों से बातचीत करते हैं। रेडियो या पत्रिका पर प्रसारित/प्रकाशित विभिन्न पुस्तकों की समीक्षा पर अपनी टिप्पणी देते हुए विश्लेषण करते हैं। अपने अनुभवों एवं कल्पनाओं को सृजनात्मक ढंग से लिखते हैं। जैसे-कोई यात्रा वर्णन, संस्समरण लिखना। कविता या कहानी की पुनर्रचना कर पाते हैं। जैसे- किसी चर्चित कविता में कुछ पंक्तियाँ जोड़कर नई रचना बनाते हैं। औपचारिक पत्र जैसे-प्रधानाचार्य, संपादक को अपने आसपास की समस्याओं/मुद्दों को ध्यान में रखकर पत्र लिखते हैं। 	

कक्षा X (हिंदी)





- संबंधित स्क्रिप्ट (पटकथा) लेखन और रिपोर्ट लेखन के अवसर हों। • अपने माहौल और समाज के बारे में स्कूल तथा विभिन्न पत्र-पत्रिकाओं में अपनी राय देने के अवसर हों। • कक्षा में भाषा-साहित्य की विविध छवियों/विधाओं के
 - अन्तर्सबन्धों को समझते हुए उनके परिवर्तनशील स्वरूप पर चर्चा हो जैसे -आत्मकथा, जीवनी, संस्मरण, कविता, कहानी, निबंध आदि।

• कल्पनाशीलता और सृजनशीलता को विकसित करने

वाली गतिविधियों जैसे - अभिनय, भुमिका निर्वाह (रोल-

प्ले), कविता पाठ, सुजनात्मक लेखन, विभिन्न स्थितियों

में संवाद आदि के आयोजन हों तथा उनकी तैयारी से

- भाषा-साहित्य के सामाजिक-सांस्कृतिक-सौंदर्यात्मक पक्षों
 पर चर्चा-विश्लेषण करने के अवसर हों।
- संवेदनशील मुद्दों पर आलोचनात्मक विचार विमर्श के अवसर हों जैसे जाति, धर्म, रीति-रिवाज, जेंडर आदि।
- कृषि, लोक-कलाओं, हस्त-कलाओं, लघु-उद्योगों को देखने और जानने के अवसर हों और उनसे संबंधित शब्दावली को जानने और उसके उपयोग के अवसर हों।
- कहानी, कविता, निबंध आदि विधाओ में व्याकरण के विविध प्रयोगों पर चर्चा के अवसर हों।
- विद्यार्थी को अपनी विभिन्न भाषाओं के व्याकरण से तुलना/समानता देखने के अवसर हों।
- रचनात्मक लेखन, पत्र-लेखन, टिप्पणी, अनुच्छेद आदि लिखने के अवसर हों।
- उपलब्ध सामग्री एवं भाषा में व्याकरण के प्रयोग की चर्चा एवं विश्लेषण के अवसर हों।
- दैनिक जीवन मे भाषा के उपयोग के विविध प्रकार एवं परिवेशगत/अनुभव आधारित - रचनात्मक लेखन के अवसर उपलब्ध हों।

- रोज़मर्रा के जीवन से अलग किसी घटना/स्थिति-विशेष
 में भाषा का काल्पनिक और सृजनात्मक प्रयोग करते हुए
 लिखते हैं। जैसे- दिन में रात, बिना बोले एक दिन, बिना आँखों के एक दिन आदि।
- पाठ्यपुस्तकों में शामिल रचनाओं के अतिरिक्त जैसे-कविता, कहानी, एकांकी को पढ़ते और लिखते हैं।
- भाषा-साहित्य की बारीकियों पर चर्चा करते हैं जैसे विशिष्ट शब्द-वाक्य-शैली-संरचना आदि।
- विविध साहित्यिक विधाओं के अंतर को समझते हुए उनके स्वरूप का विश्लेषण करते हैं।
- विभिन्न साहित्यिक विधाओं को पढ़ते हुए व्याकरणिक संरचनाओं पर चर्चा करते हैं।
- प्राकृतिक एवं सामाजिक मुद्दों, घटनाओं के प्रति अपनी प्रतिक्रिया को बोलकर/लिखकर व्यक्त करते हैं।
- फिल्म एवं विज्ञापनों को देखकर उनकी समीक्षा लिखते हुए,
 दृश्यमाध्यम की भाषा का प्रयोग करते हैं।
- परिवेशगत भाषा प्रयोगों पर सवाल करते हैं। जैसे- रेलवे स्टेशन/एयरपोर्ट/बसस्टैंड, ट्रक, ऑटो रिक्शा पर लिखी कई भाषाओं में एक ही तरह की बातों पर ध्यान देंगे।
- अपने परिवेश को बेहतर बनाने की कोशिश में सृजनात्मक लेखन करते हैं। जैसे-क्या-क्या रिसाइकलिंग कर सकते हैं और पेड़ों को कैसे बचाएँ।
- हस्तकला, वास्तुकला, खेतीबाड़ी के प्रति अपना रुझान व्यक्त करते हैं तथा इनमें प्रयुक्त होने वाली भाषा का प्रयोग करते हैं।







समावेशी शिक्षण व्यवस्था के लिए कुछ सुझाव।

कक्षा में सभी बच्चों के लिए पाठ्यचर्या समान रहती है एवं कक्षा गतिविधियों में सभी बच्चों की प्रतिभागिता होनी चाहिए। विशिष्ट आवश्यकता वाले बच्चों के लिए पाठ्यचर्या में कई बार रूपान्तरों की आवश्यकता होती है। दिए गए सीखने के प्रतिफल समावेशी शिक्षण व्यवस्था के लिए हैं। परंतु कक्षा में ऐसे भी बच्चे होते हैं जिनकी कुछ विशेष आवश्यकताएँ होती हैं जैसे दृष्टि-बाधित, श्रव्य-बाधित इत्यादि। उन्हें अतिरिक्त सहयोग की आवश्यकता होती है। उनकी आवश्यकताओं को ध्यान में रखते हुए शिक्षकों के लिए निम्नलिखित सुझाव हैं :-

- अध्यापक द्वारा विभिन्न प्रारूपों (जैसे पत्र लेखन, आवेदन आदि) को मौखिक रूप से समझाया जा सकता है।
- विद्यार्थियों को बोलकर पढ़ने के लिए प्रेरित किया जाना चाहिए।
- अध्यापक बातचीत के माध्यम से कक्षा में सम्प्रेषण कौशल को बढ़ा सकता है।
- नये शब्दों की जानकारी ब्रेल लिपि में अर्थ सहित दी जानी चाहिए।
- दैनिक गतिविधियों का मौखिक अर्थपूर्ण भाषिक अभ्यास।
- शब्दों का विस्तृत मौखिक वर्णन हो जैसे मिनट, विशाल, समुद्र, छोटे जीव तथा कीट इत्यादि।
- प्रश्नों का निर्माण करना और बच्चों को उत्तर देने के लिए प्रोत्साहित करना। साथ ही बच्चों को भी प्रश्न-निर्माण करने को कहना और स्वयं उनका उत्तर तलाश करने के लिए कहना।
- उच्चारण सुधारने के लिए ऑडियो सामग्री का प्रयोग और कहानी सुनना। अलग-अलग तरह की आवाजों की रिकॉडिंग करके – जैसे झरना, हवा, लहरे, तूफान, जानवर और परिवहन ताकि उनके माध्यम से संकल्पना/धारणा/विचार को समझाया जाए।
- विद्यार्थियों को एक दूसरे से बातचीत के लिए प्रेरित करना।
- अभिनय, नाटक और भूमिका-निर्वाह (रोल-प्ले) का प्रयोग।
- पढ़ाये जाने वाले विषय पर दृश्य शब्दकोश की शीट तैयार की जाए जैसे (शब्दों को चित्र के माध्यम से दिखाया जाए।
- बोर्ड पर नये शब्दों को लिखना। यदि उपलब्ध हो तो शब्द कोश के शब्दों को चित्र के माध्यम से प्रयोग किया जाए।
- नये शब्दों को बच्चों के रोजमर्रा के जीवन में इस्तेमाल करना और विभिन्न प्रसंगों में उनका प्रयोग करना।
- शीर्षक और विवरण के साथ दृश्यात्मक तरीके से कक्षा में शब्दों का प्रयोग।
- समझने के लिए से फुटनोट को उदाहरण के साथ लिखना।
- सम्प्रेषण के विभिन्न तरीकों (जैसे मौखिक एवं अमौखिक ग्राफिक्स, कार्टून्स (बोलते हुए गुब्बारे), चित्रों, संकेतो, ठोस वस्तुएँ एवं उदाहरण) का प्रयोग।





- लिखित सामग्री को छोटे- छोटे एवं सरल वाक्यों में तोड़ना, संक्षिप्त करना तथा लेखन को व्यवस्थित करना।
- बच्चों को इस योग्य बनाना कि वे रोजमर्रा की घटनाओं को साधारण ढंग से डायरी, वार्तालाप, जर्नल पत्रिका इत्यादि के रूप में लिख सकें।
- वाक्यों की बनावट पर आधारित अभ्यासों को बार-बार देना ताकि बच्चा शब्दों एवं वाक्यों के प्रयोग को ठीक ढंग से सीख सके। चित्रों/ समाचारों/ समसामयिक घटनाओं से उदाहरणों का प्रयोग करें।
- बच्चों के स्तर के अनुसार उन्हें पाठ्य सामग्री तथा संसाधन प्रदान करना।
- पाठ में आये मुख्य शब्दों पर आधारित तरह-तरह के अनुभवों को देना।
- कलर कोडिंग (colour coding) प्रयोग करना (जैसे स्वर एवं व्यंजन के लिए अलग-अलग रंगों का प्रयोग), कांसेप्ट मैप (concept map) तैयार करना।
- प्रस्तुतिकरण के लिए विभिन्न शैली एवं तरीकों जैसे दृश्य, श्रव्य, प्रायोगिक शिक्षण इत्यादि का प्रयोग।
- अनुच्छेदों को सरल बनाने के लिए उनकी जटिलता को कम किया जाए।
- सामग्री को और अधिक आकर्षक बनाने के लिए भिन्न-भिन्न विचारों, नये शब्दों के प्रयोग, कार्डस, हाथ की कठपुतली, वास्तविक जीवन के अनुभवों, कहानी प्रस्तुातिकरण, वास्तविक वस्तु एवं पूरक सामग्री का प्रयोग किया जा सकता है।
- अच्छी समझ के लिए जरूरी है कि विषय से संबधित पृष्ठभूमि के बारे में सूचना दी जाए।
- कविताओं का पठन समुचित भावाभिव्यक्ति/अभिनय/गायन के साथ किया जाए।
- पाठों के परिचय एवं परीक्षण खंड में विभिन्न समूहों के लिए विभिन्न प्रकार के प्रश्नों की रचना की जा सकती है।
- पठन कार्य को अच्छा बनाने के लिए दो दो बच्चों के समूह द्वारा पठन प्रस्तुत करवाया जाय।
- कठिन शब्दों के लिए शब्दों के अर्थ या पर्यायवाची उन शब्दों के साथ ही कोष्ठक में लिखें जायें। जिन शब्दों की व्याख्या जरूरी हो उसे दिया जाए तथा सारांश को रेखांकित किया जाये।



English

सीखने के प्रतिफल : कुछ सुझाव

- सीखने के प्रतिफल सीखने-सिखाने की प्रक्रिया के दौरान शिक्षकों तथा बच्चों को सिखाने में मदद करने वाले सभी लोगों की सुविधा के लिए विकसित किए गए हैं।
- माध्यमिक स्तर (IX-X) पर सीखने-सिखाने की प्रक्रिया और माहौल में विशेष अंतर नहीं किया गया है। यद्यपि भाषा सीखने-सिखाने के विकासात्मक स्तर में अंतर हो सकता है।
- भाषा सीखने के प्रतिफलों को ठीक ढंग से उपयोग करने के लिए दस्तावेज में प्रारंभिक पृष्ठभूमि दी गई है। इसे पढ़ें, यह बच्चों की प्रगति को सही ढंग से समझने में मदद करेगी।
- इसमें राष्ट्रीय पाठ्यचर्या की रूपरेखा-2005 के आधार पर विकसित पाठ्यक्रम में से नवीं और दसवीं कक्षाओं के लिए हिंदी शिक्षण के उद्देश्यों को दृष्टि में रखते हुए पाठ्यक्रम संबंधी अपेक्षाएँ दी गई हैं।
- इन पाठ्यक्रम संबंधी अपेक्षाओं को विद्यार्थी तभी हासिल कर सकता है जब सीखने के तरीके और कक्षा में अनुकूल माहौल हो।
- यद्यपि हमारी कोशिश यह रही है कि कक्षावार प्रतिफलों को दिया जाए लेकिन भाषा की कक्षा में सीखने के विभिन्न चरणों को देखते हुए इस प्रकार का बारीक अन्तर कर पाना मुश्किल हो जाता है।
- सीखने के प्रतिफल बच्चे की सीखने की प्रक्रिया को ध्यान में रखते हुए दिए गए हैं।
- ये प्रतिफल सीखने-सिखाने की प्रक्रिया के दौरान सतत और समग्र आकलन में भी आपकी मदद करेंगे क्योंकि सीखने-सिखाने की प्रक्रिया के दौरान ही बच्चे को लगातार फीडबैक भी मिलता जाएगा।
- इन प्रतिफलों की अच्छी समझ बनाने के लिए पाठ्यचर्या और पाठ्यक्रम को पढ़ना-समझना बेहद जरूरी है।
- ये प्रतिफल विद्यार्थी की योग्यता, कौशल, मूल्य, दृष्टिकोण तथा उसकी व्यक्तिगत और सामाजिक विशेषताओं से जुड़े हुए हैं। आप देखेंगे कि विद्यार्थी की आयु, स्तर और परिवेश की भिन्नताओं के अनुसार प्रतिफलों में भी बदलाव आता है।
- समावेशी कक्षा को ध्यान में रखते हुए पाठ्यक्रम की अपेक्षाओं, सीखने के तरीके और माहौल तथा प्रतिफलों के विकास में सभी तरह के बच्चों को ध्यान में रखा गया है।
- अलग-अलग शिक्षार्थी समूहों एवं भाषायी परिवेश के अनुसार उल्लिखित एक ही प्रतिफल का अलग-अलग स्तर संभव है। जैसे लिखने पढ़ने या राय व्यक्त करने की दक्षता के अनुसार संबंधित प्रतिफलों का विविध स्तर हो सकता है।
- इस दस्तावेज में चिह्नित किए गए प्रतिफलों के अतिरिक्त-प्रतिफलों की ओर भी अध्यापकों का ध्यान जाना चाहिए।





LEARNING OUTCOMES FOR THE ENGLISH LANGUAGE SECONDARY STAGE

Introduction

The Learning Outcomes for classes IX and X are a continuation of the Learning Outcomes of Elementary stage. As we know the process of learning progresses in a continuum. The content and teaching learning strategies vary in terms of complexity and variety as learners enter the secondary stage of education. The focus from familiar and concrete contexts shifts to unfamiliar and abstract contexts for developing the language skills. Learning Outcomes cannot be achieved in isolation but are interconnected with the process of leaning. The learning outcomes, for example, of reading skills at primary stage can be differentiated from the upper primary and secondary stages but these should be taken as developmental stages of enhancing language skills.

The process of teaching and learning requires dynamic framework of knowledge and an understanding of cultural, social and linguistic make up of the learners. Hence the process is neither static nor prescriptive rather it demands flexibility in pedagogical processes. It calls for attention that linguistic and cultural diversity should be used as a resource.

Language permeates all domains of learning. Therefore, strengthening the skills of one language supports and influences positively learning second / languages and other subject areas as well. Hence the content should be drawn from other domains of learning.

Language is linked to the thinking process and its manifestation in the forms of speech and writing through exposure to variety of language use. Learners assimilate new concepts largely through language. Thus learners while expressing their interpretations and the constructed meanings learn both the concepts and develop understanding of the ways language is used. This requires that school should provide an environment in which learners are encouraged to explore concepts, analyse and organise information, solve problems, provide solutions and express their personal ideas. The process should stimulate mutual involvement between teacher and learners.

There is exposure to the English language through ICT, print and other media as well. Its popularity and demand has made it as one of the languages in our context. In this scenario it is recommended that English should be taught and learnt along with Indian languages. Linguists suggest that multilingualism should be explored as resource for teaching and learning of English. In other words learners' own languages should be used as an instrument (not for translation) for learning English. This will have added advantage of bringing into classroom many languages which otherwise might become extinct. Efforts should be made to strengthen learners' own languages so that skills acquired in their own language are passed on to learning English.

The Learning Outcomes (LOs) define what learners are expected to know and how to achieve the curricular expectations following the pedagogical processes. This also focuses on the involvement and participation of learners in learning through scaffolding, collaboration and cooperation. The objective of developing Learning Outcomes is to articulate the fundamentals of language teaching and learning in terms of pedagogy, materials and assessment. Great care has been taken to capture and encompass all the possible and expected outcomes. However there is no exhaustive list. One may encounter situations, and may find materials and resources which would lead to some achievements beyond what is being outlined. In fact the Learning Outcomes will facilitate in improving teaching methods and assessment practices in English language learning. The idea of inculcating values among learners is integrated in pedagogical processes.

Assessment is an integral part of learning language. The practice of Continuous Comprehensive Assessment (CCE) is integrated with pedagogical process. The tools of assessment are meant to promote learning by providing meaningful inputs to the learners. Parents and community are considered important participants in this process. Hence they should be aware of language learning goals and achievements of their children. Achieving Learning Outcomes may be looked at as one of the several purposes of CCE.

Learning Outcomes in English address the issues of diversity in language, culture, and multifaceted abilities of learners. In order to provide equal opportunities of learning to learners with special education needs, Braille or other assistive devices should be made available, while for writing, learners should have support of the scribe, etc.

The suggested pedagogical processes and Learning Outcomes should be complemented by the reading of National Curriculum Framework- 2005, Position Paper National Focus Group on Teaching of English, Position Paper National Focus Group on Teaching of Indian Languages and other related materials.



Curricular Expectations

At this stage learners are expected to

- develop an understanding of what they hear in formal and informal settings.
- develop an ability to speak fluently and accurately in a variety of situations meaningfully.
- understand the verbal and non-verbal clues used by the speaker.
- develop an ability to read with comprehension and not merely decode.
- an ability to construct meaning by drawing inferences and relating the texts with previous knowledge.
- develop the ability to express their thoughts effortlessly, confidently and in an organized manner.
- write a coherent piece undergoing various stages / processes of writing.
- develop imagination, creativity and aesthetic sensibility and appreciation.
- understand the overarching values embedded in the Indian constitution like equality, social justice, equity, scientific temper; imbibe values and apply.
- respond to contemporary social concerns like violence against women, protection of environment, etc., think critically about various issues and concerns.
- use language as a skill for real life requirements.
- attain a level of proficiency in English language to meet the workplace requirements.
- recognize and accept diversity in terms of language and culture.
- be sensitive to people in difficult circumstances, children with special needs, needs of elderly people, etc.
- realize the uniqueness of Indian culture, heritage and its contribution to world knowledge.
- develop global perspective on various issues through literature, ICT, media, etc.
- develop multilingual competence through using multilingualism as a strategy for learning of languages and subjects.
- develop grammatical competencies moving from procedural knowledge (from use or meaning) to declarative knowledge (form).





Class IX (English)

Suggested Pedagogical Processes	Learning Outcomes
The learners may be provided	The learner –
opportunities individually / in groups	
and encouraged to –	
 comprehend audio/video scripts, read aloud texts and answer comprehension/ inferential questions by listening. use English news, films, songs, dramas, role-play, talks on internet, etc. as a resource to develop listening comprehension and understanding of the use of tone/intonation/stress, etc. in speech. meet people and discuss on variety of issues, or listen to record discussions with people from different professions through face to face/electronic media. participate in inter and intra school activities like school exhibitions, annual day celebration, debate competitions, discussions, etc. make announcements during school functions, take interviews of people/personalities by framing questions, introduce a speaker; develop news items and present in class/school assembly. organise and participate in discussions, present viewpoints/arguments, express contrasts with logic and reasoning, in the process develop problem solving and reasoning ability; and critical thinking. recite poems with proper stress and intonation. use audio-video / text materials for writing short skits, role plays, street plays and dramatise to communicate messages. use/refer to dictionary, magazines and periodicals, thesaurus, encyclopedia, electronic media, visit library and consult various resources for improving English language proficiency. 	 read aloud texts, audio/videos, for information, gist and details; responds by answering questions accordingly. listens to and discusses literary / non- literary inputs in varied contexts to infer, interpret and appreciate. communicates thoughts, ideas, views and opinions verbally and non-verbally. speaks fluently with proper pronunciation, intonation and pause, using appropriate grammar. listens to and speaks on a variety of verbal inputs viz. debate, speech, group discussion, power point presentation, radio show, interview, mock parliament etc. reads aloud and recites poems with proper stress, pause, tone and intonation. reads with comprehension the given text / materials employing strategies like skimming, scanning, predicting, previewing, reviewing, inferring. reads silently with comprehension, interprets layers of meaning. writes short answers / paragraphs, reports using appropriate vocabulary and grammar on a given theme; writes short dialogues and participates in role plays, skits, street plays (nukkadnatak) for the promotion of social causes like Beti Bachao – Beti Padhao, Swachh Bharat Abhiyaan, conservation of environment, child labour and promotion of literacy etc. uses appropriate punctuation marks, correct spelling of words while taking down dictation. takes notes and makes notes while listening to TV news, discussions,





- share their experiences such as journeys, visits, hobbies, etc.
- understand different registers/use of appropriate words through a variety of listening and speaking activities on topics such as sports, cookery, music, etc.; use these registers in their day-to-day life and use them where ever necessary.
- read and narrate stories, describe incidents with fluency and in sequence.
- take down dictation by listening attentively, using appropriate punctuation marks.
- to improve their listening skills by taking down notes from passages read aloud, News on TV, during discussions in the class; understand the processes on how to make notes after reading a passage/ article, etc. and then summarize.
- use map to understand directions, space and distance; look at graphs, charts and tables to know how data has been given and interpreted.
- connect the issues in the texts they read to the world outside and think on possible solutions.
- design advertisements and invitations for celebrations, prepare weather reports, news items and discussions by using audio-video support.
- jot down ideas, develop an outline, write the first draft, edit, revise and then finalise (for writing short and long passages / paragraphs, notices, reports, using these processes).
- utilise the given visual input and graphs with the clues provided and write passages / paragraphs.
- edit writings of self/peers using appropriate punctuation marks such as capital letters, comma, semicolon, inverted commas; grammar and correct spelling.

- organizes and structures thoughts, presents information and opinions in a variety of oral and written forms for different audiences and purposes.
- interprets map/graph/table speak or write a paragraph based on interpretation.
- edits passages with appropriate punctuation marks, grammar and correct spelling.
- uses grammar items in context such as reporting verbs, passive and tense, time and tense etc.
- uses words, phrases, idioms and words chunks for meaning making in contexts.
- understands and elicits meanings of the words in different contexts, and by using dictionary, thesaurus and digital facilities.
- reads literary texts for enjoyment / pleasure and compares, interprets and appreciates characters, themes, plots and incidents and gives opinion.
- explains specific features of different literary genres for interpretation and literary appreciation.
- identifies and appreciates significant literary elements such as – metaphor, imagery, symbol, simile, onomatopoeia, intention/point of view, rhyme scheme etc.
- writes short stories and composes poems on the given theme or on their own.
- exhibits in action and practice the values of honesty, cooperation, patriotism, and while speaking and writing on variety of topics.
- uses bilingual /multilingual abilities to comprehend a text and participates in activities like translations and bilingual/multilingual discourses on various themes.
- uses Sign Language to communicate with fellow learners with hearing impairment in an inclusive set up.





- understand and learn to encode and decode texts of different genre through individual, pair and group reading.
- understand the functions of grammar, the usages for accuracy in language (both spoken and written) by the processes of noticing / identifying them in use and arriving at the rules.
- familiarise with a variety of vocabulary associated with various themes using these in different contexts through various inputs: collocations, word webs, thematic vocabulary, etc.
- be acquainted with proverbs, phrases, idioms and their usage.
- use creativity and imagination and connect the discourse with real life contexts while expressing themselves through speech / writing.
- imagine and describe characters and situations using prompts / flash cards / verbal clues / pictures and create stories.
- be exposed to a variety of poems like lyric, ballad, ode, limerick, elegy etc. and notice onomatopoeic sounds, symbols, metaphors, alliteration, etc. for appreciation.
- identify comparisons, allusions, poet's / writer's point of view, literary devices etc.
- undertake group / individual project work of interdisciplinary nature on social, cultural and common themes to work with language: collection, processing, analyzing, interpreting of information and then presenting orally and in writing.
- know and promote core values such as tolerance, appreciation of diversity and civic responsibility, patriotism through debate, discussion and reading of biographies, stories of struggles etc.
- follow the concept of directions on a given map of a locality/town/city/ country, tactile/raised material for children with special needs.

- reads the poems, stories, texts given in Braille; graphs and maps given in tactile/raised material; interprets, discusses, and writes with the help of a scribe.
- appreciates similarities and differences across languages in a multilingual classroom and society.
- recognises and appreciates cultural experiences / diversity in the text make oral and written presentations.





- use / read alternative materials such as Braille texts / poems, cartoons, graphic presentations, audio tapes, video tapes, and audio visuals to speak on issues related to society.
- get familiarised with Sign Language for using with learners with hearing impairment in an inclusive environment in the school.
- use bilingual/ multilingual ways to exchange ideas or disseminating information by taking the help of ICT, PPT, role play, street play, drama, written scripts, etc.





Class X (English)

Suggested Pedagogical Processes	Learning Outcomes
The learners may be provided opportunities individually / in groups and encouraged to –	The learner –
 participate in interactive tasks and activities. take notes and respond accordingly, making use of appropriate vocabulary, and sense of audience while listening to people around. engage themselves in conversation, dialogue, discussion and discourse in peer-peer mode, and with teacher on various themes. participate in role play, short speech and skits; interview personalities, common people for the purpose of collecting views on certain relevant issues, during surveys, project works, etc. give opinion about classroom transactions, peer feedback with clarity, and provide suggestions for improvement. use / read alternative materials such as Braille texts / poems, cartoons, graphic presentations, audio tapes, video tapes, and audio visuals to speak on issues related to society. develop familiarity with workplace culture and language and terminology for different vocational skills like carpentry, mobile repairing, tailoring, etc. volunteer in organizing school functions, assembly, community activities and interactions; prepares schedules, reports, etc. read literature from different countries, and appreciate the ideas , issues , themes given there. read texts independently, comprehend, and respond to questions/ask questions on the text. read stories and literary texts - both fiction and nonfiction with understanding for pleasure and enjoyment; discuss on characters, issues, situations; and if there is a problem, work on solutions. 	 and responds accordingly. listens to and discusses literary / non-literary inputs in varied contexts to infer, interpret and appreciate. speaks with coherence and cohesion while participating in interactive tasks. uses language appropriate to purposes / perspectives. talks on key contemporary issues like social justice, environment, gender, etc. in speech and writing. participates in bilingual / multilingual discourses on various themes. reads, comprehends, and responds to complex texts independently. reads stories and literary texts - both fiction and nonfiction with understanding for pleasure and enjoyment and discusses about these. appreciates nuances and shades of literary meanings, talks about literary devices like onomatopoeic sounds, symbols, metaphors, alliterations, comparisons, allusions, poet's / writer's point of view, etc. collects evidences and discusses in groups for reading autobiographies, history and science based literary texts. writes paragraphs, narratives, etc. by planning revising, editing, rewriting and finalizing. writes personal/official letter, business letter, article, debate, paragraphs based on visual/verbal clues, narratives, stories, poems, etc. evaluates content presented in print





- appreciate nuances and shades of literary meanings in a variety of poems like lyric, ballad, ode, limerick, elegy etc. and the literary devices like onomatopoeic
 sounds, symbols, metaphors, alliteration, etc. understand comparisons, allusions, poet's / writer's point of view, etc.
- use subject / context/ content related vocabulary to express their understanding of the texts and tasks.
- understand writing is a process oriented skill which requires drafting, revising, editing for punctuation, grammatical accuracy, spelling, etc.
- understand the grammar in context, functions and usages noticing in examples and discover rules.
- write, using symbols, tables, graphs, diagrams, etc.
- contribute in building safe and stress free environment for learning.
- collect and make use of meaningful resources generated by the learners.
- make use of their experiences and relate with their learning.
- use visual aids, and locally developed learning materials to complement and supplement the textbook and supplementary reader.
- frame questions to assess their comprehension.
- promote core values such as tolerance, appreciation of diversity and civic responsibility through debate, discussion, etc.
- develop critical thinking on issues related to society, family, adolescence, etc. This will lead to develop their abilities for problem-solving, conflict resolution and work collaboratively.
- use multilingualism and translation as a strategy and resource for understanding and learning and participating in classroom transactions.

English

- analyses and appreciates a point of view or cultural experience as reflected in the text; presents orally or in writing.
- draws references from books, newspapers, internet etc., interprets using analytical skills.
- speaks/writes on variety of themes.
- consults / refers to dictionary, periodical and book for academic and other purposes; and uses in speech and writing.
- provides facts and background knowledge in areas such as science and social science and presents view points based on the facts.
- takes down dictation using appropriate punctuation marks, correct spelling of words dictated.
- takes notes and makes notes while listening to TV news, discussions, speech, reading aloud/silent reading of texts, etc. and summarizes.
- uses grammatical items appropriate to the context in speech and writing.
- uses grammatical items as cues for reading comprehension such as tense, reported speech, conjunctions and punctuation.
- uses words according to the context and delineate it in speech and writing.
- uses formulaic and idiomatic expressions in speech and writing.
- makes use of collocations and idioms in speech and writing.
- identifies significant literary elements such as figurative language – metaphor, imagery, symbol, simile, intention/ point of view, rhyme scheme, etc.
- uses the figurative meaning of words and phrases as given in the texts read.
- assesses own work/peers' work based on developed rubrics.



- participate in interdisciplinary tasks/ activities and projects.
- connect and apply their learning to activities, routines and functions at home and in community.
- maintain diary and journal for recording responses and reflections, develop rubrics with the help of the teacher for self-assessment.
- work on the teacher and peer feedback, self-assessment to improve their performance.
- understand the concept of directions on a given map of a locality/town/city/ country, tactile/raised material for children with special needs.
- get familiarised with Sign Language for using with learners with hearing impairment in an inclusive environment in the school.

- develops questions for collecting data for survey on relevant issues.
- writes scripts and participates in role play, skit, street plays (nukkad natak) for the promotion of social issues like Beti Bachao – Beti Badhao, Swachh Bharat Abhiyaan, conservation of environment, child labour and promotion of literacy etc.
- uses bilingual/ multilingual ways to exchange ideas or disseminating information with the help of ICT, PPT, role play, street play, drama, written scripts, etc.
- recognises and appreciates cultural experiences given in the text in a written paragraph, or in narrating the situations and incidents in the class.
- exhibits core values such as tolerance, appreciation of diversity and civic responsibility through debate, discussion, etc.
- uses Sign Language to communicate with fellow learners with hearing impairment in an inclusive set up.
- reads the poems, stories, texts given in Braille; graphs and maps given in tactile/raised material; interprets, discusses, and writes with the help of a scribe.

Suggested Pedagogical Processes in an inclusive setup

The curriculum of teaching learning languages is same for all learners in the classroom. Hence, all learners get opportunities to actively participate in the teaching learning process. There may be some students who may have learning difficulties in language, visual-spatial or mixed processing problems. They may require additional teaching support and some adaptations in the curriculum.

There is variability amongst the CWSN and it requires strategies and approaches that will cater to the needs of all learners in an inclusive classroom. The concept of inclusive pedagogy provides a platform for learning and pace to children with mental and physical challenges along with other children in the class. This also focuses on working collaboratively in pairs and groups.



By considering the specific requirements of children with special needs, few pedagogical processes for the teachers are suggested below:

Using multiple modes of communication (verbal and non-verbal, graphics, cartoons, speech balloons), pictures, symbols, concrete objects and examples to assist in comprehension would help all children.

- Format (for writing letters, applications, etc.) can be verbally introduced by the teacher.
- New vocabulary introduced may be transcribed in Braille with meanings.
- Describe words like minute, huge, near and far away, sea and sky, small organisms and insects etc. verbally with detailed information.
- Use audio tapes and storytelling for enhancing pronunciation. Different sounds through audio recordings, such as water fall, wind, waves, thunder, sounds of animals and means of transport can be used to explain various concepts.
- Encourage all the students in the class to interact with each other and use acting, dramatisation and role play.
- Prepare visual vocabulary sheet on the topics taught (displaying words with pictures)
- Make visual classroom displays with captions and explanations.
- Write foot-notes along with examples for comprehension.
- Give repeated exercises on sentence construction so that the child can learn to use words and phrases correctly. Use examples from pictures/news/current events/ scrapbook etc.
- Provide or adapt reading materials and resource material at appropriate reading level of the child.
- Illustrate ideas and new vocabulary and make content comprehensible and attractive through the use of cards, colour coding concept maps, hand puppets, use of real life experiences, dramatisation, enacting stories, real objects and supplementary material.
- Make use of paired reading to promote fluency in reading.



English

संस्कृतभाषाधिगमस्यत प्रतिफलानि माध्यूमिकस्तंर:

परिचय:

विश्वे समुपलब्धासु भाषासु संस्कृतभाषा प्राचीनतमा। ऋग्वेदादारभ्य इदानीं यावत् भाषेयं अबाधगत्या प्रवहमाना वर्तते। संस्कृतसाहित्ये विद्यमानानां साहित्य-दर्शन-ज्ञान-विज्ञानादीनामध्ययनस्य प्रासंगिकता अद्यापि असंशयतां भजते। भाषाया अस्याः अध्ययनेन न केवलं भारतीय-सांस्कृतिकपरम्परायाः, सुसमृद्धस्येतिहासस्य ज्ञानविज्ञानस्य च अजस्रस्रोतसः ज्ञानं भवति, अपि तु अन्यभारतीयभाषाणां साहित्यस्य ज्ञानेऽपि सहायता लभ्यते। राष्ट्रियैकतादृष्ट्याऽपि संस्कृतस्य महत्त्वपूर्णं स्थानं विद्यते। संस्कृतस्य इदानीन्तनस्वरूपम् अन्यभाषावत् भारतीयबहुभाषिकतायाः अभिन्नमेकमंगम्। दैनन्दिनजीवनेऽपि भाषेयं सर्वथा उपयोगिन्येव। अस्याः अध्ययनेन न केवलं संस्कृतभाषायाः प्रकृतिः संरचना च ज्ञायेते, अपि तु अन्यभारतीयभाषाणामवबोधने शिक्षणे चापि सारल्यमनुभूयते।

भाषायाः प्रमुखमुद्देश्यं अस्ति भावसम्प्रेषणम्। छात्राः यां भाषां पठन्ति तया भाषया स्व-भावान् प्रकाशयितुं सक्षमाः भवेयुः अपि च अपरैः कथिताः वाचोऽवबुध्य प्रत्युत्तरप्र_ दाने समर्थाः स्युः। एतदतिरिच्य संस्कृतभाषायाः प्राचीनार्वाचीन-साहित्याध्ययनेऽपि दत्ता_ वधानाः स्युरित्येतदर्थं पाठ्यपुस्तकेषु विविधाः पाठाः समाविष्टाः। पाठ्यांशानां भावार्थाः, प्रयुक्ताः व्याकरणबिन्दवः प्रेष्याश्च सन्देशाः विद्यार्थिनां कृते बहूपयोगिनः भवन्ति।

यथैवान्यभाषाशिक्षणक्रमे संस्कृतं सहायकं भवति तथैव संस्कृतभाषाशिक्षणक्रमेऽ प्यन्यासां भारतीयभाषाणां सहायता स्वीकर्तुं शक्यते। उच्चप्राथमिकस्तरे अन्यभाषाभिः सममेव संस्कृतस्य सुदृढसम्बन्धमवबुद्ध्य माध्यमिकस्तरे छात्राः विविध-भाषाकौशलेषु सुपरिचिताः भवेयुरित्येतत्सुस्पष्टं लक्ष्यम्। माध्यमिकस्तरे भाषाकौशलज्ञानादतिरिच्य ते विविधाभिः साहित्यिकविधाभिः परिचिताः स्युस्तथा च साहित्यांशानां रसास्वादनं कर्तुं शक्नुयुरिति संस्कृतशिक्षणस्योद्देश्यम्। साहित्यांशानां प्रयोगे व्यवहृतैः व्याकरणनियमैः चापि छात्राः अवगताः भवेयुः, तदनुसारं च प्रयोगं कुर्युः इतीयमपेक्षा माध्यमिकस्तरीया।

पाठ्यचर्या-प्रत्याहशाः-

वयं जानीमः यत् नवमकक्षायाः छात्राः त्रिभिः वर्षैः संस्कृतं पठितवन्तः कक्षायाम् अस्याम् सम्प्राप्ताः। ते संस्कृतभाषासंरचनया स्वरूपादिभिश्च सामान्यतया परिचिताः सन्ति। अस्मिन् स्तरे भाषायाः चतुर्षु कौशलेषु दक्षतायाः अभिवृद्धये छात्रेभ्यः काश्चित् अपेक्षाः क्रियन्ते-

- दैनन्दिनजीवने प्रयुज्यमानानां वाक्यानामवबोधनं सम्भाषणञ्च ।
- कक्षायां शिक्षकैः सहपाठिभिश्च प्रकटितेषु विषयेषु स्व-मतोपस्थापनम्, प्रश्नोपस्थापनम्, विचारविनिमये च सक्रियसहभागिता।

- सरलसंस्कृतेन समकालीनविषयेषु, समस्यासु घटनासु च स्व-विचाराभिव्यक्तिः।
- आकाशवाणी-दूरदर्शनादिषु प्रसार्यमाणानां संस्कृतकार्यक्रमाणामवधानपूर्वकं श्रवणम्, अवबोधनं सरलभाषया च सारांशप्रकटनम्।
- पाठान् पठित्वा, अन्येषां विचारान् च श्रुत्वा स्व-शैल्या सरलसंस्कृतेन भावकथनम्।
- सरल-संस्कृरत-सुभाषितानां बोधपूर्वकमुच्चाणरणं, स्वभाषायां विद्यमानानां संस्कृ तपदानामभिज्ञानमवबोधनञ्च।
- अन्य-विषयेषु समुपलब्ध-पारिभाषिक-पदेषु विद्यमान-संस्कृकतपदानामभिज्ञानम्।
- ग्रन्थापलये अन्तर्जालादिषु स्वेच्छया संस्कृचत-पुस्तक-पत्र-पत्रिकादीनां पठनं सारांशलेखनञ्च।
- पाठ्यक्रमे पाठ्येतर-पुस्तकेषु च विद्यमानानां पद्यानां पठनम्, अवबोधनं स्व-भाषया तेषां भावार्थवर्णनञ्च।
- औपचारिकमनौपचरिक-पत्रलेखनम्, संवादलेखनं लघुकथा-लेखनञ्च।
- व्याकरणदृष्ट्या शुद्धवाक्यप्रयोगसामर्थ्यप्राप्तिः।
- पाठ्यपुस्त्केषु प्रयुक्ता्नां छन्दसां लयपूर्वकं सस्वलर-वाचनम्।
- गद्यांशानां समुचितोच्चाकरणेन सह पठनमवबोधनञ्च।
- अंग्रेजी-प्रांतीयभाषाभ्यः संस्कृ तेन संस्कृसताच्च अन्य-भाषाभिः अनुवादः।
- गद्यांशानां पठनं साहित्यिकसौन्दर्यबोधश्च।
- पर्यावरणसंरक्षण- सामाजिकमूल्यपरकविषयान् अवगम्य वाक्यरचनाकौशलप्राप्तिः।
- सुभाषितानां भावार्थं सन्देशञ्च अवबुध्य दैनन्दिनव्यवहारे अनुपालनम्।
- संस्कृतपद्यानां सान्वसयार्थावबोधः।
- नाट्य-संवादात्मसकपाठानामवबोधः अभिनयकलासामर्थ्यावाप्तिश्च।
- जाति-धर्म-वर्ण-लिङ्ग-प्रान्त-शारीरिकक्षमता-निर्विशेषेण संस्कृतं सर्वजनग्राह्यमिति भावनाजागरणम्।
- संस्कृतसाहित्यांशानाम् अध्ययने श्रद्धा तद्गत-राष्ट्रिय-सामाजिक-वैयक्तिकमूल्यानां जीवने अनुपालनं प्रसारश्च।





प्रस्ताविता: शिक्षणशास्त्रीय-प्रक्रिया: (Suggested	अधिगम-प्रतिफलानि
Pedagogical Processes)	(Learning Outcomes)
व्यरक्तिगतरूपेण/सामूहिकरूपेण विद्यार्थिन: अवसरं /	• विद्यार्थी सरलसंस्कृभाषया कक्षोपयोगीनि वाक्यानि वक्तुं
प्रोत्सा/हनं च प्राप्नुयु:-	समर्थः अस्ति।
• शिक्षणप्रक्रियायाम् आधिक्ये न छात्राणां सहभगिता यथा	• कक्षातः बहिः दैनन्दिन-जीवनोपयोगीनि वाक्यानि वदति।
स्याशत्, तादृशं वातावरणं निर्मेयम्।	• अपठितगद्यांशं पठित्वा तदाधारितप्रश्नानामुत्तरप्रदाने
• शिक्षणक्रमे भाषाया: सर्वेषां कौशलानाम् (श्रवणम्,	सक्षमः अस्ति।
भाषणम्, पठनं लेखनञ्च) उपरि बलं दातव्यम्।	• सरल-संस्कृरत-भाषया औपचारिक-अनौपचारिक -
• प्रसङ्गवशात् छात्रेभ्यःएतादृशाः प्रश्नाः प्रष्टव्याः येन	पत्रलेखनार्हः भवति।
ते चिन्तशनस्यल अवसरं प्राप्नुयुः तथा च कंचित्	• अनुच्छेद-लेखनं, संवाद-लेखनं चित्राधारित-वर्णनञ्च
निर्णयपर्यन्तंत गच्छे युः। यथा- भवान् अस्यां परिस्थितौ	करोति।
यदि भविष्यनति तर्हि किं निर्णयं स्वी:करिष्य ति? पाठस्यि	• पाठ्यपुस्ताकगतान् गद्यपाठान् अवबुध्य तेषां सारांशं वक्तुं
नायकेन नायिकया वा यन्निर्णयं गृहीतं तद् भवतां दृष्टौष	लेखितुं च समर्थः अस्ति।
सम्येग् अस्ति अथवा नास्ति।	• तदाधारितानां प्रश्नानाम् उत्तराणि संस्कृतेन वदति लिखति
• शिक्षणक्रमे शिक्षक: सरलसंस्कृततवाक्यैष: प्रश्नासन्	च।
पृच्छेकत्। छात्रै: पृष्टा्नां प्रश्नाषनां यथोचितम् उत्तरं जन्मराणा प्रायत्र नेभाषायः दिभिषणाणाः	• संस्कृतश्लोकान् उचित-बलाघात-पूर्वकं छन्दोनुगुणम्
दातव्यम्। पाठावबोधनकालेऽपि अध्यापपक: हिंदीभाषया उत क्षेत्रीयभाषया सह सरलं संस्कृकतं व्यदवहरेत्।	उच्चारयति।
	 श्लोके प्रयुक्तानां सन्धियुक्तपदानां विच्छेदं करोति।
 कक्षायामधिकाधिकं संस्कृभतमयं वातावरणं कल्पकनीयम्। तथा च सामान्यि-व्यावहाराय अध्यापक: 	 श्लोकान्वयं कर्तुं समर्थः अस्ति।
सततं सरलसंस्कृातवाक्याकनां प्रयोगं कुर्यात्, एवञ्च	 तेषां भावार्थं प्रकटयति।
छात्रान् अपि कारयेत्। यथा- सुप्रभातम्। शुभमध्या ह्रम्।	• श्लोकाधारितानां प्रश्नानाम् उत्तराणि संस्कृतेन वदति
शुभ सन्योत्।। शुभरात्रि:। भवान् कथमस्ति? अद्य वयं	लिखति च।
पद्यपाठं पठामः। भवन्तवः सन्नःद्धाः खलु?	• संस्कृत-नाट्यांशानां संवादानां उचितोच्चारणं करोति।
• अध्यातपक: छात्रान् अधिकाधिकप्रश्ना।न् संस्कृयतेनैव	 तेषां भावानुरूपं शारीरिकक्रियाकलापान् प्रदर्शयति।
पृच्छ्रेत् तथा च संस्कृातेनैव उत्तरं दातुं छात्रान् प्रोत्साहयेत्।	• तदाधारितानां प्रश्नानाम् उत्तराणि संस्कृतेन वदति लिखति
• समूहाभ्याृस: तथा च वैयक्तिकाभ्यांस: कारयेत्।	च।
• संस्कृतस्य अधिकाधिकसामग्रीणां प्रयोगं कुर्यात्। यथा-	• प्रश्नि-आश्च र्य-उत्साणह-दुःख-विनम्रताऽऽदीन् भावान्
अन्तसर्जाले समुपलब्धय - दृश्यप - श्रव्यतसामग्रय:,	संस्कृतभाषया वदति लिखति च।
कक्षाया: भित्तौ संस्कृरतस्य् श्लोसकवाक्याोनि, कक्षायां संस्कृतगाराधारितानि फलकातीनि।	• विद्यार्थी उच्चारणानुसारं लिखति, लेखनानुसारञ्च
संस्कृ तपाठाधारितानि फलकादीनि। • कथा-नाटक-संवादादिपाठानां पाठनं यथासम्भरवं	उच्चारणं करोति।
प्रत्याक्षविधिना एव करणीयम्।	• स्वर-व्यञ्जनसंयोगं विन्यासञ्च करोति।

कक्षा IX (संस्कृतम्)



English

Maths

- कविताश्लोकादिनां पाठनं रूचिकरविधिभिः यथा
 भावानुरूपं सस्वरगायनं खण्डान्वयादिविधिना करणीयम्।
- गीतानां पाठनं सस्वारोच्चावरणपूर्वकं कुर्यात्।
 तथा च कदाचित् व्यक्तिगतरूपेण कदाचिच्च समूहात्मवकमनुवाचनं कारयेत्।
- व्यावकरणनियमानां कण्ठस्थीूकरणम् अकारयित्वाव अनेकोदाहरणमाध्यनमेन बोधनं कार्यम् । येन छात्राः स्वकयमेव निर्णयपर्यन्तं गच्छ्युः । सदैव गद्य-पद्य-नाटकादीनां पाठेषु समागतानामुदाहरणानाम् उल्लेचखं कृत्वाी तेषां ज्ञानं सम्पोाषणीयम्।
- कारकोपपदविभक्तीनां शिक्षणात् प्राक् प्रत्येककोदाहरणानि तादृशमेव अनेकानि उदाहरणानि दातव्याकनि येन छात्रा: स्वियमेव निष्किर्षपर्यन्तं: यान्तुे। यथा- बालक: जनकेन सह आपणं गच्छणति। स: मित्रेण सह आलपति। पुत्री मात्रा सह क्रीडति इत्या दीनि । एभिः उदाहरणैः छात्राः स्वयमेव 'सह' इत्यस्य योगे तृतीया भवति इति जानन्ति ।
- समयावबोधनात् प्राक् संख्याज्ञानस्यग परीक्षा कर्तव्या।
 एकत: द्वादशपर्यन्तं संख्याया: पुन: अभ्यासः कारणीयः।
 तथा च उदाहरणमाध्यमेन सपाद-सार्द्ध-पदोनादिपदानां ज्ञानं कारयेत्।
- शिक्षक: आदौ पाठनं न कृत्वार छात्रै: स्वयं पठियतुं प्रेरयेत्।
- अन्तषर्विषयी प्रकरणानि चित्वा (सामाजिकविज्ञान-विज्ञान-आंग्ल-हिंदी-विषयेभ्य:) अपिठतगद्यांशलेखनाय अनुवादाय वा प्रेरयेत्।
- शिक्षकः ततः आदर्शोच्चारणं कुर्यात्, भाषणे लेखने च व्याकरणनियमान् पालयेत्, छात्राणां त्रुटयः सहजं मत्वा शनैः शनैः संशोधनं कारयेत्।
- नाटक- संवादसमः पाठः साभिनयं पाठनीयः । एतदर्थमपि यत्नं विधेयं यत् नाटकादिषु पात्रानुसारम् अभिनयमपि स्यानत्।
- प्रार्थनासभायां विशिष्टासमारोहेषु च संस्कृीतगीतं
 श्लोकपाठ: अन्त्याक्षरीत्यादय: कार्यक्रमा: भवेयु:।

- कारक-विभक्ति-उपपदविभक्तीः प्रयुज्य शुद्धवाक्यानि रचयति।
- सन्धियुक्तरपदानां सार्थकविच्छेदं विच्छिन्नपदानां सन्धिं च करोति।
- कृदन्तु-तद्धित-स्त्री-प्रत्ययान् प्रयुज्य वाक्यानि रचयति।
- उपसर्गयुक्तपदानि वाक्येषु व्यवहरति।
- पाठे प्रयुक्तानां सामासिकपदानां विग्रहं विगृहीतपदानां समस्तपदानि च लिखति।
- पाठ्यपुस्तकगत-पाठानां स्रोतः रचनाकाराणां नामानि च अभिव्यनक्ति।





- राष्ट्रियैकतासाधकान् सौहार्दविषयकान् पाठान् अवबोधयन् छात्राणां मनसि राष्ट्रसभक्तिं राष्ट्रियैकतां साम्प्रधदायिकसौहार्दभावनां च वर्धयितुं प्रयत्नो विधेय:। एतादृग्विषयेषु ते तटस्थीरभूय चिन्तुने समर्था: भवेयु:, तथा च तदनुसारं निर्णयमपि स्वीवकुर्यु:। एतदर्थं प्रासङ्गिभाषणानाम्, वादविवादादिपरिचर्चाणाम् आयोजनं कारणीयम्।
- औपचारिक-अनौपचारिक पत्र लेखनस्यि विभिन्नाविषयेषु चर्चां कृत्वान छात्रान् स्वथयमेव पत्राणि लेखनाय प्रेरयेत्।
- कमपि चित्रं दर्शयित्वा/कुत्रापि दर्शनीयस्थलं गत्वा तस्य स्थानस्य विषये किमपि वक्तुं प्रेरयेत्। छात्राः यदि भाषणसमये/लेखनसमये स्खलनं कुर्वन्ति तदा प्रेम्णा तेषां दोषाणाम् अपसारणं करणीयम् ।
- अंतर्जालस्य शब्दकोशस्य वा प्रयोगं कृत्वा नूतनशब्दानाम् अर्थान्वेषणे प्रवृत्तिः करणीया।
- शिक्षकः सरलसंस्कृतवाक्येषु दैनिकव्यवहारेषु उपयुज्यमानानि वाक्यानि वदेत्। ततः छात्राः तेषाम् अनुवादं संस्कृतभाषायां हिन्दीभाषायां वा कुर्युः। एवमेव छात्राः अपि नूतन संस्कृतवाक्यानां निर्माणं कुर्युः। शिक्षकः कर्तृ-क्रियाधारितानां सामान्यवाक्यानाम् अभ्यासं कारयेत्।







प्रस्ताविता: शिक्षणप्राखीय-प्रक्रिया: (Suggested Pedagogical Processes) अधिगम-प्रतिफलानि व्यक्तिगतरूपेप/सामूहिकरूपेप विद्यार्थिन: अवसरं/ प्रोत्साहनं च प्राप्नुयु:- (Learning Outcomes) व्यक्तिगतरूपेप/सामूहिकरूपेप विद्यार्थिन: अवसरं/ प्रोत्साहनं च प्राप्नुयु:- विद्यार्थी सरलसंस्कृतनावनोपयोगीनि वाक्यानि वदति। शिक्षणप्रक्रियायाम् छात्राणां सहभागिता यथा अधिकाधिकी स्यात, तादृशं वातावरणं निर्मयम्। कक्षातः बहिः दैनन्विन-जीवनोपयोगीनि वाक्यानि वदति। शिक्षणक्रमे भाषाया: सर्वेषां कौशलानाम् (अवणम्, भाषणम्, पठनं लेखनञ्च) उपरि बलं दातव्यम्। • सरलः संस्कृत-भाषया औपचारित-अनौपचारित- यात्तु थया- भवान् अस्य परिस्थती यदि भविध्यति रहिं तिनिर्णयं स्वीवकरिष्यवि? पादस्य नायकेन नाविकयां तर्ह कंतिगियं स्वीवकरिष्यवि? पादस्य नायकेन नाविकयां तर्ह कर्ताता • सरलः संस्कृत-वाक्वी: प्रश्नान् पादस्य करिष्यवि? पादस्य नायकेन नाविकयां तर्ह करोति। • पादय्पुरक्करतान् गायणाठान् अवबुध्य तेषां सारांशं वक्तुं लेखितुं च समर्थ: अस्ति। • शिक्षणक्रमे शिक्षक: सरलसंस्कृतवाक्वी: प्रश्नान् पाठावबोधनकालेऽपि अध्यापक: हिंदीभाषया उत क्षेत्रीयभाषया सह सरलं संस्कृतवाक्वी: प्रश्नान् पाठावबोधनकालेऽपि अध्यापक: हिंदीभाषया उत क्षेत्रीयभाषया सह सरलं संस्कृत व्यवहरित्। • स्रोकाधारितानां प्रश्नानाम् उत्तराति। • शिक्षणक्रमे शिक्षक: सरलसंसंकृतवाक्वरे: प्रश्ना पाठावबोधनकतां सम्य अर्थात्य प्रकटयति। • श्रोकाधारितानां प्रश्नानां वच्छिदं करोति। • शिक्षणक्रमे साधान: प्रयं वु राय च क्रियायेक्त अध्याप्त पाठावतां वातां स्वारार्द त्य कर्वा खुळान् पाठत्तावाचां प्रतानां प्रश्नाम् उत्तरात् कर्तावार्य गति। भयान् संस्कृतेनेव उत्तर ततु छावान् प्रोत्सारहवेत् वा पाठवतार्य गत्रानां स्वायां उवित्ति त्या संस्कृतनेव वतति लिखति चा • संस्कृत-आवयां उति तिखति चा • श्रीके प्रया				
 व्यक्तिगतरूपेण/सामूहिकरूपेण विद्यार्थिन: अवसरं/ प्रोत्साहनं च प्राप्नुयु:- शिक्षणप्रक्रियायाम् छात्राणां सहभागिता यथा अधिकाधिकी स्यात्, तादृशं वातावरणं निर्मेवम्। शिक्षणप्रक्रियायाम् छात्राणां सहभागिता यथा अधिकाधिकी स्यात्, तादृशं वातावरणं निर्मेवम्। शिक्षणप्रक्रियायाः सर्वेषं कौशलानाम् (श्रवणप्र, भाषणम्, पठनं लेखनञ्च) उपरि बलं दातल्य्म्। प्रसङ्गवशात् छात्रेभ्यः एतादृशाः प्रश्नाः प्रष्ठवाः, येन ते चिन्तनस्य अवसरं प्राप्तुयु: तथा च कञ्चित् निर्णयपर्यनं यान्तुा यथा- भवान् अस्यां परिस्थितौ यदि भविष्यति तर्दि के निर्णयं गृहीतं तद् भवतां दृष्टी सम्यग् असित अथवा नास्ति। शिक्षणक्रमे शिक्षकः सरलसंस्कृतवाक्यैः प्रश्नान् पृच्छेंत्। छात्रैः पृष्ठानां प्रश्नान थर्थावित् तर्दि कोवियभाष्रमा शिक्षकः सरलसंस्कृतवाक्यैः प्रश्नान् पृच्छेंत्। छात्रैः पृष्ठानां प्रश्नान थर्थावित् तर्दि करोति। गहिष्वणक्रमे शिक्षकः सरलसंस्कृतवाक्यैः प्रश्नान् पृच्छेंत्। छात्रैः पृष्ठानां यश्रात्ति उत्तरं वदात्। पाठावबोधनकालेऽपि अध्यापकः हिंदीभाषया उत क्षेत्रीयभाषया सह सरलं संस्कृतंव्यवहाराय अध्रिकारायेत्। यथा- सुप्रभातमा शुभाम्प्रयास्ततः अत्रि कारायेत्। श्वान् क्रथमसितः? अद्य वयं पद्यान् अपि कारायेत्। थया- सुप्रभातम्। शुभाम्ध्याद्वम् ! सन्कृतेम यदात्रः हात्रान् अधिकधिकरायापकः सततं सत्लसंस्कृतवाक्याकनां प्रयोगं कुर्यात् एवञ्च छात्राम् अपि कारायेत्। श्वान् अध्यतितिः प्रदान् वच्य प्रच्छेत् त्थां च संस्कृतेनेव उत्तरं वत् छात्रान् प्रोलासहयेत्। अध्वायपकः छात्रान् अधिकधिकप्रश्नान् संस्कृतेनाय दति लिखति चा अध्यायकः छात्रान् अधिकधिकप्रश्नान् संस्कृतेनेव पृच्छेत् तथां व संस्कृतेनेव उत्तरं वतं छात्रान् प्रोलासहयेत्। अध्रित्ताच संस्कृतनेव उत्तरं वतं छात्रान्रोत्तारहयेत्। अध्रित्ताम्य वदति तिखति चा अध्रित्तामां प्रश्नामम् उत्ताणि संस्कृतेन वदति लिखति चा अश्रित्ताचारं तथा च वैयक्तिभाम्यारः कारयेत्ता, तथाारितानां प्रश्नानम् उत्तारित् सान्य अत्वायाक्तानि समुप्तलखय-दुश्य-अव्ययसामग्रयः ककात्याः भित्ती सम्कृत्तस्य श्रोकवाक्यान्ति, कक्षावा भित्ते त्यार्तातनि सक्तिः अपदविभक्तिः प्रयुज्य शुद्धवाक्यानि करात्वति सक्तिः उपप्वविभक्तीः प्रयुज्य शुद्धव		अधिगम-प्रतिफलानि		
प्रोत्साहनं च प्राप्नुयुः- • शिक्षणप्रक्रियायाम् छात्राणां सहभागिता यथा भाषणम्, पठनं लेखनञ्च) उपरि बलं दातव्रम्। • प्रसङ्गवशात् छात्रेभ्यः एतादृशाः प्रश्नः प्रश्नयम्, येन ते चिन्तनस्य अवसरं प्राप्नुयुः तथा च कञ्चित् निर्णयपर्यनं यान्तु। यथा- भवान् अस्यां परिस्थितौ यदि भविष्यति तर्हि कि निर्णयं य्वीयभरिष्यति? पाठस्य नायकेन नाविकया वा यन्तिर्णयं गृहीतं तद् भवतां दृष्टौ सम्यग् असित अथवा नास्ति। • शिक्षणक्रमे शिक्षकः सरलसंस्कृतवाक्यैः प्रश्नान् पृच्च्छेत्। छात्रैः युष्टानां प्रश्नाना यथोचितम् उत्तरं दद्यात्। • पाठवाबोधनकालेऽपि अध्यापकः हिंदीभाषया उत केत्रीयभाषया सह सरलं संस्कृतं व्यवहेत्त्वा • शिक्षणक्रमे शिक्षकः सरलसंस्कृतवाक्यैः प्रश्नान् पाठवाबोधनकालेऽपि अध्यापकः हिंदीभाषया उत केत्रीयभाषया सह सरलं संस्कृतं व्यवहित्त्वा • शिक्षणक्रमे शिक्षकः सरलसंस्कृतवाक्यैः प्रश्नान् पाठवाबोधनकालेऽपि अध्यापकः हिंदीभाषया उत केत्रीयभाषया सह सरलं संस्कृतं व्यवहेत्त्वा • स्वास्व-इंत्वाव्यान्यात्ति। • श्वोक्षेयभाषया सह सरलं संस्कृतं व्यवहित्त्वा सत्यत्ति समर्थः अस्ति। • योक्षणक्रमे शिक्षकः सरलसंस्कृतवाक्येः प्रश्नान् पाठवाबोधनकालेऽपि अध्यापकः हिंदीभाषया उत केत्रीयभाषया सह सरलं संस्कृतं व्यवहित्त्वा • स्वास्कृतवाक्याक्रमां प्रयोगं कुर्यात् एवञ्च छात्रान् अपि कारयेत्। यथा- पुप्रभातम्। शुभामसितः! अद्य वयं प्रयान • भ्योकाधारितानां प्रश्नानम् उत्रराणि संस्कृतेन वदति लिखति चा • भ्योकाधारितानां प्रश्नानम् उत्रराणि संस्कृतेन वदति लिखति चा • भ्योकाधारितानां प्रश्नानम् उत्रराणि संस्कृतेन वदति लिखति चा • भ्रीक्र-आधर्य-वर्यातानां संवातानां उचितोच्चारणं करोति। • भ्रोकाधारितानां प्रश्नानम् उत्रराणि संस्कृतेन वदति लिखति चा • प्रश्नि-आधर्य वदीति त्या • भ्रिः-आधर्य-उत्पाह-दुःख-विनम्रताऽऽदीन् भावान् संस्कृतभाषया वदति लिखति चा • भ्रीक्र-आधर्य-विभक्तीः प्रयुज्य शुद्धवावयानि • प्रसिक्-वभक्ति-उपपदिभक्तीः प्रयुज्य शुद्धवावयानि • न्यार्त-वभक्ति-उपपदिभक्तीः प्रयुज्य शुद्धवायानि				
• कथा-कावता-रहाक-सवादाादपाठाना पाठन यथासम्भ्वं प्रत्यदक्षविधिना एव करणीयम्।	 प्रोत्साहनं च प्राप्नुयु:- शिक्षणप्रक्रियायाम् छात्राणां सहभागिता यथा अधिकाधिकी स्यात्, तादृशं वातावरणं निर्मेयम्। शिक्षणक्रमे भाषाया: सर्वेषां कौशलानाम् (श्रवणम्, भाषणम्, पठनं लेखनञ्च) उपरि बलं दातव्यम्। प्रसङ्गवशात् छात्रेभ्यः एतादृशाः प्रश्नाः प्रष्टव्याः, येन ते चिन्तनस्य अवसरं प्राप्नुयु: तथा च कञ्चित् निर्णयपर्यन्तं यान्तु। यथा- भवान् अस्यां परिस्थितौ यदि भविष्यति तर्हि किं निर्णयं स्वीयकरिष्यति? पाठस्य नायकेन नायिकया वा यन्निर्णयं गृहीतं तद् भवतां दृष्टौ सम्यग् अस्ति अथवा नास्ति। शिक्षणक्रमे शिक्षकः सरलसंस्कृतवाक्यैः प्रश्नान् पृच्छेत्। छात्रैः पृष्टानां प्रश्नाना यथोचितम् उत्तरं दद्यात्। पाठावबोधनकालेऽपि अध्यापकः हिंदीभाषया उत क्षेत्रीयभाषया सह सरलं संस्कृतं व्यवहरेत्। कक्षायामधिकाधिकं संस्कृतमयं वातावरणं कल्पनीयम्। तथा च सामान्यि-व्यवहाराय अध्यापकः सततं सरलसंस्कृतवाक्याकनां प्रयोगं कुर्यात्, एवञ्च छात्रान् अपि कारयेत्। यथा- सुप्रभातम्। शुभमध्यायह्रम्। शुभ सन्याञ् । शुभरात्रि:। भवान् कथमस्ति? अद्य वयं पद्यपाठं पठामः। भवन्ततः सन्नथद्धाः खलु? अध्यायपकः छात्रान् अधिकाधिकप्रश्नान् सांस्कृतेनैव पृच्छेत् तथा च संस्कृतेनैव उत्तरं दातुं छात्रान् प्रोत्ता, एवर्ग्वत्। सम्यूहाभ्यासः तथा च वैयक्तिकाभ्यासः कारयेत्। संस्कृतस्यस अधिकाधिकसामग्रीणां प्रयोगं कुर्यात्। यथा- अन्तसर्जाले समुपलब्धय-दृरय-श्रव्ययसामग्रयः, कक्षायाः भित्तौ संस्कृतसतस्य श्लोकवाक्यानि, कक्षायां संस्कृतपाठाधारितानि फलकादीनि। कथा-कविता-श्लोक-नाटक-संवादादिपाठानां पाठनं 	 विद्यार्थी सरलसंस्कृतभाषया कक्षोपयोगीनि वाक्यानि वक्तुं समर्थः अस्ति। कक्षातः बहिः दैनन्दिन-जीवनोपयोगीनि वाक्यानि वदति। अपठितगद्यांशं पठित्वा तदाधारितप्रश्नानामुत्तरप्रदाने सक्षमः अस्ति। सरल-संस्कृरत-भाषया औपचारिक-अनौपचारिक- पत्रलेखनार्हः भवति। अनुच्छेद-लेखनं, संवाद-लेखनं चित्राधारित-वर्णनञ्च करोति। पाठ्यपुस्तकगतान् गद्यपाठान् अवबुध्य तेषां सारांशं वक्तुं लेखितुं च समर्थः अस्ति। पाठ्यपुस्तकगतान् गद्यपाठान् अवबुध्य तेषां सारांशं वक्तुं लेखितुं च समर्थः अस्ति। तदाधारितानां प्रश्नानाम् उत्तराणि संस्कृतेन वदति लिखति च। संस्कृतश्लोकान् उचित-बलाघात-पूर्वकं छन्दोनुगुणम् उच्चारयति। श्लोके प्रयुक्तानां सन्धियुक्तपदानां विच्छेदं करोति। श्लोकाच्वयं कर्तुं समर्थः अस्ति। तेषां भावार्थं प्रकटयति। श्लोकाधारितानां प्रश्नानाम् उत्तराणि संस्कृतेन वदति लिखति च। संस्कृत-नाट्यांशानां संवादानां उचितोच्चारणं करोति। तेषां भावार्श्व प्रश्नानां संवादानां उचितोच्चारणं करोति। तेषां भावानुरूपं शारीरिकक्रियाकलापान् प्रदर्शयति। त्राधारितानां प्रश्नानाम् उत्तराणि संस्कृतेन वदति लिखति च। प्रश्नि-आधर्य-उत्साह-दु:ख-विनम्रताऽऽदीन् भावान् संस्कृतभाषया वदति लिखति च। विद्यार्थी उच्चारणानुसारं लिखति, लेखनानुसारञ्च उच्चारणं करोति। कारक-विभक्ति-उपपदविभक्तीः प्रयुज्य शुद्धवाक्यानि 		

कक्षा X (संस्कृंतम्)



- व्याकरणनियमानां कण्ठरस्थीनकरणम् अकारयित्वा अनेकोदाहरणमाध्यमेन बोधनीयं येन छात्रा: स्वरयमेव निर्णयपर्यन्तंय गच्छेयु:, तादृशं वातावरणं कल्पवनीयम्। सदैव गद्य-पद्य-नाटकादीनां पाठेषु समागतानामुदाहरणानाम् उल्लेयखं कृत्वा तेषां ज्ञानं सम्पोाषणीयम्।
- कारकोपपदविभक्तीनां शिक्षणात् प्राक् प्रत्येकोदाहरणानि तादृशमेव अनेकानि उदाहरणानि दातव्याानि येन छात्रा: स्वयमेव निष्कार्षपर्यन्तं यान्तु । यथा- बालक: जनकेन सह आपणं गच्छति। स: मित्रेण सह आलपति। पुत्री मात्रा सह क्रीडति इत्यायदीनि।
- शिक्षक: स्वयम् आदर्शोच्चारणं कुर्यात्, तथा भाषणे लेखने च व्याकरणनियमान् पालयेत्, छात्राणां त्रुटय: सहजं मत्वा शनै: शनै: सम्यक् कारयेत्।
- गीतानां पाठनं सस्वनरोच्चायरणपूर्वकं कुर्यात्।
 तथा च कदाचित् व्यक्तिगतरूपेण कदाचिच्च समूहात्मतकमनुवाचनं कारयेत्।
- नाटक-संवादसमं पाठं साभिनयं पाठनीयम्। एतदर्थमपि यत्नां विधेयं यत् नाटकादिषु पात्रानुसारम् अभिनयमपि स्यांत्।
- प्रार्थनासभायां विशिष्टसमारोहेषु च संस्कृतगीतं श्लोकपाठ: अन्त्याक्षरीत्यादय: कार्यक्रमा: भवेयु:।
- विद्यायले विविधसमारोहायोजनमाध्यमेन छात्रान् संस्कृदतवार्तालापाय संवादाय नाटकादिकरणाय च प्रोत्साहनीयम्। तथा च तेषां सन्नकद्धार्थं सहयोगः करणीयः।
- परीक्षायां स्मृनत्याधारितप्रश्नानां न्यूनतां कृत्वा प्रयोगात्माकानां बोधपरकप्रश्नानां चाधिकता कर्तव्या।
- राष्ट्रियैकतासाधकान् सौहार्दविषयकान् पाठान् अवबोधयन् छात्राणां मनसि राष्ट्रकभक्तिं राष्ट्रियैकतां साम्प्रदायिकसौहार्दभावनां च वर्धयितुं प्रयत्नो विधेयः। एतादृग्विषयेषु ते तटस्थीभूय चिन्तपने समर्थाः भवेयुः, तथा च तदनुसारं निर्णयमपि स्वीकुर्युः। एतदर्थं प्रासङ्गिभाषणानाम्, वादविवादादिपरिचर्चाणाम् आयोजनं कारणीयम्।

- सन्धियुक्तपदानां सार्थकविच्छेदं विच्छेदयुक्तपदानां सन्धिं च करोति।
- कृदन्त-तद्धित-स्त्री-प्रत्ययान् प्रयुज्य वाक्यानि रचयति।
- उपसर्गयुक्तपदानि वाक्येषु व्यवहरति।
- पाठे प्रयुक्तानां सामसिकपदानां विग्रहं विगृहीतपदानां समस्तपदानि च लिखन्ति।
- पाठ्यपुस्तकगत-पाठानां स्रोतः रचनाकाराणां नामानि च अभिव्यनक्ति।
- अर्थानुसारं वाच्यपरिवर्तनं (कर्तृवाच्यम्, कर्मवाच्यम् एवं भाववाच्यम्) करोति।
- समयवाचकप्रश्ने पृष्टे सति समुचितमुत्तरं यच्छति।
- उचिताव्ययान् प्रयोजयन्तः वाक्यनिर्माणं करोति।
- विभक्ति-वचन-काल-लिंगानां बोधपूर्वकं प्रयोगं कुर्वन्ति।



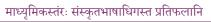
Engiis

समावेशिशिक्षणव्यवस्थाया: कृते कानिचन मार्गदर्शकतत्त्वानि

उपरिलिखितानि शिक्षणप्रतिफलानि समावेशिसंस्कृतशिक्षणाय एव सन्ति, परं कक्षासु एतादृशाः अपि अन्यथासक्षमाः छात्रा: भवन्ति येषाम् आवश्यकता विशिष्टा भवति। तेषाम् आवश्यकता प्रपूर्तये तादृशाः कक्षाप्रदिधयः क्रियाकलापाश्च निर्मातव्याः यैः ये पाठ्यांशान् अवगन्तुं समर्थाः भवन्तु। शिक्षकः छात्राणां व्यक्तिगत-आवश्यकतानुसारं शिक्षणप्रविधिषु परिवर्तनं कुर्यात्। यद्यपि कक्षासु सर्वेषांछात्राणां कृते समा पाठ्यचर्याभवति, सर्वेषु च गतिविधिषु छात्राणां प्रतिभागिता चापि भवति, तथापि विशिष्टावश्यरकतावतां छात्राणां कृते पाठ्यचर्यायां परिवर्तनस्य बहुधा अपेक्षा भवति-

- अध्यापकैः पत्रादीनां (पत्रम्, आवेदनपत्रम्) लेखनस्य प्रारूपं मौखिकरूपेण बोधनीयम्।
- शिक्षकः आदर्शवाचनं कुर्यात् छात्राश्च अनुकरणवाचनं कुर्युः।
- अध्यापकः कक्षायां वार्तालापमाध्यमेन सम्प्रेषणकौशलं वर्धयितुं शक्नुयात्।
- नवशब्दानुक्रमणिकानां सार्थं ज्ञानं ब्रेललिपि-शैल्यां देयम्।
- प्रतिदिनं मौखिकम् अर्थपूर्णञ्च भाषिकगतिविधीनाम् अभ्यासः भवेत्।
- शब्दानां मौखिकरूपेण विस्तृतं वर्णनं स्यात्। यथा निमेषः, विशालः, समुद्रः, लघुजीवजन्तवः, कीटपतङ्गाश्च इत्यादयः।
- प्रश्नानां निर्माणं कर्तव्यम्, तथा च तेषाम् उत्तरप्रदानाय छात्राः प्रोत्साहनीयाः पुनः छात्राः प्रश्ननिर्माणार्थं प्रेरणीयाः, तथा च तेषां प्रश्नानाम् उत्तरं स्वयमेवान्वेषणार्थं वक्तव्यम्।
- उच्चारणसंशोधनार्थं कथादीनां श्रवणस्य प्रकल्प आचरणीयः। विविधानां ध्वनीनां संग्रहणं कर्तव्यम्। यथा – जलतरङ्गः, जलप्रपातः, नदीप्रवाहः, वायुध्वनिः, झञ्झावातः, पशुपक्षिणां कलरवम्, विभिन्नयानानां ध्वनिः इत्यादयः। अनेन माध्यमेन तेषां सङ्कल्पना-धारणा-विचारादीनां बोधः प्रबोधनीयः।
- परस्परं वार्तालापार्थं प्रेरणीयम्।
- नाटकादिषु साभिनयप्रयोगः स्यात्।
- पाठ्यविषये दृश्यशब्दकोशस्य फलकप्रारूपं निर्मेयम्। (फलके चित्रमाध्यमेन शब्दान् दर्शयेत्।)
- फलके (Chalk Board) नवीनशब्दानां लेखनम् यदि शक्यते तर्हि शब्दकोशगतशब्दानां प्रयोगः चित्रमाध्यमेन स्यात्।
- सामान्यव्यवहारे नवीनशब्दानां प्रयोगः कथं स्यात् ? इति बोधनीयम् ,तथा च विविधप्रसङ्गेषु तेषां प्रयोगोऽपि कर्तव्यः।
- शीर्षकेण विवरणेन च सहैव दृश्यात्मकविधिना कक्षायां शब्दाः प्रयोक्तव्याः।
- सारांशार्थं पादटिप्पणी (फुटनोट) सोदाहरणं लेखनीयम्।
- सारांशलेखने सहायतार्थं संवादस्य विविधोपकरणानां प्रयोगः स्यात्। यथा चित्राणि, विविधसङ्केताः, स्पष्टवस्तूनि विविधसाधनानि च।
- लिखितसामग्रय: लघु-लघु वाक्यौ: एवञ्च सरलवाक्यैः विखण्ड्य संक्षिप्य च लेखनं व्यवस्थापनीयम्।







- विद्यार्थिषु तादृशं सामर्थ्यं वर्धनीयं येन छात्राः प्रत्येकदिवसस्य क्रियाः सामान्यतयैव वार्तालापरूपेण, पत्रिकारूपेण वा टिप्पणीपुस्तिकायां लिखेयुः।
- वाक्याधारिता: अभ्यासा: पुनः-पुनः देयाः येन छात्राः शब्दप्रयोगं वाक्यप्रयोगञ्च साधुतया कर्तुं समर्थाः स्युः। एतदर्थं विविधचित्रैः, समाचारैः, समकालीनघटनाभिश्च उदाहरणानि प्रस्तोतव्यानि।
- छात्रस्तरानुगुणं तेभ्यः पाठ्यसामग्रय: संसाधनानि च दातव्यानि।
- पाठे समागतानां प्रधानशब्दानामाश्रयणं कृत्वा अनुभवान् संकेतमाध्यमेन बोधयेत्।
- वर्णसङ्केतस्य (Colour Coding) सङ्कल्पनायाश्च (Concept Map) प्रयोग: करणीय: । यथा – स्वर-व्यञ्जनबोधनाय पृथक्-पृथक् वर्णयोः प्रयोगः।
- प्रस्तुतीकरणार्थं विविधोपायानां शैलीनाञ्च प्रयोगः स्यात्। यथा दृश्यम्, श्रव्यम्, प्रायोगिकशिक्षणम् इत्यादयः।
- अनुच्छेदानां सरलीकरणार्थं तत्र सन्धिविच्छेदादिकं कृत्वा सरलता विधेया।
- पाठ्यसामग्रय: अधिकाः आकर्षिकाः स्युः। एतदर्थं विविधविचारैः, नूतनशब्दानां प्रयोगैः, काष्ठपुत्तलिकाप्रयोगैः, वास्तविकजीवनानुभवैः, कथाप्रस्तुतीकरणद्वारा, प्राकृतवस्तुभिः पूरणसामग्रीभिश्च पाठ्यसामग्रय: युक्ताः भवन्तु।
- सम्यग् अवगमनाय आवश्यकमस्ति यत् विषयसम्बन्धिपृष्ठभूमिविषये सूचना प्रदेया।
- कवितानाम् अध्यापनं गायनं कृत्वा अभिनय: करणीय:।
- विविधवर्गार्थम् पाठ्यांशात् आदर्शप्रश्नाः भवेयुः। यथा- परिचयभागतः, मूल्याङ्कनतः इत्यादयः।
- पाठ्यवस्तुनः सम्यग्बोधनाय द्वयोः छात्रयोः समूहनिर्माणं कृत्वा प्रस्तुतीकरणं स्यात्।
- कठिनशब्दानाम् अवगमनाय सकाशे एव तेषाम् अर्थः पर्यायवाचिशब्दो वा लिखेयुः।
 आवश्यकं स्यात् चेत् सारांशस्यापि रेखाङ्कनं करणीयम्।



Englis

اردوزیان کے آموزشی ماحصل ثانوی سطح کے لیے

(Learning outcomes of Urdu Language for Secondary Stage)

تعارف

زبان ترسیل کا ایک اہم ذرایعہ ہے۔ اس کے ذریع ہم ایک دوسرے کے خیالات، جذبات اور احساسات سے بھی واقف ہوتے ہیں۔ اس لیے زبان کی چاروں مہارتیں سنا، یولنا، پڑ ھنا اور لکھنا ایک دوسرے سے باہم مر بوط ہیں۔ بچے ہر چیز کو اپنے نقطہ نظر سے دیکھتے اور سنتے ہیں اور اپنی نظر اور سجھ کے مطابق یو لتے اور لکھتے ہیں۔ یہ نقطہ نظر ماحول اور سان کے اندر ای بنتا ہے۔ چنانچہ ماحول اور سان میں بن رہی بچے کی سجھ کو پر وان چڑ ھانے نے لیے زبان کو آزادر کھنے کی کوشش ہونی چا ہیے۔ مگر اس کے برغلس یہ ہور ہا ہے کہ جب بچے اسکول آتے ہیں تو گھر کی زبان اور اسکول کی زبان کے در میان ایک سن مکن شروع ہوجاتی ہے جس سے طلبا خانو کی سطح پڑھی دوچار ہوتے ہیں۔ ان کے پاس بہت سے سوالات ہوتے ہیں جن کا جواب وہ اپنے ماحول اور سان میں ڈھونڈ تے ہیں۔ اگر ان سوالوں کے جواب آتھیں اپنی زبان میں دینے کے مواقع

سینڈری سطح پر طلبا کی زبان نحور وفکر کرنے کی ایک ایس ایسی بنیاد بن چک ہوتی ہے جہاں زبان کے دائر کو بڑھانے اور نحور وفکر کی اہلیت کے ضروری دسائل مہیا کرانے کی ضرورت ہے۔ اس سطح پر طلبا نہ صرف زبان کے حسن، جمالیاتی احساس، کہانی اور اخبار پڑھنے کی سجھ پلفظوں کے مختلف مفاہیم اور لطافتوں کے درمیان فرق کرنا سیکھ جاتے میں بلکہ دوادب کی مختلف اصاف اور اظہار کے مختلف انداز سے بھی واقف ہوجاتے ہیں۔ اس سطح پر طلبا کے مطالبے میں دنیا جہان کی خبریں، بھیل فلم اور دسری کلاؤں (فنون) کے ساتھ ساتھ اخبار، میگزین، رسالے اور مختلف قسم کی کتابیں، بھی داخل ہو چکی ہوتی ہیں۔

اردوکواد بی ، تہذیبی اورروز مرہ زبان کی شکل میں اس طرح پروان چڑھانے کی ضرورت ہے کہ سیکنڈر کی سطح تک پینچتے سینچتے میطلبا کی پیچان ، خوداعتاد کی اور مباحثہ کی زبان بن سکے۔اس کے علاوہ یہ کوشش بھی ہو کہ طلبا زبانی اظہار کے ساتھ ساتھ بہ تدریخ تحریری اظہار پربھی عبور حاصل کر سکیں۔

آن دنیا میں تقریباً ساٹھ فی صدلوگ ایک سے زیادہ زبانیں بولتے اور جانتے ہیں۔ ذولسانیت اور کشرلسانیت ہمارے معاشروں کی خاصیت ہے جواردو کے حوالے سے بھی خاصی معروف ہے۔ ہمیں یہ بھی یا درکھنا چا ہے کہ ہم صرف دوسروں سے بات کرنے کے لیے بلکہ اپنے آپ سے بھی بات کرنے کے لیے زبان کا استعال کرتے ہیں۔ اصل میں یہ زبان کا سب سے اہم کام ہے۔ ہرانسان مختلف مقاصد کے لیے زبان کا استعال کرتا ہے یہاں تک کہ مختلف صلاحیت کے حال طلبا ایک دوسرے سے رابطہ بنانے میں زبان کا استعال کرتا ہے یہاں تک کہ مختلف صلاحیت کے

اردوایک مخلوط زبان ہے۔ یہ ہندوستان کی جدید زبانوں میں سے ایک ہے اور پورے ملک میں سہ لسانی فارمولے کے تحت مادری، ثانوی اور تیسری زبان کی حیثیت سے پڑھائی جاتی ہے۔

زبان کی آموزش چوں کہ ایک مسلس عمل ہے اس لیے ثانوی سطح پر آموزشی ماحصل کا جائزہ لیتے وقت ابتدائی اور اعلا ابتدائی سطحوں کے آموزشی ماحصل کو بھی سامنے رکھنا ہوگا۔ زبان کی جملہ مہارتوں کو مختلف مراحل میں تقتیم کر ک آموزشی ماحصل کی توقع عرث ہے۔مواد (Content) کے اعتبار ہے آموزش الگ الگ ہو سکتی ہے۔ ثانوی سطح تک جب تک زبان کا شعور بہ تد رنئ پختہ نہ ہو صحیح آموزشی ماحصل برآمد کر مامشکل ہے۔لہذا ابتدائی اطحوں پر زبان سیکھنے کے جو مقاصد اور تقاضے میں ثانو کی سطح پڑھی ان کا اعادہ ضروری ہے۔ آ تھویں جماعت کے طلبا سے توقع کی جاتی ہے کہ وہ اردوزبان کے عملی پہلوؤں سے واقف ہو گئے ہوں گ اوراس کے موثر اظہار پرقدرت حاصل کر لی ہوگی ۔ پڑھی اور سنی ہوئی باتوں کوزبانی اور تحریری طور پر اظہار کی صلاحیت بھی ان میں پیدا ہوگئی ہوگی ۔ ثانوی جماعتوں میں ان سے توقع کی جاتی ہے کہ وہ نثر نظم کے ادبی شہ پاروں کے ذریعے انسانی ذہن کی گہرائی و گیرائی تفہیم اور تحسین کے شعور سے واقفیت حاصل کر لیس گے ۔ زبان کے بیچیدہ مفاہیم کو بچھنے اور اس ک موثر استعمال کے لیے حسب ضرورت قواعد کی بار کمیوں سے بھی واقف ہوں گے۔ زبان کے تقریر کی تحریری الفا اور لسانی پہلوڈں پر خاطر خواہ قوجہ دیں گے اور زبان کی ساخت کو بچھتے ہوئے مناسب اسلوب اختیار کریں گے۔ ذین الفا ظاور علم و ادب سے لطف اندوزی کے لیے آزاد انہ طور پر پڑ ھنے کی استعداد میں اضافہ، ادب کی مخلف اصاف سے واقفیت، زبان و ادب کو تر پر کا فر دوغ اس سطح پر اس خواں تھی ہوئے میں اس اور اس کے در این کے نظر ہوں تھی ہوں ہے۔ زبان کے تعریر کی اور لسانی

اس سطح پر زبان کے دائر کو مزید وسیع کرنے کی ضرورت ہے تا کہ طلبا میں زبان کے مختلف پہلوؤل کا شعور پیدا ہو سکے اور اس کے موثر استعال کے تیک وہ حساس ہو سکیس۔ ثانوی سطح تک آتے آتے طلبا کا شعور پختہ ہو چکا ہوتا ہے۔ سنے ، بو لنے ، پڑھنے اور لکھنے کی مہارتوں نے فروغ کے ساتھ ساتھ ان میں تنقیدی شعور بھی پیدا ہونے لگتا ہے۔ اب وہ زبان اور سماح کے رشتہ کو تھی بخوبی سمجھنے اور اس کے بارے میں مختلف زاویوں سے سوچتے ہیں۔ ان کے سامنے زبان کو پر کھنے اور استعال کرنے کی ایک وسیع دنیا ہے جواضی منہ صرف پرامن ما حول کے لیے آمادہ کرتی ہے بلکہ زندگی کو پر لطف بنانے اور جمالیاتی شعور کو بیدار کرنے کی بھی دعوت ویتی ہے۔ زندگی کے مختلف مراحل اور سرگر میوں کے لیے ان کے ان کے سامنے زبان کی ایک طلق اور آزاد فضا موجود ہے جوانی ایک پہتر شہری اور انسان بنانے میں یقیناً مددگار ہوگی۔

نصابی توقعات (Curricular Expectation)

- روانی کے ساتھ بے جھچھک بولنا
- بلندخوانی اور خاموش مطالع کی عادت کوفر وغ دینا
- دوسروں کی باتوں کوغور اور صبر وقتل سے تن کر سمجھنا
- مختلف قشم کی گفتگو،مباحثة اورتقریر وغیر دکون کرمطلب شمجهنا
 - بولنے والے کی بات کو تقیدی نقطہ نظر سے سنتا اور سمجھنا
- سیاق وسباق کے مطابق الفاظ کے مختلف مفہوم اور مطالب کے فرق کو سمجھنا
 - سبق میں بیان کردہ حقائق اور خیالات کو سمجھنا
 - تسى عبارت، كهانى يانظم كاعنوان تجويز كرنا
 - نامکمل کہانی کوشمل کرنا
 - موضوع سے متعلق مضبوط اور صحیح جملے بولنا
 - کسی موضوع پر آزاداندا ظهارِ خیال کی صلاحیت پیدا کرنا
 - مرکزی خیال اور طرز تحریر کی خوبیاں بیان کرنا
 - اسباق مے تعلق اپنی رائے دینا اور اسلوب بیان کی خصوصیات کو سمجھنا





- معیاری املاکی صحت کا شعور پیدا کرنا
 - رموزِاوقاف کاصحیح استعال کرنا
- موقع محل کی مناسبت سے زبان کا استعال کرنا
- مشاہد سے کا بیان اور اس کے بارے میں اپنی رائے کا اظہار کرنا
 - نظم ونثر کے اقتباسات کی تشریح کرنا
- موضوع کے اعتبار سے خیالات کوتر تیب دینااور پیرا گراف میں تقسیم کر کے لکھنا
 - سبق كاخلاصه لكهنا
 - جماعت کے معیار کے مطابق دیے گئے موضوع پر بیانیہ یا خیالی مضامین لکھنا
 - مختلف ذ رائع سے ضروری موادجمع کر کے سی موضوع پر مضمون لکھنا
- کسی دیے گئے موضوع (کہی ہوئی بات) پرنوٹ لکھنااور اس کی مخالفت یا موافقت کا جواز فراہم کرنا
 - اینے تجربات کوآ زادانہ طور پرلکھنا
- مجلسی آداب کے مطابق گفتگو کرنا، خوش آمدید کہنا ہمریف کرنا، شکر بیاد اکرنا، مبارک باددینا، یادد بانی کراناوغیرہ
 - فهرستِ مضامين يااشار بيدد مكيه كرمطلوبه مواد تلاش كرنا
 - فیچر، رپورٹنگ، درخواست، دعوت نام شکر یے کا خط، دعوت نامے، مبارک با دکا خط، معلوماتی اور کار وباری خطلکھنااور مختلف فارموں کو پُر کرناوغیر ہ۔
 - پڑھی ہوئی تحریرکواپنے لفظوں میں بیان کرنا۔
 - حوالے کی کتابوں اورلغت کا استعمال کرنا





نویں جماعت (اردو)		
آموزشی ما ^{حص} ل	مجوزه ندرييعمل	
(Learning Outcomes)	(Suggested Pedagogical Processes)	
آموزگار—	طلبا کوانفرادی اور مجموعی طور پر حوصلہ افزائی کرتے ہوئے مواقع دیے جائیں	
 جماعت میں کہی جارہی بات چیت کوصبر فخل سے سنتے ہیں ۔ کہانی اورنظم 	 جماعت میں بولنے اور اسکول میں مباحثے کی سرگرمیاں کرائی جائیں 	
وغير ہ کو مجھ کرا پنا خیال پیش کرتے ہیں۔	جیسےاسکول کی نمائش ،سالانہ جلسے کی تقریبات ،مقابلہ جاتی بحث ومباحثہ	
 پڑھی ہوئی تحریریاسنی ہوئی گفتگو پر بے جھجھک اظہار کرتے ہیں۔ساج اور 	اورنظم خوانی وغیرہ۔	
ماحول سے متعلق مسلوں کو مجھ کراپنی رائے دیتے ہیں۔ ماجول سے متعلق مسلوں کو مجھ کراپنی رائے دیتے ہیں۔	 اردوزبان سے متعلق فلم اور ڈرامے وغیرہ کودکھایا جائے اوران پر مباحثہ 	
 طلبا کسی کہی یاسنی ہوئی کہانی یا کسی نظم یا غزل کے شعر کو سن کراس کے متعلق 	كراياجائے۔	
موثرانداز میں اپنی رائے دیتے ہیں۔ الاہ ت	 مختلف سمعی بصری دسائل جیسے ریڈیو، ٹی وی پاشپ ریکارڈ کی مدد سے طلبا کو 	
 طلبامختلف موضوعات پر گفتگوکرتے ہیں جیسے فٹ بال، کرکٹ اور ہا کی کے 	اعلانات،انٹرویو،موسم کی رپورٹ اوراشتہارات دغیرہ کے مواقع مہیا کہ یہ بہ ب	
کھیلوں پاکسی فلم، ڈرامے سے متعلق۔ ملاحہ یذ نظر برخیہ مضرب کے مدید مدیکہ مدید مدیکہ مدید مدیکہ مذ	کرائے جائیں۔ سیافتنہ پر سمبر نہ سراعن کے قدر نہ م	
 طلبا کہانی نظم ، سوائح اور مضمون پڑھ کر سوالات پو چھتے ہیں اوران کواپنی 	 زبان کے مختلف رجسٹر کو سمجھانے کے لیے گفتگو کے مواقع فراہم کیے رئیں بین کھا یہ سیتھ بنہ مطالب ہیں جب کہ بین مدینہ میں گھا۔ 	
روزمرہ زندگی سے مربوط کرتے ہیں۔جیسے کہانی، جج اکبر، کہانی نذیر احمد ک کاذیکے دیم میں کچوں کی باز پر خون ملت شانا جریفے	جائیں مثلاکھیل،موسیقی وغیرہ پے طلباان رجیٹر کوسراہیں اورروز مرہ زندگی مدینہ پر بند نہ بیتہ تابا ہے نہ سے این کہ جہ مایفن ڈیک س	
کی کہانی کچھ میری ادر کچھان کی زبانی سوان خانفار میشن ٹکنا لوجی وغیرہ۔ • طلبانظم کے مرکزی خیال اور کہانی کے کرداروں یا مضامین میں پیش کی گئیں	میں ان کا بہ خوبی استعال کرنے کے لیےان کی حوصلہ افزائی کی جائے۔ • طلبا کومتن پر مبنی سوالات پو چھنے کے مواقع دینا تا کہ وہ انھیں اپنی اصل	
عبا م تے مرسر کی خیال اور نہائی کے مرداروں یا مصابین یں پیل کی یں معلومات سے متعلق خود اعتمادی کے ساتھا پنے خیالات اور اپنے تنقیدی معلومات سے متعلق خود اعتمادی کے ساتھا پنے خیالات اور اپنے تنقیدی معلومات سے متعلق خود اعتمادی کے ساتھا پنے خیالات اور اپنے تنقیدی معلومات میں معلومات م	• مسلما کو کن چربی سوالات پوچھے نے موال دینا کا کہ دوا ہیں اچی اس زندگی سے جوڑ سکیں جیسے انشا ئیہ ،کہانی نظم ،صغمون اور سواخ۔	
نقطہ نظر کا اظہار کرتے ہیں۔ نقطہ نظر کا اظہار کرتے ہیں۔	 اینے خیالات اور نقطۂ نظر کوبھی کمرۂ جماعت میں پڑھنے کے دوران اور 	
• طلبا بحث ومباحثہ ،کوئز اور غزل ونظم خوانی یا مختصر کہانی کی سرگر میوں میں	ے ، بچ شیاط کے ارد علظہ '' (و ک ' رہ ، یک سے میں پر سے وردوں ارد بے جھجک بتانے کے لیے طلبا کی حوصلہا فزائی کی جائے۔	
تقیدی زادیۂ نظاہ کو پیش کرتے ہیں اوران پر تحریری اظہار بھی کرتے ہیں۔	 طلبا میں تقیدی زاویۂ نگاہ کو فروغ دینے کے لیے مختلف سرگرمیاں 	
 طلباروز مرہ زندگ سے متعلق سرگرمیوں کو بے باک سے پیش کرتے 	کال کال میں کرائی جا کیں مثلاً بحث ومباحثہ وغیرہ۔ کلاس روم میں کرائی جا کیں مثلاً بحث ومباحثہ وغیرہ۔	
ہیں۔شہریاورد یہاتی زندگی کے فرق کومحسوس کرتے ہیں اوران سے متعلق	 ایساما حول مہیا کرایا جائے جہاں طلبا تقریر ، مباحثہ اور سوالات بھی کر سکیں 	
سوالات کرتے ہیں اور جینے کے لیے کام کی اہمیت کو سمجھتے ہوئے ان پر	اوران سے متعلق نوٹس بھی تیار کر سکیں۔	
زبانی اور تحریری اظهارِ خیال کرتے ہیں۔ جیسے مضمون دیہات کی زندگی	 مؤتر طریقے سے کہانی، اشعار اور نظمیں پڑھنے کے لیے جماعت میں ان 	
اور جينے کا سليفہ۔	کو پوری آ زادی اور موقع فراہم کیا جائے۔جیسے مشاعرہ، بیت بازی،	
 سبھی طلبا مباحثہ اور تقریر میں حصہ لیتے ہیں اور سوالات بھی پوچھتے ہیں۔ 	ادا کاری میں حصہ لینااور مائک پر بولناوغیرہ۔	
 طلبا غزل اورنظم کے اشعار کوموٹر ڈھنگ سے ادا کرتے ہیں اور پڑھتے 		
وقت روانی ک ^چ ن ،لب ولہجہاور تلفظ کا بھی خیال رکھتے ہیں۔		



English





	دسویں جماعت (اردو)		
	آ موزش ما ^{حص} ل		
	(Learning Outcomes)	(Suggested Pedagogical Processes)	
	آموزگار —	طلبا کوانفرادی اورمجموعی طور پر حوصلہا فزائی کرتے ہوئے مواقع دیے جائیں	
	 پڑھتے اور بولتے وقت جملے کی صحیح ادا ئیگی کرتے ہیں۔ 	 مختلف ادیوں اور شاعروں پر تیار کیے گئے کیسٹ کو بہ غور سننے سنانے اور 	
	•	ان پرگفتگوکرنے کے مواقع فراہم کرائے جائیں۔	
		 اشعار لکھنے، یاد کرنے اوراپنی تحریر یا گفتگو میں برمحل ان کا استعال کرنے 	
-	• رموز اوقاف(Punctuation) کے صحیح استعال کو پہچانتے ہیں۔	میں ان کی حوصلہافزائی کی جائے۔	
	چىسى پېر	 اردوزبان کے ارتقامیہ متعلق پر وجبکٹ تیار کرایا جائے۔ 	
		 نصاب میں شامل اسباق کے ذریع جمالیاتی ذوق کے فروغ کے لیے 	
	ع لائی حیات، آئے، قضالے چلی، چلے مدینہ بن یہ قسم صحبہ میں بند بن قریب	مختلف سرگرمیاں کرائی جائیں۔	
	ع '' آجائیں گے-بیٹا،سوجاؤ-وہ صبح سورے آجائیں گے' بیر صحیہ جہا کہ س		
4	 پڑھنے اور لکھنے کے دوران رموز اوقاف کا صحیح استعمال کرتے ہیں۔ جیسے 	سرگرمیاں کرائی جائیں۔	
		 گروپ ورک کے ذریعے نصاب میں شامل شاعروں اور ادیبوں کی مین پر میں میں میں کی میں کدیں 	
	روکومت، جانے دو۔ • پڑھنے اور لکھنے کے دوران اضافت کا صحیح استعال کرتے ہیں۔ جیسے۔	زندگی پبنی چارٹس اور پہفلٹ تیار کرائے جائیں۔ • مشہور ومعروف ادبی شخصیتوں کا طلبا سے تعارف کرانا اوران سے بات	
	پڑھے اور بھے حدوران اصافت کا کا استعمال کرتے ہیں۔ بینے۔ ع بوئے گل، نالہ دل، دور چراغ محفل۔		
	 محاوروں اور کہادتوں کا داختے فرق بیچھتے ہیں اور انھیں اپنی گفتگو میں استعال 	پیٹ سے وال مراج کرنا۔ • جماعت اور جلسوں میں گفتگو، مباحثہ اور تقریر وغیرہ شرکت کرنے کے	
	ک کورود کا دور کا دور کا در میں	ے بیا سے اور بلوں یک سود باعثہ اور کر یو یرہ کر سے دیے سے لیے طلبا کی حوصلہا فزائی کی جائے۔	
	• گفتگواور <i>تریر</i> میں اپنی تخلیقی صلاحیت کا ستعال کرتے ہیں۔	 ٹی وی اور ریڈیو پر ہونے والے مباحث اور تقریر کو سننے اور شبخصے کا ماحول 	
	وی محتلف اد بی اصاف کو پہچانتے ہیں جیسے غزل، نظم، مثنوی، گیت، قطعہ اور	فراہم کیا جائے۔	
	رباعي ونجيره _	 درسی/غیر درسی کتب ،اخبار، رسالے وغیرہ پڑھنے کے لیے بلند خوانی اور 	
	 نثری اور شعری اصناف کے مختلف اجزا کی وضاحت کرتے ہیں۔ جیسے 	خاموش مطالعے کی عادت کوفر وغ دینے کی حوصلہ افزائی کی جائے۔	
	ردیف، قافیہ، پلاٹ، کرداراور مکالمہو غیرہ۔	 ادب کی مختلف اصناف کو شیخھنے کا ماحول فراہم کیا جائے اور ان میں پوشیدہ 	
1	 کسی نٹری/شعری صنف کی خوبیوں کی نثان دہی کرتے ہیں ۔ جیسے قطعہ/ 	مفاہیم کو سجھنے اور ان کے حسن سے آگاہ ہونے کے لیے طلبا کی مسلسل	
	رباعی،نثری نظم/آ زادظم،صفمون،انشائیدوغیرہ۔	حوصلہافزائی کی جائے۔	
		 سماجی، سیاسی اور تہذیبی موضوعات پر گفتگو کرنے اور بحث ومباحثہ میں 	
		شرکت کرنے کاموقع اور ماحول فراہم کیا جائے۔	



English

M

کلاس روم میں نصاب ہرایک کے لیے ہے۔ اس کا مطلب سے ہے کہ تمام طالب علم کلاس روم میں فعال طور پر حصہ لے سکتے ہیں۔ وہاں پچھا یسے طالب علم ہو سکتے ہیں جنھیں زبان ، بھری مقامی (visual-spatial) یا مخلوط پر وسینگ سے متعلق سکھنے میں مشکلات ہو سکتے ہیں۔ انھیں نصاب میں اضافی تد ریس کی مدداور پچھ موافقت کی ضرورت ہو سکتی ہیں۔ خصوصی ضرورتوں والے بچوں کی مخصوص ضروریات پر غور کر کے اسا تذہ کے لیے پچھ مجود زہ تد ریسی طریقۂ کار ذیل میں دیے جارہے ہیں۔

- ♦ خطوطنویی، درخواست وغیرہ کا فارمیٹ کا زبانی تعارف کرایا جاسکتا ہے۔
- طلبا کی مثالی بلندخوانی کے لیے حوصلہ افزائی کرنی چاہیے۔استاد کی مدد سے کلاس روم میں زیادہ سے زیادہ تعامل سے بات چیت رگفتگو کی مہمارت میں بہتری آئے گی۔
 - نئےالفاظ کو ہریل میں معنی کے ساتھ کھاجا ناچا ہیے۔
 - روزانہ کی سرگرمیوں کی مدد سے زبانی مشق کرائی جائے۔





- پیش کش کے مختلف اندازاور طریقے (حسی، حرکی شمعی، بصری وغیرہ)استعال کرائے جائیں۔ پیچید گی کم کرنے کے لیےا قاتباس کوآسان کریں۔





- بہتر سمجھ کے لیے نصورات سے متعلق بیک گراؤنڈ کی معلومات فراہم کروائی جائیں۔
- قرأت کے دوران نظم کی اداکاری کریں اور مختلف حرکات وسکنات کے ساتھا اس کی بلندخوانی کریں۔
 - سبق کے مختلف حصول جیسے تعارف ، انداز ہ قدروغیرہ کے لیے سوالات بنوائے جائیں۔
- پڑھنے میں روانی کوفر وغ دینے کے لیے دو بچوں کو ساتھ ساتھ پڑھنے (جوڑیوں میں پڑھنا) کے لیے کہا جائے۔
 - مشکل لفظوں کے معنی اور متر ادف ککھوائے جا کیں۔معنی اور متر ادف لفظوں کو ہریکٹ میں دیا جائے۔وضاحت طلب جُرّ داور دوسر لےفظوں کونمایاں کیا جائے۔

آموزش ماحصل کے استعال کے لیے مشورے:

درس و تدریس کے دوران اسا تذہ اور بچوں کو آموزش میں مدد کرنے اور آسانیاں فراہم کرنے کے لیے نویں اور دسویں جماعتوں کے لیے نصابی تو قعات ، تد ر لیی مراحل اور آموزشی ماحصل تیار کیے گئے ہیں۔ درس و تد ر لیس کے دوران انھیں استعال کرنے کے لیے ذیل میں چند مشورے دیے گئے ہیں۔

- پہلے کالم میں قومی درسیات کا خاکہ 2005 کی بنیاد پر بنائے گئے نصاب کے پیشِ نظرار دوزبان کی تد رایس کے مقاصد کو 'نصابی توقعات کے تحت درج کیا گیا ہے۔
- ان نصابی توقعات کوطلب تبھی حاصل کر سکتے ہیں جب آموزش کے طریقے اور جماعت/ اسکول کے ماحول میں مطابقت ہو۔
 دوسر کالم میں اسی آموزش طریقے اور ماحول کو پیش کیا گیا ہے۔
 - ہ آموز ثنی ماحصل لکھا گیا ہے۔ آموز ثنی ماحصل طلبا کی سیجنے کی سرگر میوں کودھیان میں رکھ کردیے گئے ہیں۔
- بیآ موزشی ماحسل درس وند رئیس کے دوران Assessment میں بھی آپ کی مدد کریں گے۔ کیوں کہ درس وند رئیس کے دوران فیڈ بیک بھی ملتا ہے۔
 - آموزشی ماحسل کواچی طرح سمجھنے کے لیے درسیاتی خاکہ اور نصاب کوبھی اچی طرح سمجھنا چاہیے۔
- آموزشی ماحسل بچوں کی قابلیت ،مہارت ،تصوراوران کی ذاتی اور معاشرتی اقدار سے تعلق رکھتے ہیں۔آپ اندازہ کریں گے کہ بچوں کی عمراور درج میں تبدیلی کے ساتھ آموزشی ماحسل بھی تبدیل ہو گئے ہیں۔
- شمولیتی کلاس کونظر میں رکھتے ہوئے نصابی تو قعات، سیکھنے کے طریقے اور ماحول، نیز آموز شی ماحسل میں سبھی طرح کے بچوں کو اہمیت دی گئی ہے۔
- درس و تدرلیس کی ابتدا بچوں کے سابقہ تجربات اور ماحول پر منحصر ہونی چاہیے۔للہذا بچوں کواپنی زبان میں بات کرنے کے مواقع دیئے جائیں۔





LEARNING OUTCOMES IN SCIENCE SECONDARY STAGE

Introduction

Science is the outcome of human endeavour to build conceptual models to understand the world. It is a dynamic, expanding body of knowledge, covering ever new domains of experience. The scientific knowledge is generated through several interconnected processes such as observation, looking for regularities and patterns, making hypotheses, devising qualitative or mathematical models, deducing their consequences, verification or falsification of theories through observations and controlled experiments and thus arriving at the principles, theories and laws governing the physical world. Broadly speaking, these are the steps of scientific method but there is no strict order in these various steps. Sometimes, a theory may suggest a new experiment; at other times an experiment may suggest a new theoretical model. However, for a scientific theory to be acceptable, it must be verified by relevant observations and/or experiments

Science is being taken as one of the core subjects in the secondary school curriculum. At this stage, the concepts which are beyond the direct experiences are also introduced. The abilities like abstraction and quantitative reasoning begin to occupy a more central place than in elementary classes. While science is still an integrated subject at secondary stage, the disciplines of physics, chemistry and biology begin to emerge. The child should be exposed to experiences as well as modes of reasoning that are typical of these subjects while continuing to be encouraged to look at things across disciplinary boundaries. The process by which factual knowledge can be acquired is as important as the scientific facts themselves. Hence, the pedagogy must be a judicious mix of approaches laying emphasis on process of science rather than outcome only. However, integration and continuity with the upper primary stage should be reflected while dealing with the concepts at secondary stage. At this stage students should be encouraged to work with hands and tools to design more advanced technological models than at the upper primary stage. They should get opportunities for discussing/ analyzing issues concerning the environment and health, including reproductive and sexual health.

Pedagogical process in science should facilitate learners to get engaged with various scientific processes such as observing, questioning, planning investigations, hypothesising, collecting, analysing and interpreting data, constructing and communicating explanations with evidences, justifying explanations, thinking critically to consider and evaluate alternative explanation, etc. A wide range of strategies and their imaginative combinations such as activities, experiments, projects, field visit, survey, problem solving, group discussion, debate, role play, etc. can comprise pedagogical processes. Teacher may craft an apt learning environment offering space for individual learner to learn at her/his own pace and style; including children with special educational needs. Assessment as, for and of learning should be an integral part of learning process.

In a progressive society, science can play a truly liberating role helping people out of the vicious circle of poverty, ignorance and superstition. The learner at this stage should be encouraged to reflect on the societal issues so that science learning becomes meaningful in social context. Therefore participation in various curricular activities including projects that are connected with local issues and problem solving approach using science and technology must be regarded equally important.

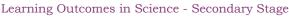
To meet curricular expectations at secondary stage, the curriculum is largely organized around the seven themes – Food; Materials; The world of the living; How things work; Moving things, people and ideas; Natural phenomena and Natural resources. These themes are potentially cross-disciplinary in nature and are being used from class VI to Class X.

Curricular Expectations

At this stage learners are expected to

- develop understanding of concepts, principles, theories and laws governing the physical world; consistent with the stage of cognitive development
- develop ability to acquire and use the methods and processes of science, such as observing, questioning, planning investigations, hypothesising, collecting, analysing and interpreting data, communicating explanations with evidences, justifying explanations, thinking critically to consider and evaluate alternative explanation, etc.
- conduct experiments, also involving quantitative measurements
- appreciate how concepts of science evolve with time giving importance to its historical prospective
- develop scientific temper (objectivity, critical thinking, freedom from fear and prejudice, etc.)
- nurture natural curiosity, aesthetic sense and creativity
- imbibe the values of honesty, integrity, cooperation, concern for life and preservation of environment
- develop respect for human dignity and rights, equity and equality







Class IX (Science)

Suggested Pedagogical Processes	Learning Outcomes
The learners maybe provided with	The learner –
opportunities individually/in groups and encouraged to -	
 observe, group/ classify materials, such as mixtures, based on their properties, 	
viz. solubility, passage of light, etc. by performing various activities. Based on the observations, a discussion may be facilitated to help arrive at the appropriate conclusions. Students with	organisms/ phenomena/ processes, based on properties/ characteristics, such as prokaryote and eukaryote, plant cell and animal cell, diffusion and osmosis, simple and complex tissues, distance and
 visual impairment or low vision may be motivated to observe solubility of the materials by touching. design and carry out activities, for 	 displacement, speed and velocity, balanced and unbalanced forces, element, compound and mixture, solution, suspension and colloid, isobars and isotopes, etc. classifies materials/ objects/ organisms/
example, "Tug of war" to understand balanced and unbalanced forces. They	phenomena/ processes, based on, properties/ characteristics, such as
 may be encouraged to experiment by applying forces (equal and unequal) on an object in same and opposite direction, followed by peer group discussion to generalise. study the daily life experience, such as 	classification of plants, animals under various hierarchical sub-groups, natural resources, classification of matter based on their states (solid/liquid/gas) and composition (element/ compound/mixture), etc.
the cause behind cooling of water in earthen pots. They may be encouraged to measure and compare the temperatures of water both in earthen pot and metal containers, thereby helping them to relate process of evaporation with cooling effect. Students with visual impairment or low vision may be encouraged to feel the difference in temperature by	 plans and conducts investigations/ experiments to arrive at and verify the facts/ principles/ phenomena or to seek answers to queries on their own, such as How does speed of an object change? How objects float/ sink when placed on surface of liquid? Is there any change in mass when chemical reaction takes place? What is the effect of heat
 touching the surfaces of the containers conduct survey to understand the process of spread of diseases. They may be encouraged to visit hospitals/ dispensaries, collect data from doctors and nurses about various diseases. They can prepare a report on spread, causes, prevention and cure of diseases. They may share their findings with the 	 on state of substances? What is the effect of compression on different states of matter? Where are stomata present in different types of leaves? Where are growing tissues present in plants? relates processes and phenomena with causes/ effects, such as symptoms with diseases/ causal agents, tissues
 community through role plays/ skits and also campaign for prevention. discuss their observations/ ideas/ learning through flow charts/ concept maps/ graphs. 	with their functions, production with use of fertilizers, process of evaporation with cooling effect, various processes of separation with the physical and chemical properties of the substances, production of sound with vibrations of source, etc.





- gather data for calculating different physical quantities, such as distance, displacement, velocity, which can be shared and discussed in groups/with peers. Rubrics can be used to assess the conversion of units and reporting results.
- collect and analyse wide variety of graphs from newspapers, magazines or internet. They may be encouraged to draw, analyse and interpret the graphs (for example, distance-time, speed-time or acceleration-time graphs of motion of a vehicle on straight road)
- write formulae of simple compounds, chemical equations, etc. using play way methods such as a game of cards.
- select and use appropriate devices for measuring physical quantities. They may be encouraged to find the minimum and maximum value that can be measured by an instrument and note down the readings correctly.
- collect information from books, e-books, magazines, internet, etc. to appreciate the efforts of scientists made over the time, for example various models of atoms, discovery of microscope and showcase it in the form of a project/ role play.
- observe various technological devices/ innovative exhibits such as waste management kits, water filtration system, using low-cost/ no-cost ecofriendly materials, develop them and showcase it in science exhibitions/ clubs/ parent-teacher meets.
- share/ discuss their beliefs and views regarding myths/ taboos/ superstitions by initiating an open ended debate, leading to the alignment of their beliefs to the scientifically proven facts. They may also be involved in awareness campaigns in community.

- **explains processes and phenomena**, such as function of different organelles, spread of diseases and their prevention, effect of force on the state of motion of objects, action and reaction, revolution of planets and satellites, conservation laws, principle of separation of different gases from air, melting/ boiling/ freezing, how bats use ultrasound to catch prey, etc.
- calculates using the data given, such as distance, velocity, speed, frequency, work done, number of moles in a given mass of substance, concentration of solution in terms of mass by mass percentage of substances, conversion of Celsius scale to Kelvin scale and vice versa, number of neutrons in an atom from atomic number and mass number, speed of sound, kinetic and potential energies of an object, boiling points of liquids to predict the order of their separation from the mixture, etc.
- draws labelled diagrams/ flow charts/ concept map/graphs, such as biogeochemical cycles, cell organelles and tissues, human ear, distance-time and speed-time graphs, distribution of electrons in different orbits, process of distillation/ sublimation, etc.
- analyses and interprets graphs/ figures etc., such as distance-time and velocity-time graphs, computing distance/ speed/ acceleration of objects in motion, properties of components of a mixture to identify the appropriate method of separation, crop yield after application of fertilizers, etc.
- uses scientific conventions/ symbols/ equations to represent various quantities/ elements/ units, such as SI units, symbols of elements, formulae of simple compounds, chemical equations, etc.

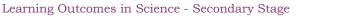


- measures physical quantities using appropriate apparatus/instruments/ devices, such as weight and mass of an object using spring balance, mass using a physical balance, time period of a simple pendulum, volume of liquid using measuring cylinder, temperature using thermometer, etc.
- applies learning to hypothetical situations, such as weight of an object at moon, weight of an object at equator and poles, life on other planets, etc.
- applies scientific concepts in daily life and solving problems, such as separation of mixtures, uses safety belts in automobiles, covers walls of large rooms with sound absorbent materials, follows intercropping and crop rotation, takes preventive measures to control disease causing agents, etc.
- derives formulae/ equations/ laws, such as mathematical expression for second law of motion, law of conservation of momentum, expression for force of gravity, equations of motion from velocity-time graphs, etc.
- **draws conclusion,** such as classification of life forms is related to evolution, deficiency of nutrients affects physiological processes in plants, matter is made up of particles, elements combine chemically in a fixed ratio to form compounds, action and reaction act on two different bodies, etc.
- **describes scientific discoveries/ inventions,** such as discovery of various atomic models, discovery of cell with invention of microscope, experiments of Lavoisier and Priestley, beliefs regarding motion, discovery of real cause for peptic ulcers, Archimedes principle, classification of living things, etc.
- **designs models using eco friendly resources,** such as 3-D model of a cell, water purification system, stethoscope, etc.



records & reports experimental data objectively and honestly. exhibits values of honesty/ objectivity/ rational thinking/ freedom from myths/superstitious beliefs while taking decisions, respect for life, etc., such as records and reports experimental data exactly, sexually transmitted diseases are not spread by casual physical contact, vaccination is important for prevention of diseases, etc. • communicates the findings and conclusions effectively, such as those of experiment/ activity/ project orally and in written form using appropriate figures/ tables/ graphs/ digital form, etc. • applies the interdependency and interrelationship in the biotic and abiotic factors of environment promote conservation to of **environment**, such as organic farming, waste management, etc.







Class X (Science)

S	uggested Pedagogical Processes		Learning Outcomes
The	learners maybe provided with	Tł	ne learner –
	rtunities individually/ in groups		
and e	ncouraged to -		
	cognize the difference between	•	differentiates materials/ objects/
	actions, such as exothermic and		organisms/ phenomena/ processes,
-	dothermic.		based on, properties/ characteristics,
	serves to understand the difference in		such as autotrophic and heterotrophic
	e temperatures in both the reactions		nutrition, biodegradable and non-
	ing laboratory thermometer.		biodegradable substances, various types
	vestigate the ways of segregation of ste materials on the basis of their		of reactions, strong and weak acids and bases, acidic, basic and neutral salts,
	gradation property. They may be		real and virtual images, etc.
	couraged to practice the segregation	•	classifies materials/ objects/
	waste before disposal at home, school		organisms/ phenomena/ processes,
	d public places.		based on, properties/ characteristics,
	plore the relationship between two		such as metals and non-metals on the
-	ysical quantities, such as between		basis of their physical and chemical
-	tential difference across a conductor		properties, acids and bases on the basis
an	d the current through it. Design,		of their chemical properties, etc.
	nduct and share the findings of an	•	plans and conducts investigations/
	tivity		experiments to arrive at and verify
	d out 'why' and 'how' of processes/		the facts, principles, phenomena
	enomena, such as transportation		or to seek answers to queries on
	plants and animals, extraction of etals from ores, with the help of		their own, such as investigates conditions necessary for rusting, tests
	tivities/ experiments/demonstration.		the conductivity of various solutions,
	e learners may be encouraged to		compares the foaming capacity of
	scuss, relate, conclude and explain to		different types of soap samples, verifies
	pcess/phenomena to their peers.		laws of reflection and refraction of light,
• ob	serve diagrams, such as of digestive		Ohm's law, Do variegated leaves perform
tra	ict, and names given to various parts.		photosynthesis? Which gas is evolved
Th	e learners may be motivated to make		during fermentation? Why plants shoot
-	ster of digestive tract for displaying		moves towards light?
	school. They may also be provided	•	relates processes and phenomena with
_	portunities to use ICT tools for		causes/ effects, such as hormones with their functions, tooth decay with pH of
	awing.		their functions, tooth decay with pH of saliva, growth of plants with pH of the
	lect wide variety of graphs from		soil, survival of aquatic life with pH of
	wspapers, magazines, or internet, with view to understand the information		water, blue colour of sky with scattering
	ntained therein. The learners may		of light, deflection of compass needle due
	facilitated to draw a graph, such as		to magnetic effect of electric current, etc.
	I graph for analyzing the relationship	•	explains processes and phenomena,
	tween the potential difference across		such as nutrition in human beings and
	conductor and the current through it.		plants, transportation in plants and





- study how chemical equations are balanced using simple mathematical skills. Discussion may be conducted on the significance of balancing of chemical equations.
- get familiar with New Cartesian Sign Convention using illustrated cards and may be given ample opportunities to apply the sign convention in various situations of reflection by spherical mirrors.
- perform a role-play on ecosystem on a hypothetical situation, such as what will happen if all herbivores suddenly vanish from earth. This may be followed by a discussion about how the loss of biodiversity disrupts the food chain hereby adversely affecting the energy flow in an ecosystem.
- derive equations, formulae, laws, etc., for example the derivation for formula of the equivalent resistance of resistors in series (or parallel). They should be encouraged to practice the derivation till they are confident.
- study the features inherited through genes, such as attached or free earlobes. They may be encouraged to observe and compare the earlobes of their friends with the ear lobes of their parents and grandparents to arrive at the conclusion that characters or traits are inherited in off-springs from their parents.
- collect print and non-print materials by exploring library and internet about scientists and their findings to appreciate how concepts evolved with time. They may be motivated to share their findings by preparing posters and performing role play/ skits.
- collect eco-friendly/ commonly available materials to design and develop technological devices / innovative exhibits, such as electric motor, soda

plants, transportation in plants and animals, extraction of metals from ores, placement of elements in modern periodic table, displacement of metals from their salt solutions on the basis of reactivity series, working of electric motor and generator, twinkling of stars, advance sunrise and delayed sunset, formation of rainbow, etc.

draws labelled diagrams/ flow charts/ concept map/graphs, such as digestive, respiratory, circulatory, excretory and reproductive systems, electrolysis of water, electron dot structure of atoms and molecules, flow chart for extraction of metals from ores, ray diagrams, magnetic field lines, etc.

- analyses and interprets data/ graph/ figure, such as melting and boiling points of substances to differentiate between covalent and ionic compounds, pH of solutions to predict the nature of substances, V-I graphs, ray diagrams, etc.
- **calculates using the data given,** such as number of atoms in reactants and products to balance a chemical equation, resistance of a system of resistors, power of a lens, electric power, etc.
- uses scientific conventions to represent units of various quantities/ symbols/ formulae/ equations, such as balanced chemical equation by using symbols and physical states of substances, sign convention in optics, SI units, etc.
- measures physical quantities using appropriate apparatus/ instruments /devices, such as pH of substances using different indicators, electric current and potential difference using ammeter and voltmeter, etc.



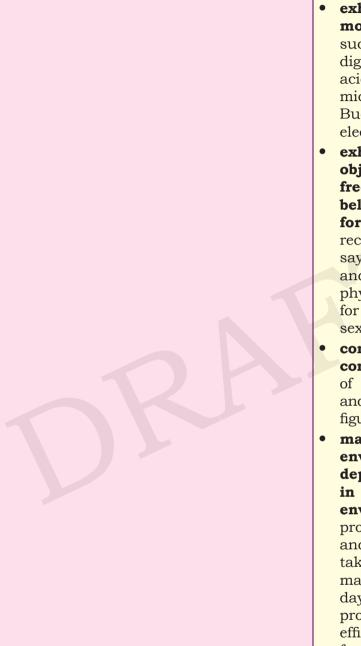


acid fire extinguisher, respiratory system. They may be motivated to display their exhibits/ models in science exhibitions, science club, classrooms, during parent-teacher meet and to respond to the queries raised during interaction.

- visit classrooms, laboratories, library, toilets, playground, etc. to identify places where wastage of electricity and water may be occurring. Discussion may be held on importance of natural resources and their conservation, leading to the conviction for adoption of good habits in their day to day life. The learners may also organize a sensitization programme on such issues.
- share their findings of the activities/ projects/ experiments, such as extraction of metals from ores, working of electric motor and generator, formation ofrainbow, etc. in oral and written forms. Report writing may be facilitated to share their findings by using appropriate technical terms/ figures/ tables/ graphs, etc. They may be encouraged to draw conclusions on the basis of their observations.

- **applies learning to hypothetical situations**, such as What happens if all herbivores removed from an ecosystem? What will happen if all non-renewable sources of energy are exhausted?
- applies scientific concepts in daily life and solving problems, such as takes precautions to prevent Sexually Transmitted Infections, uses appropriate electrical plugs (5/15A) for different electrical devices, uses vegetative propagation to develop saplings in gardening, performs exercise to keep in good health, avoids using appliances responsible for ozone layer depletion, applies concept of decomposition reaction of baking soda to make spongy cakes, etc.
- **derives** formulae/ equations/ laws, such as equivalent resistance of resistors in series and parallel, etc.
- **draws** conclusion, such as traits/ features are inherited through genes present on chromosomes, a new species originates through evolutionary processes, water is made up of hydrogen and oxygen, properties of elements vary periodically along the groups and periods in periodic table, potential difference across a metal conductor is proportional to the electric current through it, etc.
- takes initiative to know about scientific discoveries/ inventions. such Mendel's contribution as in understanding the concept of inheritance, Dobereiner for discovering triads of elements, Mendeleev for the development of the periodic table of elements, Oersted discovery that electricity and magnetism are related, discovery of relation between potential difference across a metal conductor and the electric current through it by Ohm, etc.





- exhibits creativity in designing models using eco-friendly resources, such as working model of respiratory, digestive and excretory systems, soda acid fire extinguisher, periodic table, micelles formation, diamond/ graphite/ Buckminster fullerene, human eye, electric motor and generator, etc.
- values exhibits of honesty/ objectivity/ rational thinking/ freedom from myth/ superstitious beliefs while taking decisions, respect for life, etc. such as reports and records experimental data accurately, says no to consumption of alcohol and sensitizes others about its effect on physical and mental health, motivates for organ donation, prevents pre-natal sex determination. etc.
- **communicates the findings and conclusions effectively,** such as those of experiment/ activity/ project orally and in written form using appropriate figures/ tables/ graphs/ digital form, etc.
- makes efforts to conserve environment realizing the interdependency and interrelationship in the biotic and abiotic factors of environment, such as appreciates and promotes segregation of biodegradable and non - biodegradable wastes, takes steps to promote sustainable management of resources in day to day life, advocates use of fuels which produces less pollutants, uses energy efficient electric devices, uses fossil fuels judiciously, etc.

Suggested Pedagogical Processes in an inclusive setup

The curriculum in a classroom is same for everyone. This means all students can actively participate in the classroom. There may be some students who may have learning difficulties including language, visual-spatial or mixed processing problems. They may require additional teaching support and some adaptation in the curriculum. By considering the specific requirements of children with special needs, few pedagogical processes for the teachers are suggested below:





- Use multisensory approach for integrating information from auditory, olfactory (smell), tactile as well visual sources.
- Provide learning experiences through touching objects, materials, organisms, models etc. to experience size, shape, texture, pattern and changes.
- Use raised line diagrams for explaining texts, pictures, graphs and flow charts etc.
- Use direct sensory experience for developing concepts like temperature, volume etc.
- Give opportunities to work with peers during experiments. Rotating partners for the entire class would be a good strategy.
- Allow students to record classroom presentation and lectures or the text in audio formats.
- Label the pictures within the text, whenever possible, This can be done by the students as an activity.
- Relate the projects and experiments to real life experiences.
- Encourage group task and peer assistance for project and experiment work.
- Give the project and experiment in fewer steps and sequence the steps through visual cues. Display the example of completed project/experiment in classroom or laboratory for better understanding.
- Consider alternative/less difficult activities/exercises for the students, with same or similar learning objectives.
- Write all homework assignments and laboratory procedural changes on the chalkboard.
- Give the student time to finish a step in an experiment and wait until the student indicates she/he is ready for further work.
- Topics can be taught through class projects, experiments, examples etc. Activities can be conducted through multisensory modes before explaining any theory and concept.
- Peer support can be used wherever a figure or table has to be drawn. Peer partner can draw with a carbon paper (for copying)
- Highlight and underline the key concepts.
- Provide extra time to complete an experiment and understand a concept.
- Always provide proper guidelines to arrange the task in a planned way. Make use of visual aids, graphic organiser and explain the steps of experiments and assignment repetitively till the child learns.
- Sequence map with visual cues can be provided to the students to understand the sequence.





LEARNING OUTCOMES IN MATHEMATICS AT SECONDARY STAGE

Introduction

Developing children's abilities for mathematisation is the main goal of mathematics education. The twin concerns of the mathematics curriculum are: What can mathematics education do to engage the mind of every student and developing the student's inner resources to make him/her critical and creative ?

It is at this stage that Mathematics comes to the students as an academic discipline and they begin to perceive the structure of mathematics. For this, the notions of argumentation and proof become central to curriculum. Mathematical terminology is highly stylised, self conscious and rigorous. The student appreciates how an edifice is built up, arguments constructed using propositions justified earlier, to prove a theorem, which in turn is used in proving more.

At the secondary stage, a special emphasis on experimentation and exploration may be worthwhile. Mathematics laboratories are a recent phenomenon, which hopefully will expand considerably in future. Activities in practical mathematics help students immensely in visualisation.

It is therefore, essential that at this stage the curriculum should focus on development of higher levels of learning mathematics through opportunities to explore, experiment, verify and prove conjectures that are obtained from patterns. Visualising relationships among various topics of mathematics and among other subjects is expected from the students. Thus the learning outcomes of mathematics should be seen integrated with other subjects at this stage like number related with geometry (point on a number line and real numbers), with usage in science and social science and later with problem solving skills.

Children are often assessed with paper pencil tests which include certain types of questions without proper analysis whether these questions have potential to assess child's level of understanding in a particular class. For many children learning of mathematics is limited to solving the problems given in a text book that too with the limited algorithms/procedures.

However the students should be able and competent to critically analyse various processes and to create newer algorithms.

This document lays emphasis on the learning outcomes in terms of competencies and skills that every child is expected to acquire in classes IX and X. The classroom interaction therefore, must provide opportunities to students to achieve learning outcomes in mathematics and other subject areas. This section deals with overall vision of Mathematics, expectations of the mathematics Curriculum, variety of suggested pedagogic processes along with the learning outcomes. The suggested pedagogic processes and activities are presented merely as exemplars. Users may think of more such processes in a given situation.

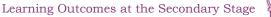
Further at the secondary stage, students begin to perceive the structure of mathematics as a discipline. They become familiar with the characteristics of mathematical communication: carefully defined terms and concepts, the use of symbols to represent them, precisely stated propositions and proofs justifying them. These aspects are developed particularly in the area of geometry. Students develop these aspects with algebra, which is important not only in the application of mathematics, but also within mathematics in providing justifications and proofs. At this stage, students integrate many concepts and skills that they have learnt into a problem solving ability.

Curricular Expectations

At this stage learners are expected to develop ability and attitude for

- mathematisation (ability to think logically, formulate and handle abstractions) rather than knowledge of procedures (formal and mechanical).
- consolidation and generalisation of the concepts learnt so far
- understanding and proving mathematical statements.
- addressing problems that come from other domains such as science and social sciences.
- integration of concepts and skills that the children have learnt into a problem solving ability.
- analysing and constructing the processes involved in mathematical reasoning.
- establishing linkages between mathematics and daily life experiences and across the curriculum.





Engiisi Bit

Class IX (Mathematics)

Suggested Pedagogical Processes	Learning Outcomes
The learners may be provided with op- portunities individually/in groups and encouraged to -	The learner –
 work with real numbers and consolidate and the concepts of numbers learnt in earlier classes. Some such opportunities could be, o to observe and discuss real numbers. 	• applies logical reasoning in classifying real numbers, proving their properties and using them in different situations.
 to recall and observe the processes involved in different mathematical concepts studied earlier and find situations in which they come across irrational numbers. For example finding the length of the diagonal of a square with side, say, 2 units or area of a circle with a given radius etc. 	• identifies/classifies polynomials among algebraic expressions and factorises them by applying appropriate algebraic identities.
o to observe properties of different types of numbers, such as the denseness of the numbers, by devising different methods based on the knowledge of numbers gained in earlier classes. One of them could be by representing them on the number line.	• relates the algebraic and graphical representations of a linear equation in one/two variables and applies the concepts to daily life situations.
 o to facilitate > in making mental estimations in different situations such as arranging numbers like 2, 2^{1/2}, 2^{3/2}, 2^{5/2}, etc. in ascending (or descending) order in a given time frame or telling between which two numbers like, √17, √23, √59, - √2, etc. lie. 	 Identifies similarities and differences among different geometrical shapes. derives proofs of mathmatical statements perticularly related to geometrical concepts, like parallel lines, triangles, quadrilaterals, circles etc. by applying axiomatic approach and solves problems using them.
 > discussion about how the polynomials are different from algebraic expressions. > discuss proofs of mathematical statements using axioms and pastulates. 	• finds areas of all types of triangles by applying appropriate formulae.

English

हिन्दी



- encourage to play the following games related to geometry.
 - o If one group says, If equals are added to equals, then the results are equal. The other group may be encouraged to provide example such as, If a=b, then a+3=b+3, another group may extend it further as a+3+5= b+3+5 and so on.
 - By observing different objects in the surroundings one group may find the similarities and the other group finds differences with reference to different geometrical shapes lines, rays, angles, parallel lines, perpendicular lines, congruent shapes, non-congruent shapes etc. and justify their findings logically.
- discuss in groups about the properties of triangles and construction of geometrical shapes such as triangles, line segment and its bisector, angle and its bisector under different conditions
- find and discuss ways to fix position of a point in a plane and different properties related to it.
- engage in a survey and discuss about different ways to represent data pictorially such as bar graphs, histograms (with varying base lengths) and frequency polygons.
- collect data from their surroundings and calculate central tendencies such as mean, mode or median
- explore the features of solid objects from daily life situations to identify them as cubes, cuboids, cylinders etc.
- play games involving throwing a dice, tossing a coin etc. and find their chance of happening.
- do a project of collecting situations for different numbers representing probabilities

- **constructs** different geometrical shapes like bisectors of line segments, angles, and triangles under given conditions and provides reasons for the processes of such constructions.
- **develops** strategies to locate points in a Cartesian plane.
- **identifies and classifies** the daily life situations in which mean, median and mode can be used.
- **analyses** data by representing it in different forms like, tabular form (grouped or ungrouped), bar graph, histogram (with equal and varying width and length), and frequency polygon.
- **calculates** empirical probability through experiments.
- **derives** formulas for surface areas and volumes of different solid objects like, cubes, cuboids, right circular cylinders/ cones, spheres and hemispheres and applies them to objects found in the surroundings.
- Solves problems that are not in familiar context of the child using above learning. These problems should include the situations about which child is not exposed earlier.



Englis

Class X (Mathematics)

Suggested Pedagogical Processes	Learning Outcomes
The learners may be provided with opportunities individually/in groups and encouraged to -	The learner –
 extend the methods of finding LCM and HCF of large numbers learnt earlier to general form. discuss different aspects of polynomials, such as - their degree, type (linear, quadratic, cubic), zeroes etc., relationship between their visual representation and their zeroes. play a game which may involve a series of acts of factorsing a polynomial and using one of its factors to form a new one. For example one group factorising say, (x3 - 2x2 - x - 2) and using one of its factor x-1 to construct another polynomial which is further factorised by another group to continue the process. discuss different aspects of linear equations by engaging students in the activities of the following nature: o one group may ask another to form linear equation in two variables with coefficients from a particular number system i.e. natural numbers/ numbers that are not integers etc. o graphically representing a linear equation in 1D or 2 D and try to explain the difference in their nature. o Encouraging students to observe identities & equations and segregate them. use graphical ways to visualise different aspects of linear equations in two variables or to find their solution . observe and analyse patterns in their daily life situations to check if they form an Arithmetic Progression and ,if so, find rule for getting their nth term and sum of n terms. The situations could be - our savings/ pocket money, games such as playing cards and snakes & ladders, etc 	 relations among them studied earlier to evolve results, such as, Euclid's division algorithm, Fundamental Theorem of Arithmetic, and applies them to solve problems related to real life contexts. develop a relationship between algebraic and graphical methods of finding the zeroes of a polynomial. finds solutions of pairs of linear equations in two variables using graphical and different algebraic methods. demonstrates strategies of finding roots and determining the nature of roots of a quadratic equation. develops strategies to apply the concept of A.P to daily life situations. works out ways to differentiate between congruent and similar figures.

55



- analyse and compare different geometrical shapes, charts, models made using paper folding and tell about their similarity and congruence .
- discuss in groups different situations such as constructing maps etc. in which the concepts of trigonometry are used.
- Work in projects related to heights and distances, that may include situations in which methods have to be devised for measuring the angle of inclination of the top of a building and their own distance from the building.
- device ways to find values of different trigonometric ratios for a given value of a trigonometric ratio.
- observe shapes in the surroundings that are a combination of shapes studied so far such as cone, cylinder, cube, cuboid, sphere, hemisphere etc. They may work in groups and may provide formulas for different aspects of these combined shapes.
- to determine areas of various materials, objects, designs around them. For e.g. design on a handkerchief, design of tiles on the floor, geometry box etc.
- discuss and analyse situations related to surface areas and volumes of different objects such as, (a) given two boxes of a certain shape with different dimensions, if one box is to be changed exactly like another box , which attribute will change, surface area or volume? (b) By what percent will each of the dimensions of one box have to be changed to make it exactly of the same size as the other box?
- Discuss and analyse the chance of happening of different events through simple activities like tossing a coin, throwing two dice simultaneously, picking up a card from a deck of 52 playing cards etc.

- **derives** formulae to establish relations for geometrical shapes in the context of a coordinate plane, such as finding the distance between two given points, to determine coordinates of a point between any two given points , to find area of a triangle etc.
- **determines** all trigonometric ratios with respect to a given acute angle (of a right triangle) and uses them in solving problems in daily life contexts like finding heights of different structures or distances from them.

constructs

- o a triangle similar to a given triangle as per a given scale factor.
- o a pair of tangents from an external points to a circle and justify procedures.
- o Examines the steps of geometrical constructions and reason out each step
- **finds** surface areas and volumes of objects in the surroundings by visualising them as a combination of different solids like cylinder and a cone, cylinder and a hemisphere, combination of different cubes etc.

calculates mean, median and mode for different sets of data related with real life contexts.



 generalise the formulas of mean, median and mode read in the earlier classes by providing situations for these central tendencies. to draw tangents to a circle from a point which lies outside and a point which lies inside the circle. They may be motivated to evolve different ways to verify the properties of such tangents . 	
-----------------------------------------------------------------------------------------------------------------------------------------------------------------------------------------------------------------------------------------------------------------------------------------------------------------------------------------------------------------------------------------------	--

Suggested Pedagogical Processes in an inclusive setup

Children with special needs to be taken along the class and keeping in view the learning objectives similar to those of the others appropriate activities may be designed. The teacher should take into account the specific problem of the child and plan alternate strategies for teaching- learning process. A healthy inclusive classroom environment provides equal opportunity to all the students; those with and those without learning difficulties. The measures to be adopted may include:

- developing process skills through group activities and using ICT for simulation, repeated practices and evaluation.
- assessing learning progress through different modes taking cognizance of the learner's response.
- observing the child's engagement in multiple activities, through varied ways and levels of involvement.
- using of embossed diagram in the pedagogical process and learning progress.
- using of adapted equipments in observation and exploration (for example: visual output devices should have aural output and vice versa)
- using multiple choice questions to get responses from children who find difficult to write or explain verbally.





LEARNING OUTCOMES IN SOCIAL SCIENCE SECONDARY STAGE

Introduction

The domain of social science forms an important part of general education. At the secondary stage, social science include diverse concerns of society and encompass wide range of contents drawn from the disciplines of history, geography, economics and political science. The contents of the subject area include a broad understanding of human interactions with natural and social environment across time, space and institutions. It is necessary to recognize that social science lend themselves to methods of scientific enquiry, which are distinct from the natural and physical sciences. Social science teaching promotes human values namely freedom, trust and respect for diversity. Social science education provides opportunities for children to critically reflect on social issues having a bearing on individual and social well-being. The subjects also inculcate other values such as empathy, equality, liberty, justice, fraternity, dignity and harmony. Every discipline in social science has its own method of investigation for arriving at conclusions through understanding, analyzing, evaluating and applying a logical and rational approach to understand the cause and effect relationship of events, processes and phenomena.

For an enabling curriculum in social science, certain themes which facilitate inter-disciplinary thinking are included in the subjects. The subjects provide ample scope of enquiry by raising questions like what, where, when, how etc. that help learners acquire an integrated perspective within as well as across subjects, thereby strengthening the inter-disciplinary approaches. To take an example, themes like agriculture, development, disaster etc. can be studied from the perspective of history, geography, economics and political science.

Social science sensitize learners to appreciate the rich and diverse cultural heritage of the country. Learners take pride in valuing the contributions made by known and less known individuals and events in India's struggle for independence. The subjects help learners to recognize the importance of sustainable development with an emphasis on preservation and conservation of our natural resources and to meet challenges related to social problems and natural calamities. These subjects help in understanding the importance of resources, their equitable distribution and utilization to achieve economic growth. These inculcate awareness about democratic principles, citizenship, rights and duties from local, national and global perspectives. Building conflict resolution skills and strengthening peace building processes are other focus areas. These help to promote sensitivity and empathy towards gender, marginalized sections such as tribal, SC, ST and persons with special needs.

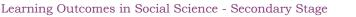
Curricular Expectations

At this stage learners are expected to

- recognize the relevance of the domain of knowledge in establishing inter-linkages with natural and social environment
- classify and compare the cause and effect relations in the context of occurrence of events, natural and social processes and their impact on different sections of society
- explain concepts like unity in diversity, democracy, development, diverse factors and forces that enrich our cultural heritage
- discuss the need for evolving plurality of approaches in understanding natural social phenomena
- demonstrate variety of approaches on integration and interrelation within and across disciplines
- identify spatial variability of events, processes and phenomena in the contemporary world.
- identify democratic ethos, equity, mutual respect equality, justice, and harmony
- demonstrate skills of observation, enquiry, reflection, empathy, communication, and critical thinking
- create awareness and sensitivity towards environmental issues, sustainable development, gender disparities, marginalised section of society and persons with special needs
- illustrate concepts related to different subjects with the help of technology

The social science learning outcomes for classes IX and X each are broadly grouped into 12 parts. Each part deals with a similar set of competencies and includes a few learning outcomes linking the contents this on the base of nature of social science. Some learning outcomes appear commonly in both class IX and X. Teachers can work with these using different examples. These are developed keeping in view their importance and contents in different social science s. The concepts, historical events, places, names and dates are used to exemplify the learning outcomes. They can be changed by states depending on their Social science syllabus.







Class IX (Social Science)





- discuss that how poverty line is estimated especially from the view point of social scientists
- gather information about physical features in the surroundings discuss about these features with the peers; visuals related to other physiographic divisions may be shown and their features may be explained to them
- shown different physiographic divisions/ data to look out for the similarities and differences
- use tactile maps/models to classify physical features of India
- collates the views from different secondary sources of Desmoulin and Robespierre to know how each one of them understands the use of state force. What does Robespierre mean by "the war of liberty against tyranny?" How does Desmoulin perceive liberty?
- gather information about Constitutional Monarchy of France, from different sources
- discuss different monarchies of contemporary times like U.K., Nepal and Bhutan
- develop timeline on significant events related to outbreak of the French and Russian Revolution. In connection with France some events that can be displayed in the timeline are: Constitutional Monarchy, Declaration of Right of Man, on becoming a Republic and the Reign of Terror. The students can add more information in this timeline on the French revolution
- study features of different type of government and discuss
- design a group project on social exclusion as well as poverty.
- interview vendors such as vegetables, newspaper, milkman, laundress (at least ten people). They may be guided to develop simple questions and raw inference from it.

- classifies physical features in the surroundings and compare them with physical features of other places;
- compares different data such as population, rainfall
- compares the course of events leading to important revolutions in the world such as French and Russian revolutions;
- distinguishes different types of governments operating across the world;
- compares levels of poverty and unemployment across Indian states
- compares different monarchies of contemporary times like UK, Nepal and Bhutan







- explore various rivers, find details of their origin, course of river, major cities, industries on the banks of a river; discuss how river affects the life of people in cities leading to pollution of rivers.
- work on group projects in which they can collect information from various sources such as books, magazines, newspapers, internet, elders and plot the river and associated findings on a map and prepare a report
- work with tactile maps particularly by the children with special needs (CWSN)
- identify social, economic and political causes that Russian Revolution in 1905; use a variety of teaching aids like a flow chart, power point presentation, newspaper clippings belonging to that period (1905)
- participate in a discussion on fall of Monarchy in February 1917, workers strike, refusal of peasants to pay rent and activities of different political parties such as Liberals, Social Democrats and Social Revolutionaries
- discussion may be initiated on the concepts of revolution and social change.
- elucidate the idea that some revolutions like the French and Russian are a result of blood-shed.
- discuss peaceful revolutions such as industrial revolution; Green, White and the Blue revolutions in India
- collect current statements from media and from other sources and discuss the measure of success of democracy
- collect and discuss information about democratic countries of the world and their history of establishment, conditions under which those governments got established
- discuss democracy as a government of the people, by the people, for the people by engaging with some examples
- discussion may be held on the newspaper clipping or the teacher may provide data from government report on poverty, food security.

- explains cause and effect relationship between phenomena, events and their occurrence e.g.,
- examines factors causing pollution and their impact on people's lives;
- explains factors affecting course of a river, climate, population distribution, flora and fauna of a region
- explains the causes and effects of various revolutions
- illustrates how different social groups coped with changes in the contemporary world and describe these changes
- explains the difference between revolution and social change
- outlines the formation of democratic governance in different countries of the world
- explains the process of change in democracies
- identifies the democratic rights of Indian citizens
- explains causes and impacts of economic issues such as poverty, landlessness, food insecurity
- analyses the impact of social exclusion and vulnerability



Engiisi Bit

- familiarise with major climatic controls

 latitude, altitude, pressure and wind
 systems and distance from the sea and
 discuss how they affect the climate of
 various geographical regions
- discuss how the climate of hilly regions is significantly different from the plains
- look for and use a variety of primary and secondary sources, such as written records, oral accounts to investigate themes like factors responsible for deforestation in the past in different regions of the world including India during the colonial rule
- discuss different Forest Acts in India

 Forest Act-1865, its amendment in 1878 and 1927 and its impact on forest dwellers and the village community
- collect visuals, newspaper clippings, posters, leaflets, videos and speeches of Hitler on the rise of Nazismand discussion how Nazism led to the genocidal war that resulted in the killing of innocent civilians like the Jews, Gypsies and Polish civilians
- organise mock Parliament and court proceedings in which various democratic rights can be the subjects
- show visuals associated with famines and present OMT(one minute talk)
- correlate different maps e.g. physical features and drainage, physical features and population
- opportunities may be provided to explore and overlay various maps on School Bhuvan NCERT portal
- use atlas maps for understanding various concepts
- demonstrate skills of locating places associated with different revolutions like French and the Russian.

analysis and evaluates information e.g.,

- analyses different types of climate found in different regions of India/World
- examines factors leading to deforestation
- outlines or assesses the working of Indian Parliament and judiciary
- analyses historical trends in important developmental indicators such as literacy and poverty
- assesses the impact of important government welfare programmes which aimed at (a) poverty alleviation; (b) ensure food security; (c) generate selfemployment; (d) provide health care facilities

• Interprets e.g.,

- maps of river systems in India, physiography, population distribution
- maps of Movement of goods and people from India to rest of the world
- texts
- symbols which stand for liberty, equality and fraternity
- diagrams such as pie and bar
- cartoons and their contexts
- photographs





- explain the changes of geographical boundaries of places in the past and present and the reasons that have led to it. You may link this with the theme in the syllabus/textbooks
- study various symbols that depict road, railways, buildings, monuments, rivers etc on an outline map of India and the world. This may be used as per the theme under study
- interpret information from an orthophotomap and compare it with reality
- use India's political map to demarcate states and parliamentary constituencies
- use India's map of the states to identify and colour the following(i) high and low poverty (ii)levels of literacy (iii) production of food grains and interpret in terms of reasons for above differences amongst states
- choose photographs of persons engaged in different occupations in rural and urban areas and categorise into three sectors of the economy
- compile data from their surroundings and Government reports on (i) unemployment existing in urban and rural areas (ii) poverty existing in different states
- use tables to represent data on literacy rates, production of food grains and food insecurity with respect to population and interpret them in terms of well-being of masses
- construct and convert tables into bar and pie diagrams
- explain from the newspaper clippings or the teacher may provide data from Government report on poverty, food security, social exclusion and vulnerability, their causes and impact on society
- develop bar/pie diagrams and also be able to plot the data in the diagram, e.g. population data, natural vegetation etc.

- posters
- newspaper clipping related to sociopolitical issues
- draws and interprets pie and bar diagrams of data related to agricultural literacy, production, poverty and population





Englis

- correlate topics with other disciplines
 for e.g. how various passes in the north and seaports in the south have provided passages to the travellers and how these passages have contributed in the exchange of ideas and commodities since ancient times
- discuss on deforestation in the colonial period and their impact on lives of forest dwellers; link deforestation with geographical aspects such as the extent of land covered under forest in the colonial and contemporary times
- discuss how the Forest Acts in the past and in the present influence various tribal communities including women
- study a few political developments and government decisions and look at them from geographical importance and electoral constituencies
- read history of democratic movements in various countries by underlining the geopolitical importance of countries
- study historical events of 1940s and the Constitution making in India during 1946-49
- focus on the issues of land and agriculture as part of resources in geography with topics such as factors of production and food security as a component of agriculture
- see linkages with political dimensions to highlight citizens right in a democracy and human beings as an asset for the economy
- show a short documentary on like 3 shades, mirch masala, manthan and link it with low incomes and poverty which can then be followed by discussion in classroom on conflict between economic development and environmental conservation

draws inter-linkages within Social Science

- explains interrelationship between various passes and sea ports in India for trade and communication since historical times
- examines the geographical importance of electoral constituencies
- analyses food security as a component of agriculture
- analyses the linkages between population distribution and food security
- explain interrelationships among livelihood patterns of various social groups including forest dwellers, economic development and environmental conservation





- read the National Population Policy 2000 and discuss its content related to adolescence
- use historical sources to comprehend the difference between fact and fiction when they read the literary works of difference authors.
- assess novels, biography and poems composed at different points of our historical past
- use pictures, cartoons and newspaper clippings to find out and discuss assumptions, biases and prejudices of various people. Teachers may guide learners to recognize the difference between facts and opinions using illustrative examples from socio, political and economic aspects.
- explore and construct the holistic picture of the period under study using other sources such as archaeological remains, official records, oral accounts. Discussion may be initiated on the following question:
- What is the source about?
- Who is the author?
- What message can be extracted?
- Is it relevant/ useful?
- Does it explain the event in totality?
- develop understanding that historical recorder are not free from subjectivity.
- dramatize from the examples of French revolution on Olympede Gouges on her protest against excluding women from the Declaration of Right of Man and Citizen highlighting the bias that existed in this historic document
- watch and note down the statements of politicians appearing regularly on TV or the newspaper articles on various issues and incidents. Teachers may also provide examples, and may also take students' own views on an issue to point out assumptions, biases, prejudices and stereotypes.

identifies assumptions / biases / prejudices/ stereotypes e.g.,

- texts
- visuals
- political analysis
- identifies assumptions about the social issues through news items
- people in different geographical regions of India
- examines the assumption behind important government welfare programmes



Englis

- list the details of wages paid to the males and females engaged in their area and discuss whether differences exists, if any, reasons may be provided.
- analyse different government schemes to ensure food security, employment generation, promotion of health and education in their area.
- ask questions to understand the mechanism of monsoon for e.g. how effect of differential heating of land and water, shifting of Inter Tropical Convergence Zone (ITCZ), El Nino and jet streams influence monsoon
- use enquiry skills to collect a variety of primary and secondary sources and print and digital materials to know how the ideals of freedom, equality, liberty and fraternity motivated political movements in France, in the rest of Europe and various anti-colonial struggles; projects, posters and models can be prepared on this area in groups.
- Collect the details on various topical, political, social or local issues from different newspapers, magazines and books. Compare different views about the same issues.
- explain a particular economic problem showing vulnerability faced by the disadvantage groups.
- analyse materials on green revolution.
- find out the details from data / experiences e.g. (a) how the relief of a place affects the population distribution;
 (b) how climatic conditions of a region affect the natural vegetation of a place?
- get engaged in a role play on topics such as project tiger and protection of rivers and discuss the relevance of tiger protection in India.

• demonstrates skills of inquisitiveness /enquiry i.e. pose questions related to e.g.,

 geographical events such as the mechanism of monsoon and causes of natural disasters

- impact of green revolution in India / their own area
- legacy of French Revolution in India and the world

- constructs views / arguments / ideas on the basis of collected / given information e.g.
- people and their adaptation with different climatic conditions;
- oral and written accounts of living historical legend makers;
- people as a resource

English



- record or gather (from internet/Youtube) the interviews of living legends who have experienced trials and tribulations of Nazism.
- show e-content and analyse case studies related to the quality of population
- gather information related to weather and population, from different sources such as daily newspapers and analyse recorded data/ information
- design a role play on the French Revolution and play the role of clergy, nobility, merchants, the peasants and the artisans; concluding remarks drawing assumptions of the feelings of each class can be given by facilitators of each group.
- collect information on the famines in India. Explore the causes behind the famines in the colonial period.
- Discuss what would have happened if such famines can reoccur in post independent India. Also discuss the preventive measures.
- identify the factors causing a problem and decide creatively and critically to arrive at a solution(s) relating to river pollution, population growth, protection of flora and fauna etc
- engage in a class debate on the topic: whether the use of violence for addressing different forms of human right violation is appropriate approach or not
- plan and participate in extra-curricular activities, daily chores in the school, sports, cultural programmes which require problem solving and decision making skills.
- collect newspapers and magazines to show the impact of the concentration of resources in the hands of few
- illustrate the cause and impact of inequality in terms of distribution of resources between the rich and the poor.

• extrapolates and predict events and phenomena e.g.

- Weather phenomena
- pollution and diseases
 - famine and poverty

•

illustrates decision making / problem solving skills e.g.,

- mitigating the impact of water pollution
- conservation of resources
- problem of food shortage
- avoid hunger and famines in India
- deciding on the appropriateness of resources in historical events and developments



Engite

- participate in group projects to recognise the values of flora and fauna and in disaster preparedness and waste management projects
- participate in activities that require conservation of environment (plants, water bodies etc.), water disputes – interstate and across the border and promote nature-human sustainable
 elationship
- raise questions to secure health care, education and job security for its citizens; people from community be invited to make presentation on improving these issues
- collect and compile variety of resources such as films, audio visuals, and photocopy of records, private papers, and press clippings from the Archives including original speeches of leaders associated with different historical events.
- construct projects on themes like Nazism and tribal uprisings
- discuss the strategy of satyagraha and non-violence adopted by Gandhiji in achieving Independence of India; discuss different movement in the freedom struggle where satyagraha was adopted by the leaders to recognise the immense strength and courage it requires to internalise characteristics of satyagraha and non-violence to resolve conflicts
- explore and examine the published records of the lived experiences of the survivor of Holocaust
- study the Constitutional provisions available to improve conditions of disadvantaged groups, minorities; promotion of patriotism, unity of the country, equality of people, respect for all human beings, and doing one's duties, etc.
- Engage in role play / short drama to highlight the problem faced by poor as well as food insecure population followed by discussion

shows sensitivity and appreciation skills e.g.,

- empathises with differently abled and other marginal sections of the society such as Scheduled Tribes
- appreciates political diversity
- appreciates cultural diversity
- appreciates religious diversity
- recognises language diversity
- recognises social diversity
- emphathizes with the people who were affected by wars, holocaust, natural and human-made disasters
- recognise how physical and mental violence leads to immense suffering of human beings











Class X (Social Science)

English

- collect a variety of resources e.g. forests, water, minerals, etc. and use a variety of criteria to group and display in the class
- relate different cropping patterns in India and their impact on economic development and discuss in the class
- use internet to study interactive thematic maps e.g. agriculture, minerals, energy, industry, etc. on School Bhuvan-NCERT portal
- discuss the relationship / difference between European nationalism and anti-colonial nationalisms;
- discuss industrialization in the imperial country and in a colony,
- study globalization in different contexts.
- find out about the anti-colonial movement in any one country in South America and compare with India's national movement based on certain parameters
- collect the details of how globalization is experienced differently by different social groups using goods and services used by people in their daily lives such as television, mobile phones, home appliances, and others and discuss.
- study different types of governments in the world - democratic, communist, theocratic, military dictatorships, etc. Within democracies also various forms of governments, such as federal and unitary, republican and monarchy, etc., can also be studied.
- read the functioning of state governments ruled by different parties or coalitions; examine their specific features such as their slogans, agenda, symbols, and characteristics of their leaders
- study the distinctive features of different political parties

- classifies and compares events, facts, data and figures e.g.,
- classifies types of resources, minerals, farming e.g. subsistence and commercial farming
- compares areas growing rice and wheat on the map of India
- compares visuals such as the image of Bharatmata with the image of Germania
- compares European nationalism with anti-colonial nationalism in countries such as India, South America, Kenya, Indo China
- compares per capita incomes of some important countries
- differentiates consumer' rights
- classifies occupations and economic activities into sectors using criteria
- compares the powers and functions of state and central government in India
- classifies national and regional political parties in India
- explains the terms used in political discussions and their meaning e.g., Gandhian, communist, secularist, feminist, casteist, communalist, etc.



Englis

- collect the details of economic details of states and countries. For example, based on the human development index, they can classify a few countries. They can also group or categorize countries on the basis of Gross Domestic Product (states on the basis of state domestic product), life expectancy and infant mortality rates etc
- collect the details of economic activities / jobs / occupations in their neighbourhood and group them using a few criteria. Example, organised and unorganised / formal and informal/ primary-secondary-tertiary
- collect data on sources of credit from their neighbourhood – from where people borrow and group them into formal and informal
- overlay thematic layers of maps on School Bhuvan NCERT portal e.g. distribution of rice in India and overlay layers of soils, annual rainfall, relief features and swipe these layers to establish cause and effect relationship
- classify different types of industries based on raw materials, locate them on the map and relate them with pollution in nearby areas.
- find out about the changes in print technology in the last 100 years. Discuss the changes, why they have taken place and their consequences.
- read various provisions of the Indian Constitution as causes, and the resulting political scenario as its effects. For example, the independent status of the judiciary effected in smooth functioning of federalism
- discuss (a) why a large section of India's population depend on primary sector;
 (b) what contributed to rapid increase in service sector output

explains cause and effect relationship between phenomena, events and their occurrence e.g.,

- explains factors responsible for production of different crops in India
- explains industries and their impact on environment
- explains the cause and effect between different historical events and developments such as the impact of print culture on the growth of nationalism in India
- examines the impact of technology on food availability.
- assesses the impact of the global transfer of disease in the pre-modern world in different regions of the world e.g. in the colonisation of America
- analyses the impact of overuse of natural resources such as ground water and crude oil
- analyses the change in sectoral composition of gross domestic product



- conduct a survey among neighbourhood, households and collect the reasons for their dependence on formal or informal sources of credit. Teachers can then organise debate on whether or not banks contribute to needy borrowers living in rural areas in the class
- collect stories of communities involved in environmental conservation from different parts of India and study them
 from geographical perspective
- collect and discuss the details of people's participation in environmental conservation movements and their impact on socio-cultural life of the region e.g. Chipko and Appiko Movements.
- collect data from Economic Survey of India, newspaper, magazines related to gross domestic product, per capita income, availability of credit for various households, land use, cropping pattern and distribution of minerals in India, production of cereals for different years and convert them into pie or bar graphs and study the pattern and display in the class.
- familiarize with pictures, photographs, cartoons, extracts from a variety of original sources — eye witness accounts, travel literature, newspapers/journals, statements of leaders, official reports, terms of treaties, declarations by parties, and in some cases contemporary stories, autobiographies, diaries, popular literature, oral traditions to understand and reconstruct histories of important historical events and issues of India and contemporary world
- observe and read different types of sources; think of what these say, and why a thing is represented in a particular way. Raise questions on different aspects of pictures and extracts to allow a

- analyses the consequences of dependence on different sources of credit
- explains the policies and programmes of different political parties in the states of India
- analyzes and evaluates information e.g.,
- assesses the impact of conservation of natural resources on the life of people in any area in view of sustainable development
- analyses indigenous / modern methods of conservation of water / forests / wildlife / soil
- explains victories and defeats of political parties in general elections
- evaluates various suggestions to reform democracy in India
- analyses texts and visuals such as how symbols of nationalism in countries outside Europe are different from European symbols
- assesses the impact of MNREGA, role of banks as a source of credit
- assesses the impact of globalisation in their area / region / local economy
- analyses the contribution of different sectors to output and employment



Engiisi Bit critical engagement with these i.e. visuals of cloth labels from Manchester and India; carefully observe these and answer questions like: What do they see in these pictures? What information do they get from these labels? Why images of gods and goddesses or important figures are shown in these labels? Did British and Indian industrialists use these figures for the same purpose? What are the similarities or differences between these two labels?

- study and discuss different perspectives on diversification of print and printing techniques.
- critically examine the implementation of government schemes based on learners or their family's experiences such as Mid-day meal scheme, loan waiver schemes for farmers; scholarships through cash transfer to students; schemes to provide liquid petroleum gas to low income families: life insurance scheme for low income families / scheme of financial support for house construction, MUDRA etc. They may be guided to supplement with data / news clippings as evidences.
- overlay maps showing distribution of resources e.g. minerals, industries on the map of India and relate it with physical features of India and climate by overlaying the layers on School Bhuvan NCERT portal and analyze the maps
- elaborate relationship between different thematic maps using atlas
- locate places, people, regions (affected by various treaties such as Treaty of Versailles, economic activities etc)
- find and draw interconnections among various regions and the difference in nomenclatures of places used for various regions and places during this

• Interprets e.g.,

- maps
- texts
- symbols
- diagrams such as pie and bar
- cartoons
- photographs
- posters
- newspaper clipping
- water scarcity in different areas/ climatic regions
- changes in maps brought out by various treaties in Europe





period and present day i.e. learner can be asked to find and draw the sea and land links of the textile trade from India to Central Asia, West Asia and Southeast Asia on a map of Asia

- study the political maps of the world and India to recognise a country's importance and role in world politics
- examine political maps of states, consider their size and location and discuss their importance in national politics
- locate the places in which important multinational corporations set up their offices and factories on the India map and discuss the reasons behind the choice of location and its implication on people's livelihood
- read cartoons, messages conveyed in sketches, photographs associated with political events and participate in discussions.
- read demographic data, data related to political party preferences and social diversity.
- collect news clippings / texts from popular magazines and journals pertaining to developmental issues, globalisation and sustainable development and synthesize the details and present in the class.
- convert tables relating to GDP, and employment, in primary, secondary and tertiary sectors into pie, bar and line diagrams.
- interpret charts using a few parameters and describe the patterns and differences. They can refer to books, Economic Survey of India for the latest year and newspapers.
- locate production of raw materials on the map of India and relate them with economic activities and development of that area e.g. coal, iron ore, cotton, sugarcane, etc
- collect information about the development of different areas of India since Independence

- draws the sea and land links of the trade from India to West Asia, South East Asia and other parts of the world
- draws and interpret pie and bar diagrams of data related to gross domestic product, production in different sectors and industries, employment and population in India

- draws inter-linkages within Social science
- analyses changes in cropping pattern, trade and culture
- explains why some regions of India are developed
- analyses the impact of trade on culture



Engiisi Bit

- find out the linkages among various subjects through examples and do group projects on some topics; e.g. group project on 'Globalization'. Teachers may raise questions like, is it a new phenomenon or does it have a long history? When does this process started and why? What are the impacts of globalization on primary, secondary and tertiary activities? Does it lead to inequality in the world? What is the importance of global institutions? Do these institutions play a major role in globalization? How do they influence the developed countries on the role of these institutions? What do you mean by global economy? Is economic globalization a new phenomenon?Areenvironmentalproblems global problems or local problems? How can globalization potentially contribute to better environment?
- study the rate of and features of economic growth in democracies and under dictatorship.
- examine time series data on GDP and other economic aspects since 1950s;
- debate on (a) How India's freedom related struggle was to India's economy?(b)Why India did not go for privatisation of manufacturing activities after 1947? (c) why developed nations depend on countries such as India for leather and textile goods more now and not earlier; (d) why multinational corporations from developed nations set up their production and assembly units in developing countries and not in their countries and its impact on employment in their own countries
- discuss on why manufacturing sector multinational companies (Gurugram in Haryana) and service sector multinational companies (Bengaluru in Karnataka) are located in specific places
 the relevance of geographic factors

draws inter-linkages within Social science

- analyses changes in cropping pattern, trade and culture
- explains why some regions of India are developed
- analyses the impact of trade on culture
- shows the linkages between economic development and democracy





- collect information regarding religion, food habits, dress, colour complexion, hair, language, pronunciation, etc. of people living in different geographical regions of India.
- list biases/prejudices, stereotypes against people living in different geographical regions and discuss about these in the classroom
- raise questions on developments that are seen as symbolising modernity i.e. globalization, industrialization and see the many sides of the history of these developments i.e. learner can be asked: Give two examples where modern development that is associated with progress has led to problems. Think of areas related to environmental issues, nuclear weapons or disease
- read the statement of leaders or political parties in newspapers and television narratives to examine truth, bias and prejudices. Similarly, various demands of political parties from time to time may also be analysed
- reflect on why popular prejudices/ stereotypes prevail about low income families, illiterates and person with low literacy levels, disabled, person belonging to certain socio, religious and biological categories. Teachers may facilitate learners to discuss their origin and review
- discuss the probable assumptions behind the (a) promotion of sustainable development practices; (b) enactment of few national level Acts such as Consumer Protection Act 1986; Right to Information Act 2005; Mahatma Gandhi National Rural Employment Guarantee Act 2005 and The Right of Children to Free and Compulsory Education Act 2009. Students may need to get the details of situation in the years when these laws were enacted from elderly persons, parents and teachers

- identifies assumptions/biases / prejudices/stereotypes about various aspects e.g.,
- region
- rural and urban areas
- food habits
- gender
- language
- idea of development
- voting behaviour
- caste
- religion
- democracy
- political parties
- marginalised and differently abled groups
- identifies many sides of various developments such as globalisation and industrialisation
- critiques the notion of progress and modernity



Englis

- show industrial regions on map and relate it with infrastructure development of that region. Why are industries located nearby rivers, railways, highways, raw material producing areas, market, etc.?
- show water scarcity in visuals such as snow covered areas of Kashmir, dry regions of Gujarat and flood prone areas of West Bengal; learners may be asked to investigate reasons of water scarcity of each region located in different climatic areas and prepare report or chart.
- answer questions like 'Why did various classes and groups of Indians participate in the Civil Disobedience Movement?' or 'How did the Indian National Congress respond to the Partition of Bengal and why? and point out to them the need to look for supplementary literature on issues, events, personalities in which they may express an interest to know more.
- participate in teacher-guided debates on the advantages and drawbacks of democracy
- choose one example from economics related with developmental issues and collect economic information and come out with solutions e.g. (a) employment (is India generating employment opportunities sufficiently?) (b) GDP (why only service sector is able to increase its share much more than other sectors?), (c) financial issues (how to improve credit access to low income families?)
- challenge assumptions and motivated to come out with creative solutions to specific social, economic or political issue in their area, region or state

- demonstrates skills of inquisitiveness/enquiry e.g., pose questions related to
- concentration of industries in certain areas
- scarcity of potable water
- role of women in the nationalist struggles of different countries
- issues related to various aspects of financial literacy
- working of democracy from local to national level



- examine maps of India-(physical and political), latitudinal and longitudinal extent of India, relief features, etc. and come out with ideas about the impact of these on cultural diversities of the regions
- display different themes of history through creatively designed activities and role play on any event or personality of their liking
- engage in debates on interpreting different events both from historical and contemporary viewpoint
- help them prepare digital, print as well as audio –visual materials which can be converted in to Braille
- participate in group discussions on changes within rural economies in the contemporary/modern times
- find information from elders, newspapers /T.V. reports about pollution in water bodies such as rivers/lakes/wells / ground water, etc. and foresee health issues in their neighbourhood. For example, the effect of arsenic in the groundwater in West Bengal.
- discuss impact of deforestation in soil erosion in hilly areas of North East Region and relate them with floods and landslides.
- imagine a conversation between two persons participating in freedom struggle in India. Learners answer questions such as what kind of images, fiction, folklore and songs, popular prints and symbols would they want to highlight with which people can identify the nation and what do all these mean to them.
- gather information with the help of teacher / parents / peers on exports and imports, current employment situation, details of schools and hospitals to see the trends.

constructs views / arguments / ideas on the basis of collected or given information e.g.

- cultural diversity of any region
- historical events and personalities
- economic issues such as economic development and globalisation
- critically examine (i) definitions commonly available in textbooks for various economic concepts; (ii) methodology used to estimate gross domestic product, poverty, money supply, and size of the organised / unorganised sector

- extrapolates and predicts events and phenomena e.g.
- predicts the impact of pollution of water, air, land and noise on human health.
- predicts natural disasters due to deforestation.
- infers and extrapolates from situations such as how artists and writers nurture nationalist sensibilities through art, literature, songs and tales.
- come out with answers creatively if (a) India stops importing petroleum crude oil; (b) multinational companies are closed; (c) the nature of employment in India in 2050; (d) what would happen if all schools and hospitals in India are privatised.



- collect problems related to agriculture
 in his/her own area and come out with
 remedial measures
- imagine a conversation between a British industrialist and an Indian industrialist, who is being persuaded to set up new industry. Learners in
 such a role play answer questions
 such as (a) what reasons would the British industrialist give to persuade
 the Indian industrialist and (b) what opportunities and benefits the Indian industrialist is looking for.
- conduct extra-curricular activities, daily chores in the school, sports, cultural programmes by students to help decision making and problem solving skills
- describe their goals in life and how they are going to achieve;
- review sources of credit and their impact. They can be encouraged to discuss various solutions for easy access to credit with low interest rates;
- come out with new ways of generating employment/ create new jobs;
- submit group projects suggesting the steps to be followed in their daily life promoting sustainable development practices
- discuss the work done by peer/ differently abled persons and the need to cooperate with each other
- provide illustrative examples of conflicts on several issues such as river water/ dam/ land- industry/ forestland and forest dwellers, etc. through textbooks, newspapers, etc. They may be guided to debate these issues in groups and come out with creative solutions

- illustrates decision making / problem solving skills e.g.,
- comes out with solutions to the following issues in his or her own area
- problems related to agriculture and transport
- generate employment opportunities
- improve access to credit for low income families
- assesses how certain developments in colonial India were useful for both colonisers as well as nationalists in different fields such as literature, transportation and industries

- shows sensitivity and appreciation skills e.g.,
- empathises with differently abled and other marginal sections of the society such as forest dwellers, refugees, unorganised sector workers
- appreciates political diversity
- appreciates cultural diversity
- appreciates religious diversity
- recognises social diversity

fire



- read stories of lived experiences of individuals and communities of the period i.e. learner can imagine him/ her as an indentured Indian labourer working in the Caribbean. Based on details collected from the library or through internet, learner can be encouraged to write a letter to family describing his/her life and feelings
- prepare posters with drawings and pictures and make oral and written presentation on the significance of the non-violent struggle for swaraj
- discuss the life around their place of living and the school locality. Select available local examples apart from the relevant lessons in the textbook, to teach sensitivity and peaceful resolution of contentious issues
- participate in role play on (a) challenges faced by low income families, disabled / elderly persons, people suffering from pollution; (b) different ways through which consumers are denied their rights and challenges consumers face to get their grievances addressed
- discuss the impact of wars and conflicts on daily lives of people including schooling in different Indian states
- collect details of countries in which wars and conflicts took place recently but were able to and grow economically and organize discussion

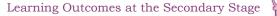
emphathizes with the people who were affected by displacement, extremism and natural and human-made disasters, Indian indentured labourers working in different countries such as Caribbean and Fiji.



The curriculum in a classroom is same for everyone. This means all students can actively participate in the classroom. There may be some students who may have learning difficulties including language, visual-spatial or mixed processing problems. They may require additional teaching support and some adaptation in the curriculum. By considering the specific requirements of children with special needs, few pedagogical processes for the teachers are suggested below:

• Use detailed verbal descriptions of graphical representations and pictures like maps. These can be also made tactile with proper contrasts.





Englis

- Use models, block paintings.
- Use examples from everyday life for explaining various facts/concepts.
- Use audio visual materials like films and videos to explain abstract concepts; for example, discrimination, stereotyping etc.
- Develop embossed time line for memorising; for example, different historical periods.
- Organise group work involving debates, quizzes, map reading activities etc.
- Organise excursions, trips and visits for the students to historical places (educational tour).
- Involve students in exploring the environment using other senses like smell and touch.
- Give a brief overview at the beginning of each lesson.
- Provide photocopies of the relevant key information from the lesson.
- Highlight/underline the key points and words.
- Use visual/graphic organizers like time lines (especially for explaining chronology of events), flow charts, posters etc.
- Organise group work involving activities like cut and paste, and make use of pictorial displays, models, pictures, posters, flash cards or any visual items to illustrate facts/concepts.
- Plan occasions with real life experiences.
- Use films/documentation and videos.
- Use magazines, scrapbooks and newspapers etc. to understand the textual material.
- Draw links with what has been taught earlier.
- Make use of multisensory inputs.
- All examples given with pictures in the textbook can be narrated (using flash cards, if required).
- While teaching the chapters, use lot of graphic organizers, timelines and tables as this will make the task simpler.
- Maps should be enlarged and colour coded.
- The text, along with pictures, can be enlarged, made into pictures cards and presented sequentially as a story. Sequencing makes it easier to connect information.
- Asking relevant questions frequently to check how much the child has learnt as it helps in assimilating information.
- Teach and evaluate in different ways, for example, through dramatisation, field trips, real life examples, project work etc.
- Highlight all the important phrases and information.
- Pictures may be labelled and captioned.





LEARNING OUTCOMES IN HEALTH & PHYSICAL EDUCATION SECONDARY STAGE

Introduction

Health and physical well-being of children have been one of the core curricular concerns of school education in India. The importance of health and physical education has been realized not only as a means to ensure physical fitness and well-being of students but also as a significant concern to be made as an integral part of school curriculum. This curricular area adopts a holistic definition of health within which physical education and yoga contribute to the physical, social, emotional and mental development of a child. Participation of all children in free play, informal and formal games, yoga and sports activities is essential for their physical and psycho-social development as well as for the development of various life skills such as communication, problem solving decision making, team spirit, etc. Simple pre class adaptation and/or improvisation of playground, play area, equipment, rules as per CWSN needs can make activities and games accessible to all children in the school. Whereas all students must be involved in health and physical education activities, those who choose to excel in games and sports need to be provided adequate opportunities to strive for excellence in games and sports. There is a need to take the entire group comprising health, physical education and yoga together as a comprehensive health and physical education curriculum. Given the multidimensional nature of health, there are many opportunities for cross-curricular learning and integration. Activities such as the National Service Scheme, Bharat Scouts and Guides, and the National Cadet Corps are some such areas. The Government of India has introduced the concept of active and healthy living through "Khelo India" besides mass participation of students at various levels in different sports.

The pedagogy of this area is concerned with the teaching and learning processes of quality physical education programs with its focus on increasing physical activity for all students to attain health-related fitness, self-responsibility, contributing to the society as responsible and law abiding citizen.

Curricular Expectations

At the secondary stage the learners are expected to:

• develop their own fitness abilities as a result of participation in games, sports and yoga.

- understand individual and collective responsibility for healthy living at home, school and in the community.
- display leadership qualities, values, good character, confidence, patriotism through participation in nation building programs, drills and activities.
- demonstrate sports persons spirit, decision making and resourcefulness.
- realize the importance of disease free life, display healthy habits, growth and development, and address gender differences.
- deal with psycho-social issues like drug abuse, anxiety, attitudes, behaviour, coping with stress and emotions at school, home and in the community.
- display responsible behaviour through games, sports, N.C.C., Red Cross, Scouts and Guides etc.
- develop positive attitude and life skills to promote mental health, self-control, concentration, discipline.





Suggested Pedagogical Processes	Learning Outcomes
The learners may be provided with opportunities individually/ in groups and encouraged to -	The learner –
discuss healthy eating habits, active lifestyle and personal hygiene.view film clips, make poster/charts to	• identifies factors affecting health and wellbeing.
 demonstrate healthy habits. participate and be a part of health screening camps/ activities/, programmes in school and community. 	
 participate in the regular medical examination by experts discuss various symptoms of diseases 	• explores the relationship between endurance activity choices (running, skipping, swimming etc.) and sufficient
and also share information about how they spread.gather information about communicable	hydration.
and non - communicable diseases through pictures, news items about their causes, risk factors, and preventive measures, etc.	
• collect information on lifestyle related cultural trends and practices, historical and present factors factors affecting health in India.	
• use IT enabled learning resources. eg. <i>Swayam, Swayam Prabha</i> portal by NCERT/GOI etc.	• analyses factors affecting growth and development during adolescence period.
• discuss to clarify and discuss myths/ misconceptions about food choices, diet and nutrition, discrimination in sports through presentation /group discussions.	
 gather data about height and body weight. Develop timeline of different developmental changes occurring before and during adolescence. diaguage warious highly defeate like 	
 discuss various birth defects like haemophilia, polio, dyslexia. discuss aspects of growth and development through special activities such as throwing, catching or tackling 	• explains the need of nutritious food as pertinent to health

Class IX (Health & Physical Education)



Engiish

18-41

Math

- use improvised/modified apparatus like brush, pen, adjustable tables, chairs etc. according to the context.
- gather information through parents and community about locally available fruits, vegetables, animal products and their nutritional value.
- discuss information and its requirement as per age, gender of sports person and share with peers, discuss in groups myths related to food.
- find evidences from daily life of medicinal value of various food items.
- prepare projects and discuss in groups to make various sports and games inclusive
- use different colour balls with different weight/sound plates, ladders, callisthenic exercises, etc. while practicing various skills related to games
- work in groups to contribute to fundamental movements involving locomotor, non-locomotor and manipulative activities in games/sports.
- undergo physical fitness tests and
 participate and perform in short runs, distance runs, sit-ups, pull-ups, push ups, vertical and standing broad jumps.
- perform movement(s) as per ability of body.
- participate in talent hunt camps for selection related to various games/ sports of their interest.
- involve students to group themselves and others based on selection/talent hunt.
- participate/ attend advance training in the sports/games of their interest.
- collect information about various schemes/scholarship of government of India and share them at the appropriate platform.
- collect information about different aspects (origin, history and its impact) of yoga

- **lists** appropriate foods to provide adequate energy, eating at appropriate times in relation to physical activity as preventive measures.
- **exhibits s**ensitivity toward individual differences in different types of games and sports.
- **demonstrates** neuromuscular coordination during games and sports.
- **identifies** various opportunities available in the area given such as career perspectives, funds and so on.
- **exhibits** good organizational ability/ skills with discipline during sports day and athletics meets, adventure sports, VI cricket, chess, weight lifting etc.
- **exhibits** potential/skills in games/ sports of their choice.
- **records and documents** the performance.

• **performs** yogic activities for holistic health. Cooperative games, cooperative challenges, student invented games.





- take responsibility to organize sports events/meets/special theme programs on national sports day, women's day, yoga day etc.
- participate and take a lead in various committees (planning, organisational, technical committees etc.)
- identify leaders which can include a criteria of supporting team mates in achieving the goals of the game
- view the activity of potential leaders through clippings/pictures/audiovisual material.
- organise group discussion to identify
 the potential leaders and jot down rubrics to classify the students.
- discuss the characteristics as group leader, deputy leader, captain, secretary, volunteer, umpire, referee, commentator, etc.
- involve in role plays on relationshipbuilding through variety of situations viz. communication with friend on friendship peer pressure, talking with parents about a desire for increased independence, talking to peers, classifying myths and misconceptions
- take support services from peer, parents, and special education teachers etc. (if available)
- organize and individual / team games as per the availability of space, apparatus and feasibility. Any recreation game can be chosen such as sixteen counts (star formation), relay (hopping, frog jumps), etc.
- mark playing area for various sports eg. *Kabaddi, Kho-Kho, Tug of war* etc.
- engage other students in warming up and cooling down exercises with correct techniques and sequence.
- practice asanas, pranayama and kriyas.
- explore causes of stress among persons

• **displays** sports personship, group leadership and ethics with special reference to team games.

• **displays** responsible behaviour, interpersonal relationship and applies life skills (such as communication, problem solving / persuading, assertiveness, etc).

- **acquaints** with rules and regulation of the games/sports.
- **collaborates** with peers, respect both gender and actively participates in group/individual activities.



Englis

- participate in recreational games and activities like laughter yoga, clapping, dumb charades, *antakshari* etc. and discuss their effects managing stress.
- collect materials required to make a first-aid box like bandage, gauge, and crepe bandage, few medicines, antiseptic liquid etc.
- discuss achievers in various sports to motivate in classroom.
- organise activities on common injuries and their management and cardio Pulmonary Resuscitation (CPR)
- collect material and discuss about special sports persons who have excelled in para sports to motivate.
- organise a group discussion after showing clippings, pictures of various sports persons.
- organise lead up games (ice-breaker games like five star game), adventure sports, simulation activities, role plays.
- participate in NCC, NSS, Scouts and Guides.

displays different ways to manage stress and aggression.

demonstrates the use of first-aid during common injuries / CPR.

• **exhibits** self - discipline /self-control among them during various games and sports activities.





Class X	(Health	& Physical	Education)
---------	---------	------------	--------------------

Suggested Pedagogical Processes	Learning Outcomes	
The learners may be provided with opportunities individually/ in groups and encouraged to -	The learner –	
 participate in games, sports and yoga activities. share their experiences after playing sports of their choice. discuss visual physical changes by participating in games/sports and other physical activities such as chest expansion, heavy and fast breath etc. identifies and make effort to resolve problems of CWSN while doing the activity and improvisation with or without apparatus. undertake endurance training for enhancing lung capacity. discuss the relationship between bone health, exercise and strength training especially among girls and CWSN. 	 explains effects of sports training on various body systems. measures body parameters such as pulse rate, height, body weight, girth using correct procedure. 	
 locate pulse in the neck, wrist and ankle. measure the body parts, weight and record them and view video clipping, recordings for various types and method of measurement. gather and share information/ materials related to rules of games, sports (such as pictures/videos) 	• appreciates achievements and contribution of various personalities in the field of game, sports and yoga. Stories and information pertaining to special need sports persons like Deepa Malik, Arunima Sinha, Deepak Sharma etc.	
 prepare chart and present current rules related to games/sports viz. athletics, football, basketball, hockey, cricket etc. collect and discuss latest information related to world cup Olympics, Paralympics, Asian games and various federations and organisations from different sources collect, share and discuss biography of 		
award winners of various games, sports, including those with special needs like Arjuna awardees/ Dronacharya awardees, Padma award winners, state awardees etc. and their achievements as a motivational tool.	 display different ways to manage stress and aggression. 	



English

Maths

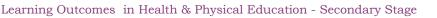
- discuss concepts and their application in different subjects which can be used in physical education and games including physical in different subject areas
- collect information about various indigenous games form family /community members. History, awards and rewards, renowned personalities of the game concerned (Football, swimming, *kho-kho*, athletics, Olympics, Asian Games etc.)
- adopt/adapt the rules and attempt to play with peers.
- discuss the indigenous local area games and their significance on health.
- share personal experiences from daily life and enlist most common stressors and discuss various reasons of stress and how those stressful situations were resolved.
- participate in recreational games and activities like laughter yoga, clapping, dumb charades, *antakshari* etc. Organise modified formal, fun games etc. and simulation exercises.
- participate in the group discussion of case studies and in role play. Uses e-learning methods and resources (like SWAYAM Portal by GOI) on related issues.
- collect information about different aspects (origin, history and its impact) of yoga with its importance to healthy life.
- prepare posters /presentation emphasizing general guidelines, dos and don'ts and benefits of yogic activities.
- engage in *asanas* and visualize them with the objects, animals associated with the *asanas*.
- use appropriate audios and videos for demonstration including CWSN. For example: shot put, discus throw, high jump, long jump, short sprints etc.
- organise a visit to the nearby playground, gymnasium, sports facility etc.
- share experiences about sports apparatus (dumbbells, batons, ropes, cones etc.) and safety measures.

participates in the games/sports by following rules.

• **identifies** sports facilities and equipment in the school and the community.

- **displays** leadership qualities with special reference to planning, contributing, and resource mobilization in games and sports meet organization and administration.
- **plans** diet for healthy living of adolescents.







- make a plan for organizing junior school sports meet and present.
- make a presentation and assign duties for committee formations.
- draw simple fixtures with proper procedure for maximum 12 teams on single league and single knock out basis.
- gather information about locally available fruits, vegetables, animal products and their value to the health.
- discuss information and prepare dietary plan as per age, gender and sports person and share with peers.
- explain the harmful effects of insecticides and pesticides on health.
- discuss safety measures in created/ simulated situations, while playing and in the playground
- collect information/videos and other material from different sources regarding first-aid
- collect information on what is to be given priority when there is an emergency like fire, earthquake, etc. help youngsters and elderly in emergencies such as injury, heart attack.
- attend and participate in expert talks and debates.
- participate in poster making, model making of play fields, markings, apparatus used in respective sports like badminton, table-tennis, chess, carrom, gymnastics etc.
- discuss the effects of misuse of drugs, smoking, drinking, addiction.
- discuss the reason of drug addiction and find groups venerable
- visit de-addiction centres and collect information regarding ways of prevention and de-addiction.
- visit nearby PHC (physical health centre), discusses and prepares a report on own observation.

- **performs** and practice Anulom / Vilom Pranayama (Alternate Nostril Breathing) and kriya and meditation.
- **applies** first aid principles and survival skills during injuries and emergency.

- **applies** safety measures in different situation.
- **explains** the role of education in health promotion.

expresses responsible behaviour regarding substance misuse.



Suggested Pedagogical Processes in an inclusive setup

Physical activity plays an important role in maintaining health, well-being and quality of life. Children may have physical leading to mobility restriction in exploring the environment and may require a number of adaptations in the physical environment and sports depending on the level of support needed and functioning. They may experience loss (partial or full) of bodily functions like walking, speech, fine motor skills, bladder control, hand movements etc. What is important is that the child should not be left out of any activities which are enjoyed by other students, including engaging the child in sports and other physical and cultural activities. There may also be children in the class with health issues requiring constant checkups and medical attention. Levelling of all areas of school with ramps also building a ramp from class to the playground would help these children to participate.

There may also be children who cannot see and hear like other children. They may require adaptations by substituting visual inputs with sound inputs or vice versa. Encouraging physical activities and sports for children with disabilities would be helped by setting up a buddy system, making contacts with others to complete specified levels of physical activity, or setting up walking groups or other groups to provide friendship and support; Finding fitness and health professional who can provide physical activity options that match their specific abilities would also be a supportive move.

A teacher shall strive to establish clear ground rules for classroom and field activities that demonstrate respect and motivation for diverse ability levels. The physical education teacher may build on encouraging a classroom climate that enables students to relate to one another in positive, respectful, and supportive ways. Also the teacher should be well equipped to learn to read students' non-verbal cues. The teacher should as far as possible avoid giving over attention. Using touch should be avoided in Physical Education instruction unless others are present and watching. Adaptations may be made in areas such as skill learning, sequence, methodology, materials and equipment, technology, markings, and setting. In physical education classroom activities a few pedagogical process are suggested below:

- Modify the task level by increasing or decreasing the complexity of movement/skill.
- Adapt the rules and scoring systems (e.g., allow one hand throw instead of throwing with both hands).





- Use smaller, softer, or lighter bats, balls.
- Provide opportunities for more practice/trials, extra time.
- Adapt evaluation criteria (Rubrics) to accommodate individual student needs.
- Increase or decrease the number of activities the student is expected to complete.
- Adapt the expectation of how the student is to respond to the instruction.
- Increase or decrease the group members such that each group has at least one special child with matching disability without compromising on the challenge that is posed to each group.
- Make efforts to learn basic sign language and correct usage of drum, whistle and commands, clapper, starting gun etc.
- Group display like pyramids, demonstrations, balancing events, then an adequate positioning of the child with special needs should be taken care of.
- Coordinate for various rules and regulations with the organizations such as PCI/IBSA.







LEARNING OUTCOMES IN ART EDUCATION SECONDARY STAGE

Introduction

Art education is one of the curricular areas at secondary stage of school education and its objective is to provide joyful experiences to the learner, to refine his/her aesthetic sensibilities, to expose him/her to the cultural ethos and diversity of the country through different art forms and other cultural components leading to an awareness and appreciation of the national heritage and culture. It also helps in developing a perspective of artistic and creative expression while exploring, experimenting and expressing through varied art forms under visual and performing categories. Art experiences gained at this stage help the learner to understand values for social and cultural harmony, leading to global peace.

Art education was always recommended as an important component of the school curriculum in all National Curriculum Frameworks (1975, 1988 and 2000). The NCF 2005 recommendations brought in the major shift giving Arts Education the status of a curricular area of school education from classes I to X on one hand and arts as an approach across the complete school curriculum on the other.

At this stage of school education students, have the choice of opting for one of the following art forms under the subject of Art Education: Visual arts, Music, Dance or Theatre. Visual Arts here refer to; drawing painting, sculpture, printing, applied art (photography, computer graphics) and crafts (State/region specific traditional art forms such as; wall painting, Rangoli, heritage crafts, masks, puppets, etc.) and Music, Dance, Theatre fall under the category of Performing Arts.

Learning of arts at this level is more focused on; knowledge of art materials, tools and techniques, developing adequate artistic skills through hands-on-practice on the given art form(s), ability to create and communicate through selected art form(s). On understanding and appreciation of the cultural diversity vis-a-vis artistic and cultural expression, and respect for pluralistic perspective and inclusion. Critical analysis of one's own work and that of others (including artists and artisans). Practice of life-skills and values learnt, in day-today life. The aim of arts education at this stage is to facilitate the individual to develop into a creative and productive citizen.

In other words, education in general and Art Education in particular is a way for the learner to grow and become sensitive to the beauty in nature, social values and the aesthetic aspects of life as a whole.

Curricular Expectations

At this stage learners are expected to develop

- artistic thinking and development of abilities to appreciate beauty in nature and man-made objects around him/her.
- knowledge and skill of handling art materials, tools and techniques related to his/her stage.
- ability to communicate freely through selected art form/s.
- respect for cultural diversity and pluralistic perspective.
- skill of working together in teams, while being sensitive and appreciative towards artistic expression of others, especially of students with special needs.
- skill of perspective, proportion, size, depth, light and shade, tactile feeling, season, time, mood etc. and it's appropriate use in visual art compositions.
- skill of understanding *naad* and its types, *shruti, swar, taal,* combination of notes, musical phrases, multiples of rhythmic *patterns, avartan,* facial expressions, makeup, importance and authenticity regarding costumes, *jewellery*, hairdo etc., use of props, script writing, dialogue delivery, improvisations, *rasas* etc.
- understanding and skill to differentiate between regional, traditional and classical art forms.
- interest to participate in inter-group, inter-school art activities, in study trips, for interaction with artists and artisans in the community, to explore traditional art forms in the community or neighborhood.
- values related to other core components in education like India's common cultural heritage, history of freedom movement, national identity, constitutional obligations, current social issues, protection of environment, lifeskills, etc.



Engiisi Bit

Class IX (Visual Art)

Suggested Pedagogical Processes	Learning Outcomes
 Suggested Pedagogical Processes The learners may be provided opportunities individually / in groups and encouraged to - observe nature and natural settings, explore outdoor sketching and painting at suitable sites/ location for practicing artistic exploration. experience difference of light with the shade, soft with the hard surface, dull and bright colours by going deeper in to the study of trees, foliages, leaves, flowers, roots, fruits, etc. (facilitated by teacher). observe and understand elements (that is; line, shape, form, texture, color, composition and perspective) in nature and in natural settings; situations like; sunny day to understand light and shade, architectural view for geometrical shapes and lines, trees and leaves for curves and contours, landscapes for line perspective etc. and combination of all these in making different compositions. work on details of each element of visual arts in classroom using exemplary work of artists to pin point each element and its value in the given art work. make different compositions with view finder in open spaces; quick compositions with pencil or charcoal using basic knowledge of line, shape, light and shade, perspective etc. take impressions of different tree barks, sticks, dry branches and leaves from trees, coins and any 3-D objects to create textures. Make still life with grouping of 3-4 objects (can be one fruit, a bottle an angular object such as; brick or book etc.) to practice line, shape, light shade and perspective. 	 Identifies- 2-D art forms(2-Dimensional art; sketching, drawing & painting, printing, graphic designing) and 3D (3-dimensional art; clay modeling, crafts, sculpture, construction work etc.) in visual arts. explains- the elements of Visual Arts (line, shape, form, texture, color, composition and perspective). appreciates beauty in nature; colours, form, light & shades, different textures and natural forms;work of artists / artisans and beauty in man-made objects. explores with different methods and material such as; clay, water color & poster colour paints, coloured pencil & crayons, etc. identifies tools, equipment and materials used in different art forms under visual arts.





- take part in hands-on-experience with variety of 2-D and 3-D materials of different kinds to understand the basic difference between the two. For example working with 3-D materials such as; clay, empty cartons/boxes of cardboard, soft wire, throw away bottles etc. while creating sculptures and 2-D materials such as; paper, colour pencil, crayons, water colours, poster colours, non-conventional materials for or painting or sculpture can provide better and deeper understanding of the 2-D and 3-D methods and material.
- view video clips and slide shows on different methods and materials in visual arts, such as; drawing painting, pencil and charcoal sketching, oilpastel and colored chalk drawing, block printing, wall painting, making of comic strips, clay modeling, pottery, sculpting on soft wire, plaster of Paris, etc. Explore techniques of 3-D constructions with mixed materials and designing new crafts in discussion with the teacher/s, experts / artists/ artisan.
- discuss the work done by different artists under the two categories and grouping of the same in 2-D or in 3-D categories. Create art work with two dimensional and three dimensional methods and material.
- discuss various social themes/issues and take part in poster compositions on any social theme of their choice and create awareness about them.
- have experience to understand that all 3-D work of art (sculpture, clay modeling, terracotta, pottery, relief work etc.) can be felt even with close eyes. Discuss that Braille also works on the same principle and that visually impaired learner can enjoy/ understand the 3 -D art works and can also express through 3-D art materials.





Englis

- discuss tools, equipments and material of any one art form. Each team can be given different art form under the visual art category to explore all possibilities (books, Internet, art teachers, artists etc.) to find out and prepare list of traditional tools and materials in the selected art form/s.
- view exemplary art work (from art exhibitions or from selected pictures) followed by classroom discussions (facilitated by the teacher). Classroom viewing of digital images of selected art work of known artists, to experience aesthetics value of the composition and fineness of the technique.
- meet and interact with artists and artisans of different fields of visual arts to know what and why on their art style, their journey to the present level of mastery and create illustrated stories in team. (Visit of artists / artisans to school periodically will benefit all students).
- write and present (Audio-Video, and/or written form) report of the visit/s event/s, exhibitions etc. in small groups of 2-3 students, make scrap book/s on different form of art with selected work of artists/ artisans in the relevant field, make group presentation, (use of mobile, camera, ICT can be promoted for such activities), share their stories on social media for gaining appreciation and spreading awareness on the arts and artists.
- visit different places of artistic and historical importance (museums, galleries, art-studios, heritage sites, monuments, Melas / fairs, exhibitions, festivals, ceremonies and celebrations, Haat and Bazar etc.) for gaining firsthand experience of places, situations, people and their cultural heritage for the visual richness and originality in their artistic expression. Narrate and make classroom presentation and share presentation

- **recognizes** contemporary, folk/ regional styles in visual art forms.
- **appreciates** different art forms; painting, sculpture, photographs, graphics, crafts etc.
- **reflects** on work of artists and artisans critically.
- **explains** beauty in man- made designs of objects.
- **Documents** visit/s to the museums/ artist studios/ galleries, interactions with the artists and artisans and their exhibitions, fairs and festivals.
- **appreciates and applies** painting skills and styles of traditional and folk painters to create new paintings.

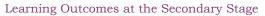


presentation on social media after discussing with teacher/s.

- discuss, find out and group the salient features of traditional, contemporary and folk paintings, list difference between the given work of traditional and contemporary art.
- do craft work in groups of 4-5 students while applying traditional style and folk style of the local craft form, promote use of the local crafts by understanding its ecological value and it's connect with safe environment
- use ICT in planning and production of art work; find avenues to promote their art work through print/social media platforms, such as art-blogs, etc.
- express and showcase on different platforms such as: Kala Utsav of Ministry of Human Resource Development, Painting competitions organised by the Ministry of Power, by Petroleum Conservation and Research Association and many other departments and Ministries, Competitions organised by known organisations such as; Shankar's International Children's Competition and others to encourage young minds (facilitated by teacher) go deeper in to the subject and experience it's importance for creating social awareness.
- give observations on their own work of art and on those done by their peers as an exercise of self and peer evaluation of art activities.
- paint and sculpt freely using different mediums and to maintain a folder / portfolio of their actual work.
- put up an art display / exhibition (if not more than once a year) at school level with a specific theme, where students are given responsibility to arrange display, installations, organise resources in discussion with teachers,

- **uses** creative skills while planning an art activity, identifying resources and composing art expression.
- creates art work and communicates emotions skillfully and artistically through selected medium of art.
- **applies** artistic and aesthetic sensibility in day-to-day life.





Engiis

prepare catalogs, make posters to advertise the event of display, invitation card for the parents/community and officials, curate the show and make a report of (print and video) the event while recording expression of students, staff and community on the event.

- take part in art events, exhibitions and competition to share their expression and viewpoint with others, explore multiple perspectives on the same subject/theme, understand work of other students and enhance general sense of appreciation.
- display on classroom boards and on school display boards by rotation, plan beautification of the school campus, paint school wall/s with different themes, make placards, posters and banners for school campaigns/awareness campaigns etc.
- practice and showcase artistic skills in daily activities in classroom organization, change in seating arrangement, cleanliness, store materials, maintain artifacts, keep the surrounding clean and beautiful.
- clean and maintain tools, equipment, materials after using them, learn handling and preserving art products created as a routine classwork in teams.
- organise display of art work in classroom/s, on school boards to demonstrate the skill of presentation of art work.
- select and collect locally available materials for their projects/activities in team and give presentation on the quality of materials gathered by them.
- practice desired values with interest and willingness during classroom activities regularly, appreciate values practiced by peers and multiple viewpoints, team spirit as team leader and followers, respect for sharing materials and tools.

- **displays** concern for safe use and maintenance of tools and equipments.
- **maintains** art material, art work and artifacts with sensitivity.

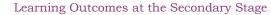
demonstrates different values such as; cooperation, team work, caring and sharing, discipline, compassion for nature and animals, respect for others, appreciation for cultural diversity and cultural heritage.





- paint nature and its different forms (seasons, time, colors etc) and life on earth. Awareness campaigns through art activities, through poster, slogan, and through picture caption etc. for observing safe environmental practices and conservation of natural resources on daily basis.
- make art work of animals and birds as a project to create awareness about their importance for the ecological harmony, celebrate beauty of birds and animals by making posters, cards masks, painting on T-shirts, badges etc. with interesting information related to them.
- share stories from the life of great artists and their respect for work ethics and human values in practicing high level art, their love for nature and liking for being near nature etc.
- applaud positive behavior of peers and others as regular practice.
- get acquainted with diversity of Indian culture it's beauty with clear artistic examples of art elements used in them, classroom discussion on different heritage arts and crafts through slideshow or on actual work for explaining their relation with Indian Echo-system.







Suggested Pedagogical Processes	Learning Outcomes
The learners may be provided opportunities individually / in groups and encouraged to –	The learner – Is sensitive towards a variety of sounds individuals hear from the immediate
 listen to the sounds in nature and make sense of musical and non – musical sounds. mime the sounds existing in our natural surroundings and connect them to musical sounds. 	 surroundings; distinguishes- the varied types of sounds, both musical and non- musical reproduces the sound through vocal music or by playing musical Instruments identifies voices of musicians identifies sounds of musical
 mime the different types of sounds that people express. take lessons pertaining to speech and voice modulation and their co-relation to music listen to different kinds of voices of musicians, sounds of various musical instruments, foot movements while wearing <i>ghungroo</i>, manual <i>tanpura</i> and electronic <i>tanpura</i>, electronic instruments like keyboard, etc. listen to the music played through different types of instruments like <i>Tabla</i>, 	Instruments.
 Dholak, Bansuri, Manjeera, Sarod, etc. take pictures of sculptures, paintings, etc. make videos of dancers, singers, musicians playing musical instruments, theatre artists, theatrical presentations, etc. (all forms of art) and utilize these for classroom discussion. discuss the inter-relation of Music with other art forms. discuss regarding the costumes of 	 classifies art forms under thecategory of visual and performing (Music, Dance and Theatre) arts appraises the inter relation of all art forms (Performing arts, Visual Arts) appreciates the contributions of different artists and artisans in the society (which is an inclusive concept).
 artists and their connection to the states, social system, etc. express seven notes of music (<i>saptswar</i>) by listening, imitating and learning the sequence and concept of vibrations in <i>shruti</i> or <i>swar</i> develop the concepts from <i>naad-swar – saptak – shuddha</i> and <i>komal / vikritswaras-saptaswara</i> and <i>varisha</i> 	• performs - basics even notes of Music (Shuddha, Komal, Tivra) Creates several permutations and combinations by combining notes along with varied rhythmic structures, sings in different scales, sings classical compositions and classical music based compositions.

103

Class IX Performing Art (Music)

English

हिन्दी

- sharpen listening skills- Musical sound produced has a particular pitch and frequency which is the concept of *Naad* and *Shruti*.
- listen to the two basics of Indian Classical Music from this stage, (live demonstrations and use of recorded music can be used for introduction of such concepts)
- *singalankaras* (permutation and combination of seven notes) *shuddhaswaras* and ragas
- imitate the notes of ragas viz. Bhupali, Yaman, Bilaval, Khamaj, Brindavanisarang,etc.
- understanding the varied scales to be selected on different musical instruments for singing different forms of music
- listen various types of recorded musical presentations, discuss and critically analyze them
- to play *talas* and *layakarisby* using fingers and palm for producing the correct *sounds* of instruments like *tabla, dholak, khol, Mridangam,* etc.
- listen to repertory of classical, contemporary and folk music of different states.
- a variety of rhythmic patterns through live/recorded presentations
- watch live music programmes performances in festivals, fairs, auditorium etc.
- discuss about the contribution of artists and artisans of different art forms
- listen and learn compositions like k*hyal, geetam ,kritis, varnam, gat, bhajan, folk* songs of different states, etc.
- listening to *taals* and understand the different rhythmic patterns played by different artists on *Tabla, Dholak, Mridangam,* etc

explains- basic technical terms and concepts of Classical Music listen, discuss and artistically analyze various types of recorded musical presentations.

- **identifies-** contemporary, traditional, folk, regional and classical styles in Music.
- **appreciates** types of music, musicians art & artists.
- **performs** traditional music effectively
- **communicates** skillfully and effectively, content, theme, emotions etc. through different types sound modulation through voices or musical instruments.
- **distinguishes** and demonstrates patterns used to express units of different talas, rhythmic patterns and compositions



- recite/padhant of prescribed taals with taali and khali (tritaal, dadra / Aditaal, Roopak).
- play laykari of *taals* or rhythmic patterns with *thah*, *dugun*, *tigun*, *chaugun*.
- understand four types of musical instruments (tat, *avanaddha*, *sushirandghan*) through pictures, videos and actual musical instruments
- play and learn atleast one musical instrument.
- develop interesting compositions by the use of *swar* and *tala*, and express or present, with the help of any prop like a stick, turban, colourful ribbons etc.
- perform Music with movement and expressions to make the content more dynamic or interesting e.g. a *telugu* poem from a text book can be picked, and put to tune of a familiar traditional music of Andhra Pradesh. Use of props which are typical to the state. This dynamic pedagogy can open doors to so many subject areas like S.SC, Language and overall Culture.
- record own performance/ friends' music performance and evaluate or analyse the performance. This will promote peer learning , self learning.
- recite various poems from textbooks and musically perform them with facial and body expressions in classroom.
- practice any art form in classroom, school premises and various placeetc.
- record, showcase and share with peers in the form of audio-video, picture, e-Content materials.
- visit library to read stories related to history and evolution of Indian Music and contributions made by different musicologists.
- refer to History and Evolutionary process of raga and *tala*, fusion of *raga*

- **distinguishes** categories of musical instruments
- **applies** technique and creates patterns in playing at least one instrument.
- **composes** rhythmic patterns, creates hand and foot movements, facial expressions, express through varied pitches and tones, props, costumes.
- **demonstrates creative skills** while planning, composing, using available resources and in selection of themes.
- **perform** songs in tune and proper rhythm with facial expression, hand and foot movement, use props and costumes.
- **reflects** and compares musical expressions of oneself with that of others.
- **applies** artistic and aesthetic sense in day-to-day life.
- **appreciates** the contribution of musicians India's cultural heritage with diverseby understand various art form artist and artesian of different state/UTs.



fusion of other cultures like Persian influence etc through stories

- visit/s the museums to study objects and co-relate them to art & culture
- interact with the artists and artisans during their live performances in fairs and festivals.
- discuss life sketches of Musicians understand their learning processes and hardships encountered.
- interact with local artists e.g. those who are performing at a festival, fair, temple, mosque, church and let the learners listen, interact and analyse, along with simultaneously documenting them.
- document interaction with artists/ artisanswhomakemusical instruments, sing etc as e-content material
- visit a historical monuments or museums to observe the artifacts, realize the role of music or any other art form and the role of musicians and artists of yesteryears. A power point presentation or audio/video recordings can be made to document findings.
- take care of the Musical instruments like *Harmonium*, *Tanpura*, *Tabla* or *Dholak* etc.
- care for the differently-abled. Hold their hands and bring them to the activity class. Also by turns everyone should accompany these children
- perform in assemblies and functions to enable 100% participation
- upkeep of take care of musical instruments, props etc. for all objects

expresses through multimedia resources like PPTs, editing through moviemaker in groups to share with peers.

- **shows sensitivity towards** safe and proper use of materials, musical instruments, tools and equipment.
- **applies** different values such as cooperation, team work, sharing, empathy, discipline.
- demonstrates self-confidence.





Suggested Pedagogical Processes	Learning Outcomes
The learners may be provided opportunities individually /in groups and encouraged to –	The learner –
• observe dance in Nature: trees swaying to the breeze, birds hopping around, flapping their wings and taking flight, ripples in a pond, butterflies flitting across a garden, waves in a river, ocean waves, clouds sailing across the sky, dark, thunderous clouds; sense the movement and rhythm manifest in each of these examples.	• identifies rhythm, movement and mood (gentle, brisk, harsh)
• make note of objects (day-to-day) which moves in rhythm	• performs and imitates the rhythmic movements observed.
 express each of the natural phenomena observed through movement of the body such as walk like deer, elephant, move like fish, move like storm, etc. and how our body can create all artistic rhythmic movements. 	
 discuss dance as rhythmic movement observe cyclic phenomena, e.g. the sun rising every morning and setting again in the evening and relate it to the dance moves. discuss periodic changes in seasons and how they come and go in cycles. discuss dance as a natural non-verbal means of communication between people since times immemorial used for personal expression and social connection; discuss the role of dance in preserving cultural heritage and treasured legends; discuss dance as a medium to express their artistic skills and also as a medium of joy. 	• describes the concept of Avartan or rhythmic cycle.
• observe different kinds of dances (live performances, video- recording, T.V and discuss the difference between classical, folk and contemporary dance forms.	 distinguishes different dance forms in terms of body language, costume, makeup, language of music etc. identifies different kinds of dances.

Class IX (Dance)

107

- listen*/ (appreciate) various musical instruments accompanying the dance such as Tabla, Mridangam, Dholak, Pung, Mardala, Sarangi, Violin, Bansuri, Sitar, Sarod, Manjeera and so on.
- studty pictures of temple sculptures and paintings which display/represent dance postures during visit/tour/ excursion and create a scrap-book.
- observe videos of dancers, singers, musicians playing musical instruments, theatre artistes, all forms of art and utilize these for classroom discussion.
- discuss the inter-relation of dance with other art-forms in class with other students
- discuss the costumes of the artistes against the backdrop of the state they hail from in terms of its social and cultural context in the class
- learn one particular form of classical dance. The classical dance form could be chosen from:
 - 1. Kathak, 2. Bharatanatyam,
 - 3. Kathakali, 4. Manipuri,
 - 5. Odissi, 6. Kuchipudi,
 - 7. Mohiniattam, 8. Sattriya
- learn some forms of Tribal and Folk dances
- listen to the music accompanying the dance and identify the number of beats that emerge again and again in a specific pattern. Introduce the concept of Tala, i.e. a specific number of beats arranged in specific segments. All Indian dance and music is Tala-based. Teen Tala (16 beats), AdiTala (8 beats), Roopak (7 beats), Jhaptal (10 beats), EkTala (12 beats), Dadra (6 beats), Keharva (8 beats), and so on.

Practical

• understand the basic footwork characteristic of the chosen form in

- **identifies** sounds of musical instruments used in dance.
- **classifies** art forms under the category of visual and performing (Music Dance and Theatre arts.)
- **appraises** the inter-relation of all art forms viz. performing Arts, Visual Arts etc.
- **appreciates** the contributions of different artists and artisans in the society (inclusive concept).
- **performs** the dance form learnt with all its regional elements
- **appreciates** the dance performance of Artists and artisans critically.

defines and identifies Tala. (rhythmic patterns)

performs footwork in different layas; understands different Talas.



multiple speeds (kramlaya); recite/do padhant of prescribed Talas with Tali/ and Khali (Teen Tala, Dadra, Keharva, Aditala, Roopak.)

- learn the basic mudras, movements of the dance style under consideration.
- learn and practice the traditional repertoire (duration 25-30 min) in the chosen dance form like:
 - o Kathak an invocation (Vandana, Stuti, or Sloka), Nritta sequence involving Amad, Tora/Tukra, Tihai, Paran, Lari, Abhinaya (Bhajan/ Thumri); Tarana
 - o Bharatnatayam Alarippu, Jatiswaram, Shabdam, Tillana.
 - o Manipuri Rasa dances, Lai Haroba
 - o Kuchipudi Tarangam, Dharuvus
 - o Mohiniattam Cholkettu, Jatiswaram, Slokam, Tillana
 - o Odissi- Mangalacharan, Batu Nritya, Pallavi
 - o Sattriya- Nritta, Nritya (story telling)
 - o Kathakali- Any ancient story
- learn and practice any tribal/folk dance.
- observe live performances of classical, traditional, folk, and contemporary styles of dance.
- discuss the contribution of artistes and artisans of different art forms.
- create compositions with interesting rhythmic patterns that can be executed by the feet and adorned with movements of the arms and hands accompanied also with suitable facial expressions. Props and costumes may be crafted to enhance the dance created.
- record own performance/friends' dance performance and analyse or evaluate the performance. This will promote peer learning, self-learning.
- practise dance forms in classroom, home and any other given place.

- **identifies** and performs basic technique (movement and mudras).
- **exhibits** different movements, expressions in a dance form
- **demonstrates** a traditional repertoire in the chosen dance form.

- **performs** the dance form learnt, communicates content, theme, emotions effectively.
- **appreciates** dance as an art form, artists and artisans of different dance form.
- **composes** rhythmic patterns; and demonstrates creative skills while planning, composing and using available resources.
- **reflects** upon his/her dance expressions of peers as well as on his/her own



- record, showcase and share with peers in the form of audio-video, picture, e-content materials.
- visit library to read stories related to cultural history, evolution of Indian dance, and mythology.
- visit museums to study objects and corelate them to art and culture.
- interact with the dance artists and artisans and document their work. A power point presentation can be created and presented by the groups
- discuss the life sketches of the dancers and understand their learning of dance as well as the challenges they encountered.
- take care of the musical instruments used in accompaniment with dance.

- **applies** artistic and aesthetic sense gained from dance in day-to-day life.
- **expresses** the informations gained from interaction with artists or from different sources (print and media).
- **connects** the past and present scenario of the evolution of dance





Class IX (Theatre)

At this level the focus is to prepare the students to understand the roots of theatre which are observation, reflection, creative expression, problem solving etc. They may also acquire the basics of theatre skills, and simultaneously be sensitized about artistic and creative aspects of life in the backdrop of heritage and diversity.

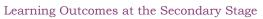
Suggested Pedagogical Processes	Learning Outcomes
The learners may be provided opportunities individually / in groups and encouraged to –	The learner –
 observe and study rituals: (It is widely believed that theatre has its roots in ritual practices—primitive or historical) recall various rituals at home and our surroundings related to various festivals like the daily routine, rituals around birthday parties, marriage, death, festivals, etc. They may recall various enactments: songs, dances, narratives (<i>kathas</i>), and performances like <i>Ramlila or</i> other stories shared by communities. gather information from people, study material etc. about the origin and significance of these rituals 	 expresses through drama the activities related to rituals, festivals or any other important celebration/occasion expresses through verbal and nonverbal communication skills the experience gathered
 organise a role play which depicts various themes related to festivities and ceremonies observenature in varied manifestations/ forms. Imitate the behaviour, movement, or sound of anything observable—trees, animals, birds, human beings etc. recall situations in life—your own, in a group, in a family, in neighborhood, in society, or while reading a storybook or newspaper. Reconstruct these to find a story and a plot. recall their childhood and observe children engaged in child drama (<i>Ghargharkhelna</i>) or the role of fantasy in our daily life, and discover drama in these. 	 recognizes nature in its varied manifestations and gets connected to it expresses verbally and non-verbally attributes of nature. narrates life situations: Drama is integrally related to situations in life, in facing conflicts, solving problems, and for playful enjoyment.
 perform a role play: This is a preparation for playing a role which will include knowing and understanding the character to be played. 	• communicate that theatre has its own language comprising of some basic categories:





o background of the role to be played:o characterization:	o verbal o non-verbal
o the character in relation to other characters:	o visual o auditory
 o the character in relation to the play: perform: o recitation of poems from the textbook o storytelling from chapters in the textbook or any other 	o sensual o emotive o creative writing
 o creating scripts to develop drama/ theatre discuss with examples different forms 	• analyses how the different parts of our
of Theatre like : o dramatic o musical o dance	 analyses how the undertained parts of our body can be used for expression. analyses how multimedia or puppetry plays a big role in presentations of thought process in drama .
o puppetry o mime o mask	ulought process in urania.
 o multimedia discuss a play with regard to: o reading a play by an established playwright 	 appreciates different types of play and playwrights analyses scenes, characters, situations
 o analyze the play by scenes and units: o decide about the form o do Play reading o attend a play performance and analyze it 	 and their connection to real life situations demonstrates the skill of voice modulation.







Class X (Visual Art)





- take part in hands-on-experience with variety of 2-D and 3-D materials of different kind and understand the basic difference between the two. For example working with 3-D materials such as; clay, soft wood, soft stone, empty cartons/ boxes of cardboard etc. while creating sculptures on the given subject/theme and 2-D materials such as; paper, pencil, crayons, water or poster colours etc., and with non-conventional low-cost regional materials of painting and sculpture.
- take part in classroom viewing of video clips, slide shows on different methods and materials in visual arts, like; drawing painting, pencil and charcoal sketching, oil-pastel and colored chalk drawing, block printing, print making, wall painting & mural making, making of comic strips, clay modeling, terracotta and pottery. Sculpture making with soft wood/plaster of paris and soft stone, construction of 3-D forms with mixed medium, designing of new utility products as crafts etc.
- discuss the 2-D and 3-D work done by different artists with clear mention of their characteristics and reasons behind grouping them in the specific category. Create figurative compositions with 2-D and 3-D methods and material.
- discuss various social themes/issues and take part in Painting composition on the social theme of their choice and create awareness about them.
- experience that all 3-D work of art can be felt and understood with close eyes, while working experimenting with sculpture, clay modeling, terracotta, pottery, relief work etc. Relate that Braille also works on the same principle and that visually impaired learner can enjoy/ understand the 3 -D work of art and can also create/express through 3-D art materials.





- make catalog/s on tools, equipments and material of any one art form in groups. Different teams can be given different tasks for better results. Explore all possibilities (books, Internet, art teachers, artists, experts etc.) to find out traditional as well as modern tools, equipments and materials for the selected art form/s.
- view exemplary art work (from art exhibitions or from selected pictures) followed by classroom discussions (facilitated by the teacher/s). Classroom viewing of selected digital images of known artists to experience their aesthetics value and use of techniques.
- meet and interact with visual artists and artisans of different art forms to know what and why of their styles, and what motivated them to continue with their practice etc. and do art stories in team.
- make and present short report (audiovideo, and/or written form) of visit/s event/s, exhibitions etc. in small teams of 2-3 students. Make scrap book/s on different art forms with mention of art work of great artists in the relevant field. Classroom sharing through presentation, (use of mobile, camera and ICT can be promoted for such activities). Share reports/art stories in print media as well as on social media platforms for wider publicity and promotion of arts and artists.
- visit different places of artistic and historical importance (museums, galleries, artstudios, heritage sites, monuments, Melas / fairs, exhibitions, festivals, ceremonies and celebrations, Haat and Bazar etc. for gaining firsthand experience of places, situations, people and of cultural heritage for visual richness and originality in their artistic expression. Make classroom narration and presentation and to share presentation/s on social media after discussing with teacher/s.

- recognizes contemporary, traditional / folk/ regional styles in visual art forms.
- **appreciates** different art forms; painting, sculpture, prints, photographs, graphics, crafts etc.
- **reflects on** work of artists and artisans critically.
- **explains** beauty in man-made designs of objects.
- **documents** visit/s to the museums/ artist studios/ galleries, interactions with the artists and artisans and their live performances/ exhibitions, fairs and festivals.
- appreciates and applies painting skills and styles of traditional and folk painters to create new paintings.



- discuss and find out the salient features of traditional, contemporary and folk paintings.
- make paintings while practicing traditional style (for example; Rajsthani miniature/Pahari miniature/ Mughal miniature) and folk styles of painting (for example; Madhubani/Gond/Warli etc.) on contemporary topics.
- use ICT in planning, production and publicity of art work; find avenues to promote their art work through print media(poster wall magazine, school bulletined and school magazine, and through social media platforms, like art-blogs, etc.
- express and showcase their artistic talent on different platforms such as: in Kala Utsav of Ministry of Human Resource Development, Painting competitions organised by the Ministry of Power, by Petroleum Conservation and Research Association and many other departments and Ministries, in competitions organised by known organizations like; Shankar's International Children's Competition and others can encourage young minds (facilitated by teachers) go deeper in to the subject.
- give observations on their own work of art and those done by their peers as a periodic exercise of self and peer evaluation of art activities.
- paint, sculpt and construct freely using different mediums and maintain a folder / portfolio of the work done.
- put up an art display or/and exhibition (at least once a year) at school level with a specific theme, where students are given responsibility to organise display, installations, organise resources (in consultation with teachers), prepare catalogs, make posters to advertise the event, invitation card for the parents/

- **uses creative skills** while planning an art activity, identifying resources and composing art expression
- **creates art work and communicates** emotions skillfully and artistically through selected medium of art.
- **applies** artistic and aesthetic sensibility in day-to-day life.



community and officials, curate the show and make a report of (print and video) the event while recording expression of students, staff and community on the show.

- take part in art events, exhibitions and competition (inter-school at different levels) to share their expression and view point with larger community, to understand multiple view points on the same subject/theme, experience work of other students and enhance their general sense of art appreciation.
- display on classroom boards and on school boards by rotation, plan beautification of the school campus, paint school wall/s with different themes, make placards, posters and banners for school campaigns/awareness campaigns etc.
- practice and showcase artistic skills in daily activities of classroom organization, change in seating arrangement, in storing materials, tools & equipments and in maintain artifacts, in keep the surrounding clean and beautiful.
- clean and maintain tools, equipments, materials used during the art activities, pick up the skill of preserving art products created by them.
- organise artistic display of art work in classroom, on display boards on regular intervals to practice the skill of presenting art work.
- make their own colors, brushes and hand-made papers, experiments with non-traditional materials for their projects/activities in team and give presentation on their innovation/s and products created in the process.
- practice desired values with interest andunderstanding during classroom activities, appreciate and cooperate peers in practicing values, display team spirit as team leaders and followers, respect for sharing tools and materials.

- **displays** concern for safe use and maintenance of tools and equipment.
- **maintains** art material, art work and artifacts with sensitivity.

demonstrates different values such as; cooperation, team work, caring and sharing, discipline, compassion for nature and animals, respect for others, appreciation for cultural diversity and cultural heritage.



- draw and paint nature with understanding of its value for life on earth and spread awareness through art. Share concern through posters, slogans, picture captions etc. Take part in planning art campaigns for observing safe environmental practices and conservation of natural resources in daily life and make presentation(s).
- do art project(s) on animals and birds to create awareness about their importance for the ecological harmony, to explore beauty of birds and animals by making posters, cards, masks and painting. make designs for t-shirts, badges etc. with interesting information on birds and animals.
- read and narrate stories from the life of great artists and their respect for art and human values.
- promote values by appreciating and acknowledging positive behavior of peers with the help of teachers for reinforcing regular practice / use of life-skills and values intentionally.
- get acquainted with diversity of Indian culture its beauty with clear artistic examples of art elements used in them, classroom discussion on heritage arts and crafts through slide-shows or through actual art work for explaining their relationship with Indian Echosystem.





Suggested Pedagogical Processes	Learning Outcomes
• -	The learner –
opportunities individually / in groups	
and encouraged to –	
• listen to the sounds in nature and outside noise and make sense of	 recognises - Varied types of sounds, Musical and non- musical
musical and non – musical sounds	 reproduces the sound through vocal
• miming of different types of sounds in	music or any Musical Instruments
which people express,	• identifies different types of voices of
• participate in the discussions on speech	musicians
and voice modulation in music	• identifies sounds of varied types of
 listen to different kinds of voices of musicians, sounds of varied musical 	Musical Instruments
instruments, electronic instruments	
like keyboard	
• listen to music played through different	
types of Musical instruments like Dhol,	
Sitar, Ravanhatta, Sarangi, Shehnai, Damruetc.	
 listen to various types of recorded music 	• classifies- different styles of singing
presentations and live shows of artists	and categories of musical instruments
from varied States.	• describes India's cultural heritage with
• take pictures of sculptures, paintings,	its diversity
etc. related to music and musicians	• develops videos of music, dance and
• record videos of dance, vocaland instrumental, music theatrical	theatrical presentation to understand and appreciate contribution of artists,
presentations and utilize in classroom	various forms of music and other arts.
• comprehend the dialect of musical	
compositions, ofdifferent communities.	
• show videos of dance forms both	• draws the inter relation among various
classical and semi classicalread books on Music and Dance to know	music and dance forms.
• read books on Music and Dance to know the Historical Development of art forms	 understands the concept of background music related to stories in text books
and their gradual evolution.	music related to stories in text books
• listen to different types of Musical	• classifies varied types of musical
instruments and identify their categories	instruments
viz., Tat Vadya (string instruments),	
Ghana Vadya and Avanaddha Vadya (Percussive instruments), SushirVadya	
(Blowing instruments), etc.	
• sing raga Bhairav, Bhairavi, Khamaj,	• performs varied patterns of notes in different
Bihag, etc.	Ragas and rhythmic structures in different Talas.

Class X Performing Art (Music)

English fti-cti



- select scales for singing varied forms in music
- listen to various types of recorded music presentations
- to play varied *talas* and their *layakaris* by using fingers and palm for producing the correct sound on *tabla, dholak, khol, Mridangam,* or any percussive instrument.
- sing and play different genres of classical music like *Dhrupad*, *Khyal*, *Kriti*, *Varnam*, *Tarana* or *Tillana*, *Padam* and *Gat*,
- listen to musical recordings in repositories like NROER, Swayam portal, etc.
- sing ragas with rhythmic accompaniment (two *drutkhayals*) along with basic elaboration or one chaukakalaand two *madhyamakalakritis* in the prescribed *ragas Bhairav, Bihag, Durga*, etc in Hindustani music and the Ragas *Mayamalavagoula* and *Bihag* in Carnatic music.
- learn varied talas and their layakaris.
- listen and learn compositions like *khyal*, *geetam*, *kritis*, *varnam*, *gat*, *bhajan*, folk songs of different states, etc.
- differentiate types of rhythmic patterns to understand the importance of time cycle in music to demonstrate *talas* like *Jhaptal* and *Tilwada* in Hindustani music or *Aditala, Khanda*, *TriputaTalam* in *Karnatak* music listening
- listen to audio-visual recordings of the rhythmic sounds of the West, *Carnatic Tala Vadya Kacheri*, sounds of the *Tabla Tarang*, *Kashtha Tarang*, rhythmic sounds of tribal music, rhythmic accompaniment and solo performances on percussion instruments
- listen and play *laykari* of *taals* with *thah*, *dugun*, *tigun*, *chaugun*. (LEC-DEM by the teachers or students along with recitation)
- listen to recordings of complex bols rendered by Tabla/Mridangam/ Pakhawaj players and also recitation of some of these bols

- **classifies** a few Ragas by listening to the artists.
- **performs** percussive instruments by playing varied rhythmic patterns.
- **differentiates**-contemporary, traditional, folk, regional and classical styles of music by understanding the different characteristics that distinguishes each other
- **performs** traditional styles of music and dance
- **performs** Alankars, sings classical compositions and classical music based compositions in varied rhythmic structures and scales
- **performs** talas on varied percussive instruments
- **performs** traditional music
- **demonstrates** Talas in varied patterns
- **differentiates** different types of rhythmic patterns to understand the importance of time cycle in music
- **differentiates** different sounds and rhythmic patterns of Western, Karnatic and tribal music.
- **appreciates** the complex bols rendered by musicians in percussive instruments



Engiisi Bit

- record or play different kinds of drums in western music also and try to know the rhythmic patterns in western and Indian styles.
- create small compositions based on the ragas by the end of the year
- give tune to poems and also rhyming lines which can be put to tune
- tune the poems in textbooks and also present musical drama based on the stories in textbooks.
- create sound by using the waste like plastic bottles, dry leaves, hollow bamboo twigs, etc. Also can be motivated to use waste materials.
- plays the game, spinning a yarn musically(sing musical lines to carry the story forward) e.g. if the theme is deforestation lines can be made by the players and then presented in a formal way.
- see videos of theatre , dance , visual arts to understand the inter-relation.
 E.g. a phad painting from the state of Rajasthan is connected to the Bhopas who sing the story. Such videos can be shown. The learners areasked to writecreate/stories and painting along with Musical pieces as the traditional phad painters and bhopas.
- take care of musical instruments like Harmonium, Tanpura, Tabla or Dholak which require proper care and storage space. Almirahs, Wooden boxes or stands for Tanpura and other instruments should be made. These have to be maintained by the children. The boxes should be kept neatly, dust should be wiped with cloth everyday and after practice every day the Musical Instruments have to be kept back in their respective place.

- **identifies** poems in the textbook and create musical dramas
- creates Music for poetry and background music for stories etc.
- **experiments** with non-traditional methods and materials for producing rhythmic patterns, pitches and tones, props, costumes, movements, expressions, etc.
- **communicates** his/her emotions artistically with originality
- **uses creative skills** while designing activities using available resources.
- **identifies** musical themes like deforestation and create music to carry the story forward.
- **understands** the inter- relation of Music to dance, theatre, visual arts
- **communicates** his/her emotions artistically with originality through selected art form/s.

- **makes safe** use of materials, musical instruments, tools & other equipment.
- **reflects on** artistic expressions (of self and of his/her pears) using critical thinking skills.
- **appreciates** performances and analyses performance of peers





- learn ragas Bihag and Bhairavithrougharoha, avroha and pakad. A small composition in the raga has to be learnt. Let the children sit in a groups of five and write a sargamgeet in Ektaal. Each group will sing their line of sargamgeet after some rehearsal.
- reflect on the lines created by the learners one by one.Four lines can be selected from all the creation and then the whole class may practice it.
- apply any art form in classroom, school premises, own house, social gatherings, public functions, etc. The ideas generated by different children should discussedpracticallyand be Platforms like school performed. assembly, household celebration of festivals or any important day should be recorded through. Pictures or videos to be showcased.
- give opportunity to the differently abled for participation in musical activities and also present their musical talent in the class, public places, assembly individually.
- visit tothe museums/ galleries,
- interact with the artists and artisans andwatch their live performances/ in fairs and festivals or any other programme
- interact with the artists to know about evolution of Music , ragas etc.

- analyses, reflects and practices
- **applies** artistic and aesthetic sensibility in day-to-day life.

- **practices-** different values such as; cooperation, team work, sharing, empathy, discipline, compassion, respect for diversity, in practicing arts and in day-to-day school activities.
- interprets and explains the art forms
 makes presentations through multimedia resources like PPTs, editing through moviemaker in groups to share the experience about artists and art forms, paving the way for systematic learning, preserving information, enhancing self confidence of the learner and comprehending objectivity in life





Class X (Dance)

Suggested Pedagogical Processes	Learning Outcomes
The learners may be provided opportunities individually / in groups and encouraged to –	The learner –
 engages in warm up activities before introducing elements of dance. (create connection between body, mind and spirit) discuss and revise the classical dance form learnt in class IX; practise the basic footwork, other body movements, expressions, sahitya, costumes, rhythmic patterns, music etc. practise the basic footwork used in the classical dance-form learnt in class IX. engages in activities of recitation of <i>dopadhant</i> of prescribed <i>Talas</i> with <i>Tali</i> and <i>Khali</i> (<i>Teen Tala, Jhaptala, Aditala, Roopak</i>). practice the basic <i>mudras</i>, movements of the dance style under consideration and also learn some new movements. develop a traditional repertoire of (duration 25-30 min) in the classical dance form being learnt Kathak – one more Vandana, Stuti or Sloka, Teen TalaNritta sequence involving Tora/Tukra, Tihai, Paramelu, Kavit, Gat Nikas, GatBhava, Paran & Lari other than what was learnt in class IX. Jhaptala – Tatkar, Thaat, Utthan, Amad, Tora/Tukra, Tihai, Paran and Lari. Abhinaya – one more composition (Bhajan/Thumri). Revision of the repertoire studied in class IX including Tarana. Bharatanatyam – Revision of Alarippu, Jatiswaram, Shabdam and Tillana learnt in class IX; Keertanam and Padam can now be learnt. Manipuri – Rasa dance, Lari Haroba, Khamba Thoibi. 	 as an instrument of dance. demonstrates basic elements of classical dance forms learnt in class IX. recites the varied rhythmic patterns. performs all the elements of dance style learnt in class recites the varied rhythmic patterns along with hand gestures. appreciates dance as an art form, artists and artisans of different dance form.



123

- Manipuri Rasa dance, Lari Haroba, Khamba Thoibi.
- Kuchipudi Tarangam, Dharuvus, Shabdam.
- Mohiniattam *Cholkettu, Jatiswaram, Tillana, Slokam* learnt in class IX to be revised; *Padam* and *Saptam* can now be learnt.
- Odissi Revision of Mangalacharan, Batu, Nritya, Pallavi learnt in class IX; Moksha Abhinaya; Moksha Abhinaya can now be learnt.
- Sattriya Nritta, Nritya (Story telling), Natya (team or solo).
- Kathakali playfully dramatise a different story from the one danced in class IX
- learn a tribal/traditional/folk dance other than the one learnt in class IX
- watch live performances of classical, folk, traditional and contemporary styles of dance.
- discuss the contribution of artistes and artisans of different art forms.
- develop a composition creating interesting rhythmic patterns that can be executed by the feet and adorned with movements of the arms and hands accompanied also with suitable facial expressions. Props and costumes may be crafted to enhance the dance created.
- record own performance/friends' dance
 performance and analyse or evaluate the performance. This will promote peer learning, self-learning.
- practise any art form in classroom, school premises, home, or other places. Record, showcase and share with peers in the form of audio-video, picture, e-content materials.
- visit library to read stories related to cultural history, evolution of Indian dance, and mythology.

- **presents** of a formal dance (duration 25-30 minutes.)
- **performs** the dance learnt effectively communicating content, theme, emotions.
- **identifies** classical, folk, traditional and contemporary styles of dance.
- **appreciates** types of dance, art, and artists.
- **composes** rhythmic patterns;
- **demonstrates** creative skills while planning, composing and using available resources.



- visit museums to study objects and co-relate them to art and culture.
- interact with the artists and artisans

 and document their work. A power
 point presentation or e-content material
 can be created from the documentation
 created.
- discuss the life sketches of the Dancers and understand their learning processes as well as the challenges they faced.
- **reflects** upon and studies own dance expressions as well as others.
- **applies** artistic and aesthetic sense in day-to-day life.
- **expresses** the informations gained from interaction with artists or from different sources (print and media)
- **connects** the past and present scenario of the evolution of dance
- **takes** efforts in the maintenance of the musical instruments used in the accompaniment of dance.





Class X (Theatre)

At this level the focus is on technical aspects of mounting a play; starting from scripting to staging, involing different Indian theatre traditions—Indian





• perform:

- o recitation of poems from the textbook
- o storytelling from chapters in the textbook or any other
- o characters from the books of history, language textbooks etc
- create scripts to develop a scene of drama/theatre
- enact the scenes spontaneously with few interventions by the teacher in the beginning but gradually guiding the learner to improve expressions through elements of drama like facial expressions, dialogue delivery, movement, tonal quality, accent, carrying of costumes or props i.e the body language etc.
- use music, movement, visual arts, puppetry, mime, mask, multimedia to create a play. This should be implemented with the help of teachers in others art related areas

• analyze a play:

- o read a play by an established playwright:
- o analyze the play by scenes and units:
- o understand the forms of theatre both folk and proper stage presentations:
- o do Play reading:
- o attend a play performance and analyze it:
- view recordings of different plays which can be procured from the archives of cultural organizations in different

creates and expresses spontaneously

- **reflect** and communication that theatre has its own language of communication comprising of some basic categories: o_verbal:
 - o verbal:

•

- o non-verbal:
- o visual:
- o auditory:
- o emotive:
- o imagination and fantasizing
- **analyses** how the different parts of our body can be used for expression.
- **explains** how mime or puppetry requires keen observation of our surroundings and the people in our society
- **reflects/observes and communicates** how different events/situations in life make a person's identity
- **analyses** how multimedia or puppetry plays a big role in presentations of thought process in drama .
- **appreciates** different types of play and playwrights
- **analyses scenes,** characters, situations and their connection to real life situations
- **understands** the skill of voice modulation.
- **appreciates** veteran theatre artists who have contributed to the evolution of theatre
- **expressess** how every many states/ regions of India have varied types of theatre which are practiced and liked by huge audiences





SUGGESTED PEDAGOGICAL PROCESSES IN AN INCLUSIVE SETUP (VISUAL ARTS)

It has been seen that children with hearing impairment do exceptionally well in visual arts. Their pick-up in activities like cut and paste, pictorial displays, making diaspora, constructions, clay-models, paintings, graphics, wallpaintings, photography or in any other visual art. Visual art experiences are being used and promoted as therapy and also as aid to facilitate learning of children with cognitive impairment globally. It is only at the time of giving instructions, sharing information and while assessing their abilities and skills that we need to observe few measures which can facilitate and benefit children in inclusive setup.

- Use detailed verbal descriptions of visuals; scenery; situation; objects; colors etc. and link with their previous knowledge.
- Use tactile learning by facilitating 'touch and learn' in case of different objects, shapes, surface, textures etc. Provide it with contrast for better perception.
- Use 3-D materials such as, clay, relief work on soft wood, plaster of paris blocks etc., block painting, sand work, 3-D construction, paper craft etc.
- Use examples from everyday life for explaining theme/s of art work/expression.
- Use audio means to explain new concepts; for example, pollution, discrimination, deforestation, sports, festivals etc.
- Organise group work involving 3-D installation, display and exhibition like activities.
- Organise excursions, trips and visits for the students to historical monuments, Mela (fairs), play grounds shopping centers for better connection with the given subject. More opportunities to involve students in exploring environment using other senses like, sound, smell and touch.
- Provide written instructions and informations on experience to be organised, of relevant key concepts, methods and technique to be followed.
- Highlight/underline the key points and words and use visuals/graphics organizers, flow charts, posters etc.
- Organize inclusive teams for projects/assignments. This can benefit all children as they put special efforts to explain their view points to others while using more than one ways.
- Encourage classroom presentation (occasional if not all) by all teams in mime / with the help of gestures. Students



Engiist

can pick-up and practice sign language. This, apart from their social skills can help them sharpen their cognitive skills too.

- Use films/documentation and videos.
- Use their previous knowledge to draw links with what is being learnt.
- Give written instructions and/or information and ensure their comprehension of the same using indirect and non-judgmental skills.
- Make use of multi-sensory inputs and methods which involves; listening the sounds, seeing the visual, smelling and touching the surface/texture of the object/subject wherever possible.
- Ask simple but relevant questions in between the process to check how much the child has learnt. This also helps in reinforcing the steps and in better assimilation.
- Use different ways, like dramatization, creative movement, field trips, real life examples, etc. to explain the concepts.
- While evaluating them on any artistic skill, make sure that there is no comparison.
- Before peer evaluation or teacher evaluation they (such learners if not all) should be given opportunity to explain their product / creation and narrate about their experience.
- Genuine empathy and compassion towards them helps the most in facilitating their artistic talent.

SUGGESTED PEDAGOGICAL PROCESSES IN AN INCLUSIVE SETUP (MUSIC)

- Make use of different senses for teaching Music. Explain the concepts like Naad, Shruti, Swar, Taal by singing and recording for them .
- The use of fingers and palm to understand counting of Talas corresponding to Matras
- The concept of counting through fingers to understand swaras and compositions set to different rhythmic patterns
- Giving repeated practices to learn compositions and ragas
- Make use of ICT as it has the benefit of multisensory approach and assistive tools, such as calculators, computers, visual aids or talking devices, to assist individuals
- Use of technology to help them keep records
- Playing of recorded Music.
- Motivate class to support and participate with the child
- Follow a well-defined teaching sequence with a pace based on the student's needs. Teacher can find out what





the student already knows and build his/her teaching accordingly. For example, the teaching process will involve a strategy like scaffolding (giving support during the learning process) as students build deep understanding.

SUGGESTED PEDAGOGICAL PROCESSES IN AN INCLUSIVE SETUP CLASS IX (DANCE)

Dance plays an important role in maintaining health and wellbeing of the children due to their mobility restriction or special needs the classroom environment need to be supportive. There also may be children who cannot see and hear like other children. They may require adaptations by substituting visual inputs and sounds inputs or vice versa. Encouraging dance for children with disabilities would helped them interacting with other children making contacts, providing supports.

A teacher shell strives to establish clear ground rules in the classroom for children with special needs. Some activities and few pedagogical processes for children with special need are suggested below:

- Touch may be used to help them learn a movement or rhythmic pattern done by the feet. Such children will need support in space negotiation. Verbal instruction can be given to ensure safety.
- Such children can be made to pick up a rhythm by making them look at the finger strokes of the percussionist or the drum -player.
- Use films/documentation and videos.]
- Written instructions and information on relevant key concepts, methods and technique to be followed should be provided.
- Encourage classroom presentation (occasional if not all) by all teams in mime/with the help of gestures. Students can pick-up and practise sign language. This apart from their social skills can help them sharpen their cognitive skills too.
- Make use of multi sensory inputs and methods which involves listening to the music, playing the rhythm through claps, using touch to guide them into a movement or a footwork pattern.
- Use a story to create a dance that involves rhythm, simple movement and dramatization.
- While evaluating them on their artistic skill, there should be no comparison.





- Before peer evaluation or teacher evaluation such learners should be given an opportunity to explain their product/ creation and narrate about their experience.
- Genuine empathy and compassion towards them helps the most in facilitating their artistic talent.
- Such children can be made to participate in dance in many ways. Children using crutches can move across the dance space doing dance movement with the free arm and relate a whole story using gestures and facial expressions; children on wheelchairs can dance a whole story through hand-gestures and facial expressions. They can also use their skill of rotating the wheelchair to become part of the dance.
- Participation in dance activity promotes self- expression, self-worth, confidence, personality development, sharpens the senses, improves motor skills, neuro-muscular co-ordination, mental and emotional well-being.



