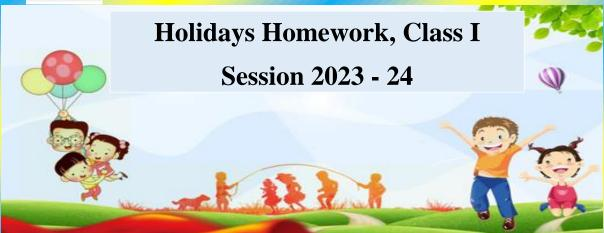


N.K. Bagrodia Public School Ahinsa Marg, Sector – 9, Rohini



Keep your child's brain active over break without them knowing they're doing "homework."

Summer vacation is every child's favourite time of the year as they can do all the things they enjoy during these days.

Children get a chance to learn new hobbies and spend more time with their friends.

Embracing the cheerful news of summer break, to keep the students busy and channelise their energy in proper direction, assignments of all subjects have been designed for students. Facilitate your ward to attempt the assignments creatively and independently as it will help them to elevate their skills and spend their vacation ingeniously. Let your children explore the world through their favourite books/stories/novels and share them with their siblings /parents /grandparents. Students must visit various places and explore the exquisite world around them.

Enjoy your vacation !!!

ENGLISH

- 1. Practice a page of English cursive writing daily in a separate English notebook.
- 2. Learn poem with actions on any one of the topics given below.

a) Cleanliness

b) Nature

c) Water

d) Friends

e) Mother

f) Save Earth

- 3. Learn two new words daily and frame sentences using the same in the notebook.
- 4. Write down the spelling of your name on an A4 size sheet. Name and draw one noun each using the letters.

A- Apple



N- Net



U- Umbrella T

5. Read some interesting English stories. You can refer to the link shared below.

https://essaylearning.in/small-story-in-english-with-moral/

6. Do the worksheets given below.





Reading Comprehension

Read and answer the questions

Sad Tim

Tim is sad. Tim wants to go to zoo. He wants to see a lion.





Colour me!

- Why Tim is sad?.
- A)He wants to go to park.
- B) He wants to go to zoo.
- C) He wants to go to school.
- Tim wants to see a ______
- Do you like to go to zoo?
- · What do you see in the zoo?

Reading Comprehension

Read the short passage and answer the questions

A vet helps dogs and cats.

A vet works in a clinic.

A vet is a doctor who takes care of animals.



Put $(\sqrt{})$ or (\times) :

- 1- A vet helps dogs and cats. ()
- 2- A vet works in a school. ()

Complete:

- 1- A vet is a
- 2- He takes care of

My House

My family lives in a house.

Our house is very nice.

It has two bedrooms.

We cook and eat in the



kitchen. We watch TV in the living room. My favorite room is my bedroom. I like to read books and do my homework in my bedroom.

- My family lives in ______.
- 2. Our house has two _____.
- We cook and eat in the ...
- 4. We watch TV in the .
- 5. My favorite room is _____.



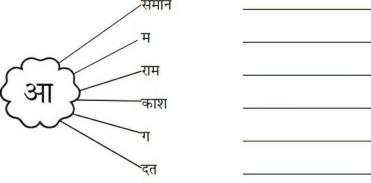
6. Revise the syllabus done so far.



HINDI

- १. ए 4 आकार के पृष्ठ पर एक कहानी का सुंदर चित्र बनाइए ।
- <mark>२.एक पतली कॉपी मे एक पृष्ठ सुलेख प्रतिदिन कीजिए।</mark>
- ३. कक्षा में कराए गए कार्यों का लिखित अभ्यास कीजिए।
- ४. अपने क्रमांक के अनुसार दिए गए कार्यों का एक ए 3 आकार के पृष्ठ पर उदाहरण सहित एक सुंदर चार्ट बनाइए ।
 - रोल नंबर १-११ स्वर
 - रोल नंबर १२-२३- व्यंजन
 - रोल नंबर २४- ३५- आ मात्रा के शब्द
 - रोल नंबर ३५-४५- इ मात्रा के शब्द
- <mark>५. दिनों और महीनों के नाम याद करें।</mark>
- ६. नीचे दिए गए कार्यपत्रकों को पूरा कीजिए।

जोड़ कर शब्द पूरे करो-







चित्र को देखकर वाक्य पूरे करो। 1. अमन कर। 2. राधा चख। 3. नमन मत पटक। 4. बाज़ार जाकर ला। 5. जलाकर खाना बना। जलाकर खाना बना। 7. राम जा।

8. पलक

— लाई।





MATHS

1. Given below are the names of fruits given to you. Count the number of letters and write them in both figures and words. Draw the table and complete it. The first one has been done for you.

NAMES OF FRUITS	NO. OF LETTERS IN EACH WORD	NUMBER NAMES
APPLE	5	five
BANANA		
STRAWBERRY		
CUSTARD APPLE		
RASPBERRIES		
MUSKMELON		
KIWI		
AVOCADOS		

- 2. Make the following according to the roll numbers.
 - a) Roll no. 1 to 11- make snakes and ladders

https://www.youtube.com/watch?v=WjdgDJ30nk4

b) Roll no. 12 to 23 – make a wall clock using waste material


https://www.youtube.com/watch?v=jyqqrAk3Vq8

c) Roll no. 24 to 33 – make a flower of table of 2

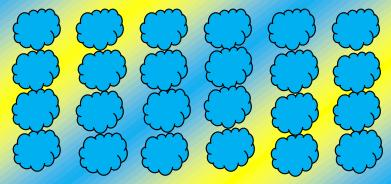
https://www.youtube.com/watch?v=sxlHZqHscvI

d) Roll no. 34 to last – make models of 3D shapes https://www.youtube.com/watch?v=ECJ6U6wNFBI

- 3. Do five sums of addition daily in a separate notebook.
- 4. Circle the correct number of objects.
 - a. Circle 13 sun.




b. Circle 16 clouds




c. Circle 8 stars




d. Circle 12 moons.



e. Circle 21 lightening streaks.



5. Do the worksheets given below.



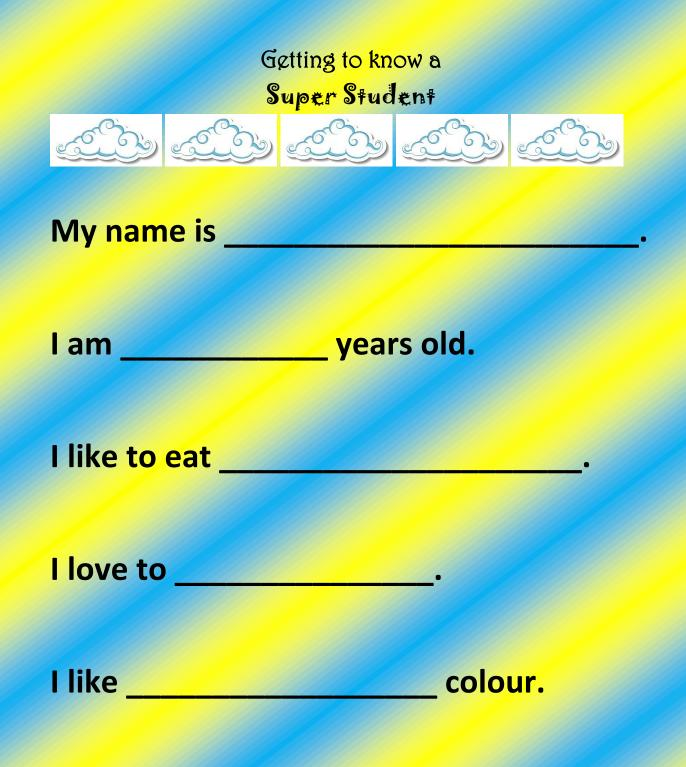


GENERAL AWARENESS

Task 1

ALL ABOUT ME

Fill in the blanks with your respective details:



Task 2

SPELL - CHECK

Re-arrange the letters, to form proper words with correct spellings.



Task 3

Grow a sapling in a reused container. Decorate the pot and take care of the plant till it grows.

COMPUTERS

Prepare a picture collage displaying Natural things or Man made things on an A4 size sheet, kindly decorate and laminate too.

